

Monthly Revenue Report January 2002

General Fund

General Fund collections of \$1,693.1 million in January fell short of the monthly estimate by \$156.3 million, or 8.5%. Year-to-date collections total \$10,533.9 million, which are \$438.4 million, or 4.0%, below the official estimate.

- Total Corporation Taxes of \$82.4 million for the month of January fell short of the monthly estimate by \$13.5 million, or 14.1%. Year-to-date collections are \$152.2 million, or 11.7%, below the official estimate.
- Total Sales and Use Tax (SUT) collections of \$727.4 million were \$6.6 million, or 0.9%, below the official estimate. As the result of 12.0% growth in Motor Vehicle SUT collections through the first seven months of the fiscal year, year-to-date total SUT collections are meeting estimate.
- Total Personal Income Tax (PIT) collections of \$764.6 million for the month of January fell short of the official estimate by \$112.4 million, or 12.8%. This shortfall is largely due to lower than anticipated quarterly payments on non-withheld income due in January. Year-to-date PIT collections are \$224.1 million, or 5.5%, below estimate.
- Realty Transfer Tax (RTT) collections of \$23.2 million were \$1.3 million, or 6.1%, above the official estimate for January. Year-to-date collections are \$1.2 million, or 0.7%, above estimate and are 4.8% above the prior year.
- Inheritance Tax collections of \$56.6 million for the month of January fell short of the official estimate by \$4.5 million, or 7.3%. Year-to-date collections are \$12.2 million, or 2.7%, above the official estimate.
- Nontax revenue collections of \$21.3 million for the month of January fell short of the official estimate by \$18.6 million, or 46.7%. Year-to-date collections of \$228.6 million are 24.1% below estimate. This shortfall is primarily the result of lower than anticipated Treasury receipts.

Motor License Fund

Motor License Fund collections of \$190.6 million in January were \$30.8 million, or 19.3%, above the official estimate. Year-to-date collections total \$1,217.6 million and are 5.8% above estimate.

• Total Liquid Fuels collections of \$124.4 million exceeded the official estimate for the month by \$29.2 million, or 30.7%. This overage is largely the result of processing delays which caused a significant amount of restricted money to remain in the Liquid Fuels account at month end. This restricted money will be cleared in February.

Direct address changes, requests for inclusion on the mailing list, and any other inquiries to the Pennsylvania Department of Revenue, Bureau of Research, 1147 Strawberry Square, Harrisburg, PA 17128–1100 (717) 787–6300 FAX (717) 787–6738. Web site: www.revenue.state.pa.us

Revenue Receipts for Selected Special Funds

(\$ thousands)

	January	January	January	YTD	YTD	YTD
Fund Name	<u>2002</u>	<u>2001</u>	<u>2000</u>	<u>2001-02</u>	<u>2000-01</u>	1999-00
Lottery ¹	86,596	66,324	67,260	571,563	510,560	548,694
Public Transportation Assistance	7,996	28,886	19,082	89,020	110,819	97,019
Game	(7,051)	7,069	4,586	42,560	47,086	46,833
Fish	826	864	874	6,983	7,274	7,408
Racing	1,119	55	1,940	7,558	8,494	8,874
Banking	2,734	2,402	2,400	9,021	9,066	8,630
Fire Insurance	0	0	0	213	177	354
Municipal Pension	25	52	28	2,575	3,234	2,539
Highway/Bridge ²	2,781	6,133	6,222	34,862	36,767	39,485

¹ Excludes field paid prizes, commissions, and expenses. ² Restricted receipts account within the Motor License Fund.

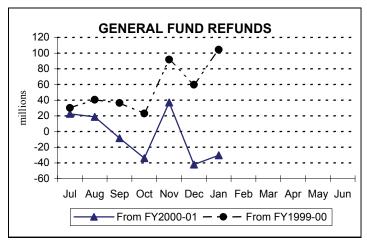
Refunds of Taxes¹

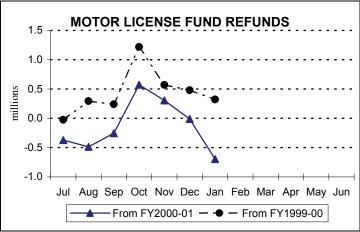
(\$ thousands)

	January <u>2002</u>	January <u>2001</u>	January <u>2000</u>	YTD 2001-02	YTD 2000-01	YTD 1999-00
General Fund:	<u>69,381</u>	<u>57,497</u>	<u>24,643</u>	502,721	532,969	<u>398,165</u>
Corporation Taxes	43,850	33,348	9,566	375,007	397,282	281,415
Sales and Use Tax	9,044	7,074	2,919	43,239	45,677	41,336
Employer Tax	355	1,870	785	5,140	6,755	3,704
Personal Income Tax	14,095	12,516	10,220	68,611	68,355	61,327
Miscellaneous	2,037	2,689	1,153	10,724	14,901	10,383
Motor License Fund:	440	1,127	599	4,533	5,229	4,210

¹ Refund numbers reflect amounts recorded by the Department of Revenue in the executive authorizations for refunds. Year-to-date 1999-00 refund amounts on the September through December 2001 Monthly Revenue Reports were calculated incorrectly. The error is corrected in this month's report and revised reports for September through December are available on the Department's web site.

Comparison of Cumulative Tax Refunds

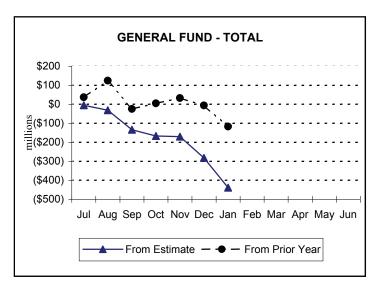


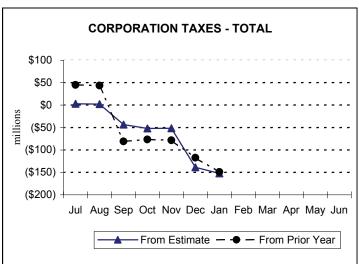


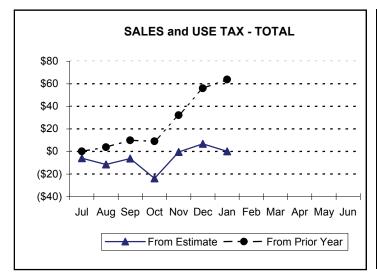
GENERAL FUND

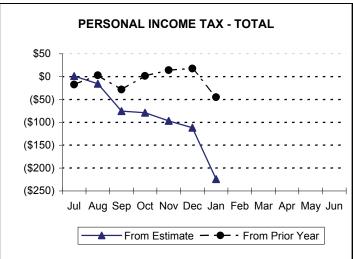
Monthly Revenue Receipts

Cumulative Differences from Official Estimate and Prior Year Collections





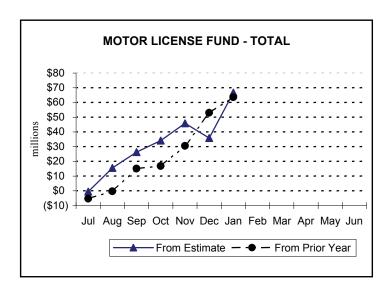


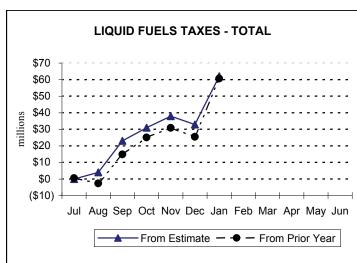


SPECIAL FUNDS

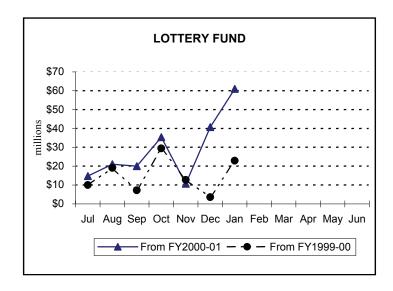
Monthly Revenue Receipts

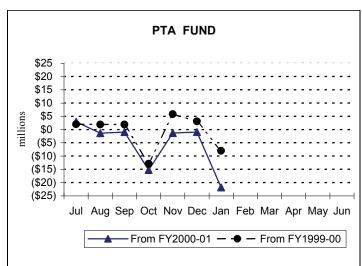
Motor License Fund Cumulative Differences from Official Estimate and Prior Year Collections





Lottery Fund and Public Transportation Assistance (PTA) Fund Comparison of Cumulative Receipts





General Fund and Motor License Fund Growth (\$ thousands)

Revenue Sources	January <u>2002</u>	January <u>2001</u>	Growth	YTD <u>2001-02</u>	YTD 2000-01	<u>Growth</u>
TOTAL - GENERAL FUND	<u>1,693,103</u>	<u>1,804,559</u>	<u>-6.2%</u>	<u>10,533,891</u>	10,650,489	<u>-1.1%</u>
TOTAL - TAX REVENUE	<u>1,671,845</u>	<u>1,761,947</u>	<u>-5.1%</u>	<u>10,305,290</u>	<u>10,410,507</u>	<u>-1.0%</u>
Accelerated Deposits Corporate Net Income Capital Stock & Franchise Selective Business Total Utility Gross Receipts Utility Property Insurance Premiums Financial Institutions Other	82,419 (63) 44,150 34,189 4,143 139 117 3,149 82 656	114,275 (177) 64,938 46,664 2,850 87 8 2,788 (479) 446	-27.9% 64.1% -32.0% -26.7% 45.4% 59.6% 13.0% 117.1% 47.0%	1,146,670 (486) 655,381 434,669 57,105 24,352 545 9,856 16,762 5,591	1,295,618 (94) 756,948 508,307 30,457 3,154 7,351 8,954 8,017 2,982	-11.5% -418.3% -13.4% -14.5% 87.5% 672.2% -92.6% 10.1% 109.1% 87.5%
TOTAL - Consumption Taxes Sales and Use Non-Motor Vehicle Motor Vehicle Cigarette Malt Beverage Liquor	744,723 727,429 635,534 91,895 99 1,656 15,539	736,539 719,573 647,371 72,202 (115) 1,809 15,271	1.1% 1.1% -1.8% 27.3% 185.8% -8.5% 1.8%	4,640,026 4,402,470 3,712,288 690,182 134,988 15,270 87,298	4,576,497 4,338,649 3,722,462 616,187 138,401 15,193 84,255	1.4% 1.5% -0.3% 12.0% -2.5% 0.5% 3.6%
TOTAL - Other Taxes Personal Income Withholding Non-Withholding Realty Transfer Inheritance Minor and Repealed	844,704 764,592 488,517 276,075 23,240 56,640 231	911,133 827,206 492,411 334,795 20,753 62,916 259	-7.3% -7.6% -0.8% -17.5% 12.0% -10.0% -10.7%	4,518,594 3,880,991 3,217,265 663,726 172,506 465,298 (201)	4,538,391 3,925,704 3,219,717 705,987 164,602 455,400 (7,315)	-0.4% -1.1% -0.1% -6.0% 4.8% 2.2% 97.3%
TOTAL - NONTAX REVENUE Liquor Store Profits Licenses, Fees & Misc. Total Licenses and Fees Miscellaneous Fines, Penalties & Interest Total FP&I On Taxes FP&I Other	21,257 0 18,585 17,150 1,436 2,672 2,506 165	42,612 0 37,881 15,203 22,678 4,731 4,323 408	-50.1% -50.9% 12.8% -93.7% -43.5% -42.0% -59.4%	228,601 0 209,501 52,690 156,811 19,100 17,447 1,653	239,982 0 222,567 51,078 171,489 17,415 15,326 2,089	-4.7% -5.9% 3.2% -8.6% 9.7% 13.8% -20.9%
TOTAL - MOTOR LICENSE FUND	<u>190,577</u>	<u>180,008</u>	<u>5.9%</u>	<u>1,217,624</u>	<u>1,154,010</u>	<u>5.5%</u>
TOTAL - Liquid Fuels Taxes Liquid Fuels Fuels Motor Carriers/IFTA Alternative Fuels Oil Company Franchise	124,380 109,915 3,743 865 141 9,716	89,256 47,069 12,510 1,888 81 27,709	39.4% 133.5% -70.1% -54.2% 74.8% -64.9%	752,507 520,636 66,894 17,240 487 147,250	691,893 438,811 73,593 15,105 501 163,883	8.8% 18.6% -9.1% 14.1% -2.7% -10.1%
Total - Licenses and Fees Special Hauling Permits Registrations Other States-IRP Operators Licenses Vehicle Registrations & Titling Miscellaneous Collections	66,964 1,571 6,185 4,707 51,704 2,797	83,930 1,673 4,344 4,094 71,868 1,952	-20.2% -6.1% 42.4% 15.0% -28.1% 43.3%	426,953 11,284 27,862 31,356 340,626 15,825	400.996 10,297 27,536 30,985 320,974 11,203	6.5% 9.6% 1.2% 1.2% 6.1% 41.2%
Total - Other Motor Receipts Gross Receipts Aeronautics Fines Vehicle Code Fines Miscellaneous - Treasury Miscellaneous - Transportation Miscellaneous - General Services Miscellaneous - Revenue Vehicle Code Fines Clearing Acct. Justice Collections	(768) 1 0 3,414 (5,162) 1,672 28 0 (721) 1	6.821 6 0 3,324 3,141 1,613 16 0 (1,279) 0	-111.3% -83.7% -2.7% -264.4% 3.6% 75.7% 43.6%	38.164 5 0 26,264 2,446 13,624 180 0 (4,360) 6	61.122 64 0 24,945 28,372 12,745 349 0 (5,332) (20)	-37.6% -93.0% 5.3% -91.4% 6.9% -48.5% 18.2% 131.7%

General Fund and Motor License Fund Comparison of Actual to Estimate - January 2002 (\$ thousands)

Percent Perc		January	January		erence	YTD	YTD		erence
TOTAL - TAX REVENUE 1.671.845 1.809.500 (137.655) -7.6% 10.305.290 10.671.100 365.810 3.4% TOTAL - Cornoration Taxes 82.419 95.900 (13.481) -14.1% 1.146.670 1.298.900 (152.230) -11.7% Accelerated Deposits (63) 0 (630) -12.1% 655.381 787.400 (132.019) -1.68% Capital Stock & Franchise 34,189 42,500 (8,311) -1.9.6% 434,669 480,400 (45,731) 9.5% Selective Business Total 4,143 3,200 943 22.5% 57.105 31.100 26,005 33.6% Utility Gross Receipts 139 100 39 39.4% 24.352 700 23,552 Utility Gross Receipts 139 100 39 39.4% 24.352 700 23,552 Utility Gross Receipts 3,149 2,000 1,149 57.5% 9.856 8,600 (8,055) 9.37% Insurance Premiums 3,149 2,000			·						
TOTAL - Corporation Taxes 82.410 95.900 (13.481) 14.1% 1.146.670 1.298.900 (152.230) -11.7%					<u></u>				· · · · · · · · · · · · · · · · · · ·
Accelerated Deposits	TOTAL - TAX REVENUE	<u>1,671,845</u>	<u>1,809,500</u>	<u>(137,655)</u>	<u>-7.6%</u>	<u>10,305,290</u>	<u>10,671,100</u>	<u>(365,810)</u>	<u>-3.4%</u>
Corporate Net Income					<u>-14.1%</u>				<u>-11.7%</u>
Capital Stock & Franchise 34,189 42,500 (8,311) -19,6% 344,669 480,400 (45,731) -9,5% Selective Business Total 4,143 3,200 943 29,5% 57,105 31,100 26,005 83,6% Utility Gross Receipts 139 100 39 39,4% 24,352 700 23,652 Utility Property 117 0 117 545 8,600 (8,055) -93,7% 117 11			•		12 10/				17 00/
Selective Business Total 4,143 3,200 943 29,5% 57,105 31,100 26,005 83,6% Utility Gross Receipts 139 100 39 39,4% 24,352 700 23,652 Utility Property 117 0 117 545 8,600 (8,055) -93,7% Insurance Premiums 3,149 2,000 1,149 57,5% 9,856 8,600 1,256 14,6% Financial Institutions 82 500 (418) 83,6% 16,762 9,200 7,562 82,2% Other 656 660 56 9,3% 5,591 4,000 1,591 39,8% TOTAL - Consumption Taxes 744,723 753,400 (8,677) -1,2% 4,640,026 4,645,100 15,001 Sales and Use 727,429 734,000 (6,571) -0,9% 4,402,470 44,02,300 170 0,0% Non-Motor Vehicle 635,534 659,300 (23,766) -3,6% 3,712,288 3,795,700 (83,412) -2,2% Motor Vehicle 91,895 74,700 17,195 23,0% 690,182 606,600 83,582 13,8% Cigarette 9,99 900 (801) -89,0% 134,988 137,100 (2,112) -1,5% Mall Beverage 1,656 1,900 (244) -12,9% 15,270 15,400 (130) -0,8% Liquor 15,539 16,600 (1,061) -6,4% 87,298 90,300 (3,002) -3,8% Personal Income 764,592 877,000 (112,408) -12,8% 3,880,991 4,105,100 (224,109) -5,5% Withholding 276,075 351,400 (75,325) -21,4% 663,726 731,300 (67,574) -9,2% Realty Transfer 23,240 21,900 1,340 6,11% 172,506 171,300 1,206 0,7% Inheritance 56,640 61,100 (4,460) -7,3% 465,298 453,100 (27,599) 24,1% Icienses, Fees & Misc, Total 18,885 38,200 (19,615) -51,3% (10,7% 15,681) 235,200 (78,389) -33,3% Fines, Penalties & Interest Total 2,672 1,700 972 57,29% 19,100 15,700 3,400 2,17% First On Taxes 1,436 23,500 (22,064) -93,9% 156,811 235,200 (78,389) -33,3% First On Taxes 1,436 23,500 (22,064) -93,9% 156,811 235,200 (78,389) -33,3% First On Taxes 1,436 23,500 (22,064) -93,9% 156,811 235,200 (78,389) -33,3% First On Taxes 1,436 23,500 (
Utility Gross Receipts		,							
Insurance Premiums									<u> </u>
Financial Institutions 82 500 (418) -83.6% 16,762 9,200 7,562 82.2% Other 656 600 56 9.3% 5,591 4,000 1,591 39.8% TOTAL - Consumption Taxes 744.723 753.400 (8.677) -1.2% 4.640.026 4.645.100 (5.074) -0.1% Sales and Use 727.429 734.000 (6.571) -0.9% 4.402.470 4.402.300 170 0.0% Non-Motor Vehicle 635,534 659,300 (23,766) -3.6% 3,712.288 3,795,700 (83,412) -2.2% Motor Vehicle 91,895 74,700 17,195 23.0% 690,182 606,600 83,582 13.8% Cigarette 99 900 (801) -89,0% 134,988 137,100 (2,112) -1.5% Malt Beverage 1,656 1,900 (244) -12.9% 15,270 15,400 (130) -0.8% Liquor 15,539 16,600 (1,061) -6.4% 87,298 90,300 (3,002) -3.3% TOTAL - Other Taxes 844,704 960,200 (115,496) -12.0% 4.518,594 4.727,100 (208,506) -4.4% Non-Withholding 488,517 525,600 (37,083) -7.1% 3,217,265 3,373,800 (156,535) -4.6% Non-Withholding 488,517 525,600 (37,083) -7.1% 3,217,265 3,373,800 (156,535) -4.6% Realty Transfer 23,240 21,900 1,340 6.1% 172,506 171,300 (224,109) -5.5% Minor and Repealed 231 200 31 15,59 (201) (2,400) 2,199 91.6% Minor and Repealed 231 200 31 15,59 (201) (2,400) 2,199 91.6% Minor and Repealed 231 200 31 15,59 (201) (2,400) 2,199 91.6% Miscellaneous 1,436 23,500 (22,064) -93.9% 156,811 235,200 (78,389) -33.3% Fires, Penaltics & Interest Total 18,585 38,200 (19,615) -51.3% Miscellaneous 1,436 23,500 (22,064) -93.9% 156,811 235,200 (78,389) -33.3% Fires, Penaltics & Interest Total 2,672 1,700 972 57.2% 19,100 15,700 3,400 21,796 FP&O Taxes 2,506 1,500 1,006 67.1% 17,447 14,800 2,647 17.9%	Utility Property								
Other 656 600 56 9.3% 5,591 4,000 1,591 39.8% TOTAL - Consumption Taxes 744,723 753.400 (6,571) -1.2% 4.640,026 4.645,100 (5,074) -9.1% Sales and Use 727,429 734,000 (6,571) -0.9% 4.402,470 4.402,300 170 0.0% Non-Motor Vehicle 635,534 659,300 (23,766) -3.6% 3,712,288 3,795,700 (83,412) -2.2% Motor Vehicle 91,895 74,700 17,195 23.0% 690,182 606,600 83,582 13.8% Cigarette 99 900 (801) -89,0% 134,988 137,100 (2,112) -1.5% Malt Beverage 1,656 1,900 (244) -12.9% 15,270 15,400 (130) -0.8% Liquor 15,539 16,600 (1,061) -6.4% 87,298 90,300 (3,002) -3.3% TOTAL - Other Taxes 844,704 960,200 <									
TOTAL - Consumption Taxes 744.723 753.400 (8.677) -1.2% 4.640.026 4.645.100 (5.074) -0.1% Sales and Use 727.429 734.000 (6.571) -0.9% 4.402.470 4.402.300 170 0.0% Non-Motor Vehicle 635,534 659,300 (23,766) -3.6% 3,712,288 3,795,700 (83,412) -2.2% Motor Vehicle 91,895 74,700 17,195 23.0% 690,182 606,600 83,582 13.8% Cigarette 99 900 (801) -89.0% 134,988 137,100 (2,112) -1.5% Malt Beverage 1,656 1,900 (244) -12.9% 15,270 15,400 (130) -0.8% Liquor 15,539 16,600 (1,061) -6.4% 87,298 90,300 (3,002) -3.3% TOTAL - Other Taxes 844.704 960.200 (115,496) -12.0% 4.518.594 4.727.100 (208.596) -4.4% Personal Income 764.592 877,000 (112,408) -12.8% 3,880.991 4,105.100 (224,109) -5.5% Withholding 488,517 525,600 (37,083) -7.1% 3,217.265 3,373,800 (156,535) -4.6% Realty Transfer 23,240 21,900 1,340 6.1% 172,506 171,300 (27,574) -9.2% Minor and Repealed 231 200 31 15.5% (201) (2,400) 2,199 91.6% TOTAL - NONTAX REVENUE 21,257 39,900 (18,643) -46.7% 228.601 301.200 (72.599) -24.1% Licenses and Fees 17,150 14,700 2,450 16.7% 52.690 50,300 2,390 4.8% Miscellaneous 1,436 23,500 (22,064) -93.9% 156,811 235,200 (78,389) -33.3% Fines, Penalties & Interest Total 2,672 1,700 972 57.2% 19,100 15,700 3,400 2,179 FP&I On Taxes 2,506 1,500 1,006 67.1% 17,447 14,800 2,647 17.9%									
Sales and Use 727.429 734,000 (6,571) -0.9% 4.402,470 4.402,300 170 0.0% Non-Motor Vehicle 635,534 659,300 (23,766) -3.6% 3,712,288 3,795,700 (83,412) -2.2% Motor Vehicle 91,895 74,700 17,195 23.0% 690,182 606,600 83,582 13.8% Cigarette 99 900 (801) -89,0% 134,988 137,100 (2,112) -1.5% Malt Beverage 1,656 1,900 (244) -12.9% 15,270 15,400 (130) -0.8% Liquor 15,539 16,600 (1,061) -6.4% 87,298 90,300 (30,02) -3.3% TOTAL - Other Taxes 844,704 960,200 (115,496) -12.0% 4.518.594 4.727,100 (208.506) -4.4% Personal Income 764.592 877,000 (12,28% 3,880,991 4,105,100 (224,109) -5.5% Withholding 276,075 351,400						•		•	
Non-Motor Vehicle 635,534 659,300 (23,766) -3.6% 3,712,288 3,795,700 (83,412) -2.2% Motor Vehicle 91,895 74,700 17,195 23,0% 690,182 606,600 83,582 13.8% Cigarette 99 900 (801) -89,0% 134,988 137,100 (2,112) -1.5% Malt Beverage 1,656 1,900 (244) -12.9% 15,270 15,400 (130) -0.8% Liquor 15,539 16,600 (1,061) -6.4% 87,298 90,300 (3,002) -3.3% TOTAL - Other Taxes 844,704 960,200 (115,496) -12.0% 4.518.594 4.727,100 (208.506) -4.4% Personal Income 764,592 877,000 (112,408) -12.8% 3,880,991 4,105,100 (224,109) -5.5% Withholding 488,517 525,600 (37,083) -7.1% 3,217,265 3,373,800 (156,335) -4.6% Non-Withholding 276,075 351,400 (75,325) -21.4% 663,726 731,300 (67,574) -9.2% Realty Transfer 23,240 21,900 1,340 6.1% 172,506 171,300 1,206 0.7% Inheritance 56,640 61,100 (4,460) -7.3% 465,298 453,100 12,198 2.7% Minor and Repealed 231 200 31 15.5% (201) (2,400) 2,199 91.6% TOTAL - NONTAX REVENUE 21.257 39,900 (18,643) -46.7% 228,601 301,200 (72.599) -24.1% Liquor Store Profits 0 0 0 0 0 0 0 0 0 0 0 0 0 0 0 0 0 0									
Motor Vehicle 91,895 74,700 17,195 23,0% 690,182 606,600 83,582 13.8% Cigarette 99 900 (801) -89,0% 134,988 137,100 (2,112) -1.5% Malt Beverage 1,656 1,900 (244) -12.9% 15,270 15,400 (130) -0.8% Liquor 15,539 16,600 (1,061) -6.4% 87,298 90,300 (3,002) -3.3% TOTAL - Other Taxes 844,704 960.200 (115,496) -12.0% 4.518.594 4.727,100 (208.506) -4.4% Personal Income 764,592 877,000 (112,408) -12.8% 3,880,991 4,105,100 (224,109) -5.5% Withholding 488,517 525,600 (37,083) -7.1% 3,217,265 3,373,800 (156,535) -4.6% Non-Withholding 276,075 351,400 (75,325) -21.4% 663,726 731,300 (67,574) -9.2% Realty Transfer 23,240									
Cigarette 99 900 (801) -89.0% 134,988 137,100 (2,112) -1.5% Malt Beverage 1,656 1,900 (244) -12.9% 15,270 15,400 (130) -0.8% Liquor 15,539 16,600 (1,061) -6.4% 87,298 90,300 (3,002) -3.3% TOTAL - Other Taxes 844,704 960,200 (115,496) -12.0% 4.518.594 4.727.100 (208.506) 4.4% Personal Income 764,592 877,000 (112,408) -12.8% 3,880,991 4,105,100 (224,109) -5.5% Withholding 488,517 525,600 (37,083) -7.1% 3,217,265 3,373,800 (156,535) -4.6% Non-Withholding 276,075 351,400 (75,325) -21.4% 663,726 731,300 (67,574) -9.2% Realty Transfer 23,240 21,900 1,340 6.1% 172,506 171,300 1,206 0.7% Inheritance 56,640 61,100<							, ,		
Malt Beverage 1,656 1,900 (244) -12.9% 15,270 15,400 (130) -0.8% Liquor 15,539 16,600 (1,061) -6.4% 87,298 90,300 (3,002) -3.3% TOTAL - Other Taxes 844,704 960,200 (115,496) -12.0% 4,518,594 4,727,100 (208,506) -4.4% Personal Income 764,592 877,000 (112,408) -12.8% 3,880,991 4,105,100 (224,109) -5.5% Withholding 488,517 525,600 (37,083) -7.1% 3,217,265 3,373,800 (156,535) -4.6% Non-Withholding 276,075 351,400 (75,325) -21.4% 663,726 731,300 (67,574) -9.2% Realty Transfer 23,240 21,900 1,340 6.1% 172,506 171,300 12,198 2.7% Minor and Repealed 231 200 31 15.5% (201) (2,400) 2,199 91.6% TOTAL - NONTAX REVENUE 21,2									
TOTAL - Other Taxes 844.704 960.200 (115.496) -12.0% 4.518.594 4.727.100 (208.506) -4.4% Personal Income 764.592 877,000 (112,408) -12.8% 3,880,991 4,105,100 (224,109) -5.5% Withholding 488,517 525,600 (37,083) -7.1% 3,217,265 3,373,800 (156,535) -4.6% Non-Withholding 276,075 351,400 (75,325) -21.4% 663,726 731,300 (67,574) -9.2% Realty Transfer 23,240 21,900 1,340 6.1% 172,506 171,300 1,206 0.7% Inheritance 56,640 61,100 (4,460) -7.3% 465,298 453,100 12,198 2.7% Minor and Repealed 231 200 31 15.5% (201) (2,400) 2,199 91.6% TOTAL - NONTAX REVENUE 21.257 39,900 (18,643) -46.7% 228,601 301,200 (72,599) -24.1% Licenses, Fees & Mis		1,656	1,900			15,270			-0.8%
Personal Income 764,592 877,000 (112,408) -12.8% 3,880,991 4,105,100 (224,109) -5.5% Withholding 488,517 525,600 (37,083) -7.1% 3,217,265 3,373,800 (156,535) -4.6% Non-Withholding 276,075 351,400 (75,325) -21.4% 663,726 731,300 (67,574) -9.2% Realty Transfer 23,240 21,900 1,340 6.1% 172,506 171,300 1,206 0.7% Inheritance 56,640 61,100 (4,460) -7.3% 465,298 453,100 12,198 2.7% Minor and Repealed 231 200 31 15.5% (201) (2,400) 2,199 91.6% TOTAL - NONTAX REVENUE 21,257 39,900 (18,643) -46.7% 228,601 301,200 (72,599) -24.1% Licenses, Fees & Misc. Total 18,585 38,200 (19,615) -51.3% 209,501 285,500 (75,999) -26.6% Licenses and Fees<	Liquor	15,539	16,600	(1,061)	-6.4%	87,298	90,300	(3,002)	-3.3%
Withholding 488,517 525,600 (37,083) -7.1% 3,217,265 3,373,800 (156,535) -4.6% Non-Withholding 276,075 351,400 (75,325) -21.4% 663,726 731,300 (67,574) -9.2% Realty Transfer 23,240 21,900 1,340 6.1% 172,506 171,300 1,206 0.7% Inheritance 56,640 61,100 (4,460) -7.3% 465,298 453,100 12,198 2.7% Minor and Repealed 231 200 31 15.5% (201) (2,400) 2,199 91.6% TOTAL - NONTAX REVENUE 21,257 39,900 (18,643) -46.7% 228,601 301,200 (72,599) -24,1% Liquor Store Profits 0 0 0 0 0 0 0 0 Licenses, Fees & Misc. Total 18,585 38,200 (19,615) -51.3% 209,501 285,500 (75,999) -26.6% Licenses and Fees 17,150 14,700									
Non-Withholding 276,075 351,400 (75,325) -21.4% 663,726 731,300 (67,574) -9.2% Realty Transfer 23,240 21,900 1,340 6.1% 172,506 171,300 1,206 0.7% Inheritance 56,640 61,100 (4,460) -7.3% 465,298 453,100 12,198 2.7% Minor and Repealed 231 200 31 15.5% (201) (2,400) 2,199 91.6% TOTAL - NONTAX REVENUE 21,257 39,900 (18,643) -46.7% 228,601 301,200 (72,599) -24.1% Licenses, Fees & Misc. Total 18,585 38,200 (19,615) -51.3% 209,501 285,500 (75,999) -26.6% Licenses and Fees 17,150 14,700 2,450 16.7% 52,690 50,300 2,390 4.8% Miscellaneous 1,436 23,500 (22,064) -93.9% 156,811 235,200 (78,389) -33.3% Fines, Penalties & Interest Total <td< td=""><td></td><td></td><td></td><td></td><td></td><td></td><td></td><td></td><td></td></td<>									
Realty Transfer 23,240 21,900 1,340 6.1% 172,506 171,300 1,206 0.7% Inheritance 56,640 61,100 (4,460) -7.3% 465,298 453,100 12,198 2.7% Minor and Repealed 231 200 31 15.5% (201) (2,400) 2,199 91.6% TOTAL - NONTAX REVENUE 21,257 39,900 (18,643) -46.7% 228,601 301,200 (72,599) -24.1% Liquor Store Profits 0									
Inheritance 56,640 61,100 (4,460) -7.3% 465,298 453,100 12,198 2.7% Minor and Repealed 231 200 31 15.5% (201) (2,400) 2,199 91.6% TOTAL - NONTAX REVENUE 21,257 39,900 (18,643) -46.7% 228,601 301,200 (72,599) -24.1% Liquor Store Profits 0	Č								
Minor and Repealed 231 200 31 15.5% (201) (2,400) 2,199 91.6% TOTAL - NONTAX REVENUE 21,257 39,900 (18,643) -46.7% 228,601 301,200 (72,599) -24.1% Liquor Store Profits 0									
$\begin{array}{c ccccccccccccccccccccccccccccccccccc$									
Licenses, Fees & Misc. Total 18,585 38,200 (19,615) -51.3% 209,501 285,500 (75,999) -26.6% Licenses and Fees 17,150 14,700 2,450 16.7% 52,690 50,300 2,390 4.8% Miscellaneous 1,436 23,500 (22,064) -93.9% 156,811 235,200 (78,389) -33.3% Fines, Penalties & Interest Total 2,672 1,700 972 57.2% 19,100 15,700 3,400 21.7% FP&I On Taxes 2,506 1,500 1,006 67.1% 17,447 14,800 2,647 17.9%		<u>21,257</u>		(18,643)	<u>-46.7%</u>	` '		<u>(72,599)</u>	<u>-24.1%</u>
Licenses and Fees 17,150 14,700 2,450 16.7% 52,690 50,300 2,390 4.8% Miscellaneous 1,436 23,500 (22,064) -93.9% 156,811 235,200 (78,389) -33.3% Fines, Penalties & Interest Total 2,672 1,700 972 57.2% 19,100 15,700 3,400 21.7% FP&I On Taxes 2,506 1,500 1,006 67.1% 17,447 14,800 2,647 17.9%		•	•	•	51 20/	V	•	•	26.60/
Miscellaneous 1,436 23,500 (22,064) -93.9% 156,811 235,200 (78,389) -33.3% Fines, Penalties & Interest Total FP&I On Taxes 2,672 1,700 972 57.2% 19,100 15,700 3,400 21.7% FP&I On Taxes 2,506 1,500 1,006 67.1% 17,447 14,800 2,647 17.9%									
Fines, Penalties & Interest Total 2,672 1,700 972 57.2% 19,100 15,700 3,400 21.7% FP&I On Taxes 2,506 1,500 1,006 67.1% 17,447 14,800 2,647 17.9%		,							
FP&I On Taxes 2,506 1,500 1,006 67.1% 17,447 14,800 2,647 17.9%		,					,		
FP&I Other 165 200 (35) -17.3% 1,653 900 753 83.7%						17,447			
	FP&I Other	165	200	(35)	-17.3%	1,653	900	753	83.7%
<u>TOTAL - MOTOR LICENSE FUND</u> <u>190.577</u> <u>159.750</u> <u>30.827</u> <u>19.3%</u> <u>1.217.624</u> <u>1.150.920</u> <u>66.704</u> <u>5.8%</u>	TOTAL - MOTOR LICENSE FUND	<u>190,577</u>	<u>159,750</u>	30,827	<u>19.3%</u>	<u>1,217,624</u>	<u>1,150,920</u>	<u>66,704</u>	<u>5.8%</u>
TOTAL - Liquid Fuels Taxes 124,380 95,190 29,190 30.7% 752,507 690,440 62,067 9.0%	TOTAL - Liquid Fuels Taxes	<u>124,380</u>	<u>95,190</u>	<u> 29,190</u>	<u>30.7%</u>	<u>752,507</u>	<u>690,440</u>	<u>62,067</u>	<u>9.0%</u>
Liquid Fuels 109,915 53,100 56,815 107.0% 520,636 441,390 79,246 18.0%		109,915	53,100	56,815	107.0%		441,390		18.0%
Fuels 3,743 13,390 (9,647) -72.0% 66,894 73,560 (6,666) -9.1%						,			
Motor Carriers/IFTA 865 1,770 (905) -51.1% 17,240 12,330 4,910 39.8% Alternative Fuels 141 60 81 134.8% 487 490 (3) -0.6%			,						
Alternative Fuels 141 60 81 134.8% 487 490 (3) -0.6% Oil Company Franchise 9,716 26,870 (17,154) -63.8% 147,250 162,670 (15,420) -9.5%									
TOTAL - Licenses and Fees 66.964 55.150 11.814 21.4% 426.953 394.910 32.043 8.1%									
TOTAL - Other Motor Receipts (768) 9.410 (10.178) -108.2% 38.164 65.570 (27.406) -41.8%		·				· 			