

Monthly Revenue Report February 2002

General Fund

General Fund collections of \$1,314.2 million in February fell short of the monthly estimate by \$47.5 million, or 3.5%. Year-to-date collections total \$11,848.1 million, which are \$485.9 million, or 3.9%, below the official estimate.

- February Corporation Tax collections of \$54.6 million for the month exceeded the official estimate by \$9.0 million, or 19.8%. Year-to-date collections are \$143.2 million, or 10.6%, below the official estimate.
- Total Sales and Use Tax (SUT) collections of \$518.1 million were \$2.2 million, or 0.4%, below the official estimate. As the result of higher than anticipated Motor Vehicle SUT collections, total SUT collections are meeting estimate for the fiscal year and are 1.4% above the prior year.
- Total Personal Income Tax (PIT) collections of \$559.2 million for the month fell short of the official estimate by \$39.9 million, or 6.7%. Year-to-date PIT collections are \$264.0 million, or 5.6%, below estimate due primarily to lower than anticipated PIT withholding payments.
- Realty Transfer Tax (RTT) collections of \$18.2 million were \$1.4 million, or 8.5%, above the official estimate for February. Year-to-date collections are \$2.6 million, or 1.4%, above estimate and are 5.4% above the prior year.
- Inheritance Tax collections of \$55.5 million for the month of February exceeded the official estimate by \$0.4 million, or 0.7%. Year-to-date collections are \$12.6 million, or 2.5%, above the official estimate.
- Nontax revenue collections of \$56.3 million for the month of February fell short of the official estimate by \$22.0 million, or 28.1%. Year-to-date collections of \$284.9 million are 24.9% below estimate. This shortfall is primarily the result of lower than anticipated Treasury receipts.

Motor License Fund

Motor License Fund collections of \$99.3 million in February were \$41.1 million, or 29.3%, below the official estimate. Year-to-date collections total \$1,316.9 million and are 2.0% above estimate.

• Total Liquid Fuels Tax collections of \$36.1 million fell short of the official estimate for the month by \$38.7 million, or 51.7%. Due to processing delays, a large amount of restricted money remained in the Liquid Fuels account at the end of January. This restricted money was cleared in February and was largely responsible for this month's shortfall. Year-to-date collections of \$788.6 million are \$23.4 million, or 3.1% above estimate.

Direct address changes, requests for inclusion on the mailing list, and any other inquiries to the Pennsylvania Department of Revenue, Bureau of Research, 1147 Strawberry Square, Harrisburg, PA 17128–1100 (717) 787–6300 FAX (717) 787–6738. Web site: www.revenue.state.pa.us

Revenue Receipts for Selected Special Funds

(\$ thousands)

Fund Name	February 2002	February <u>2001</u>	February <u>2000</u>	YTD 2001-02	YTD 2000-01	YTD 1999-00
Lottery ¹	86,971	83,928	69,771	658,534	594,489	618,465
Public Transportation Assistance	28,380	8,551	17,410	117,400	119,370	114,429
Game	(257)	2,863	(581)	42,303	49,949	46,252
Fish	1,299	1,267	1,096	8,283	8,541	8,504
Racing	946	1,143	1,264	8,504	9,638	10,137
Banking	1,325	1,265	1,172	10,346	10,331	9,802
Fire Insurance	1	0	139	214	178	494
Municipal Pension	338	810	410	2,913	4,044	2,949
Highway/Bridge ²	9,782	6,364	7,292	44,644	43,131	46,777

¹ Excludes field paid prizes, commissions, and expenses. ² Restricted receipts account within the Motor License Fund.

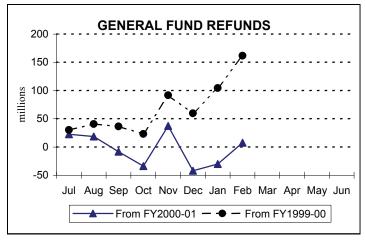
Refunds of Taxes¹

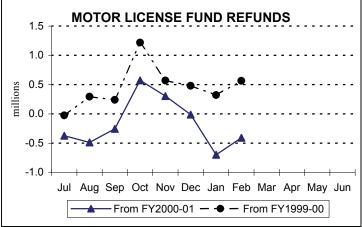
(\$ thousands)

	February <u>2002</u>	February <u>2001</u>	February <u>2000</u>	YTD 2001-02	YTD 2000-01	YTD 1999-00
General Fund:	<u>132,113</u>	94,234	<u>74,814</u>	634,834	627,203	<u>472,979</u>
Corporation Taxes	27,605	14,901	20,465	402,612	412,183	301,881
Sales and Use Tax	5,224	7,543	8,733	48,462	53,219	50,069
Employer Tax	1,222	799	349	6,363	7,554	4,053
Personal Income Tax	95,930	69,153	43,593	164,540	137,508	104,921
Miscellaneous	2,133	1,838	1,673	12,857	16,739	12,056
Motor License Fund:	904	614	661	5,437	5,843	4,871

¹ Refund numbers reflect amounts recorded by the Department of Revenue in the executive authorizations for refunds.

Comparison of Cumulative Tax Refunds

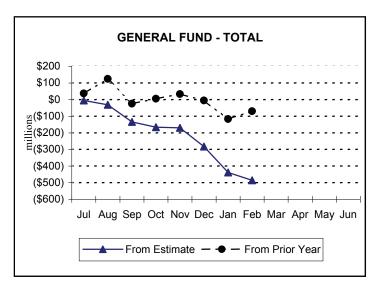


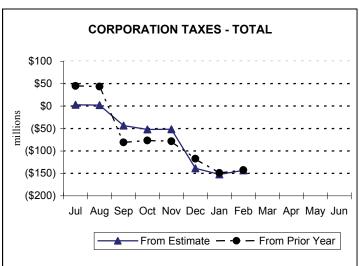


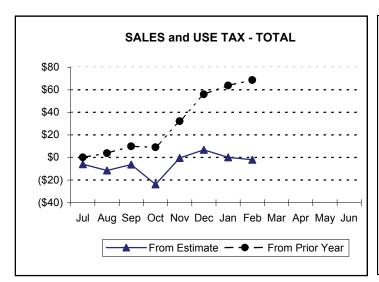
GENERAL FUND

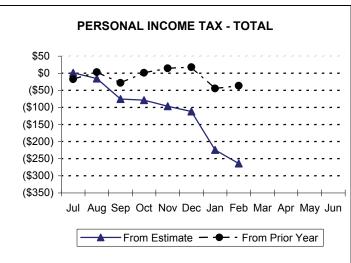
Monthly Revenue Receipts

Cumulative Differences from Official Estimate and Prior Year Collections





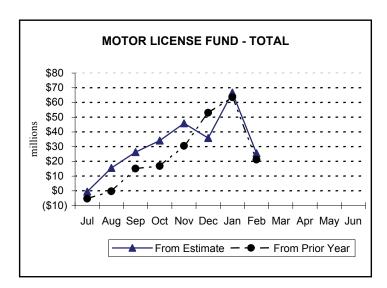


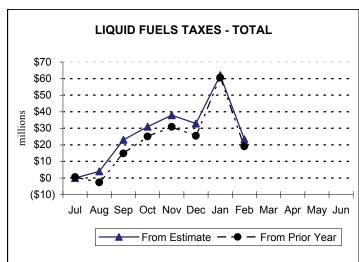


SPECIAL FUNDS

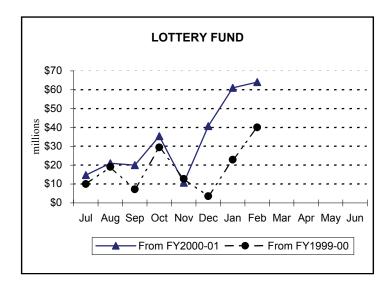
Monthly Revenue Receipts

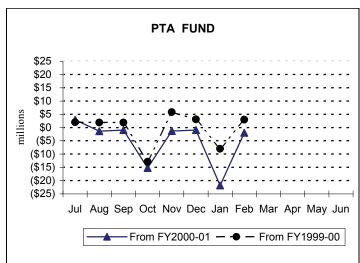
Motor License Fund Cumulative Differences from Official Estimate and Prior Year Collections





Lottery Fund and Public Transportation Assistance (PTA) Fund Comparison of Cumulative Receipts





General Fund and Motor License Fund Growth (\$ thousands)

Revenue Sources	February 2002	February 2001	Growth	YTD 2001-02	YTD 2000-01	Growth
TOTAL - GENERAL FUND	1,314,216	1,267,129	3.7%	<u>11,848,107</u>	11,917,618	<u>-0.6%</u>
TOTAL - TAX REVENUE	1,257,935	1,219,794	3.1%	11,563,225	11,630,300	-0.6%
TOTAL - Corporation Taxes Accelerated Deposits Corporate Net Income Capital Stock & Franchise Selective Business Total Utility Gross Receipts Utility Property Insurance Premiums Financial Institutions Other	54,642	48.172	13.4%	1,201,312	1,343,790	-10.6%
	241	(82)	393.2%	(244)	(176)	-38.9%
	23,544	15,747	49.5%	678,925	772,695	-12.1%
	11,596	17,402	-33.4%	446,265	525,710	-15.1%
	19,261	15,104	27.5%	76,366	45,561	67.6%
	728	1,169	-37.7%	25,080	4,323	480.2%
	3	57	-94.0%	548	7,407	-92.6%
	16,168	12,886	25.5%	26,024	21,839	19.2%
	1,882	479	293.2%	18,644	8,495	119.5%
	479	514	-6.7%	6,070	3,496	73.6%
TOTAL - Consumption Taxes Sales and Use Non-Motor Vehicle Motor Vehicle Cigarette Malt Beverage Liquor	570.412	557,232	2.4%	5.210.438	5.133.729	1.5%
	518,093	513,258	0.9%	4,920,563	4,851,907	1.4%
	441,295	445,016	-0.8%	4,153,583	4,167,478	-0.3%
	76,798	68,242	12.5%	766,980	684,429	12.1%
	28,527	22,464	27.0%	163,515	160,865	1.6%
	2,355	1,850	27.3%	17,626	17,044	3.4%
	21,437	19,660	9.0%	108,734	103,914	4.6%
Personal Income Withholding Non-Withholding Realty Transfer Inheritance Minor and Repealed	632,881	614,390	3.0%	5,151,475	5,152,781	0.0%
	559,162	551,154	1.5%	4,440,153	4,476,858	-0.8%
	534,949	529,713	1.0%	3,752,214	3,749,430	0.1%
	24,213	21,441	12.9%	687,938	727,428	-5.4%
	18,221	16,379	11.2%	190,728	180,981	5.4%
	55,500	46,956	18.2%	520,798	502,356	3.7%
	(2)	(100)	97.8%	(203)	(7,414)	97.3%
TOTAL - NONTAX REVENUE Liquor Store Profits Licenses, Fees & Misc. Total Licenses and Fees Miscellaneous Fines, Penalties & Interest Total FP&I On Taxes FP&I Other	56,281	47,336	18.9%	284,882	287,318	-0.8%
	50,000	20,000	150.0%	50,000	20,000	150.0%
	4,133	25,452	-83.8%	213,634	248,019	-13.9%
	4,296	7,128	-39.7%	56,986	58,206	-2.1%
	(163)	18,325	-100.9%	156,648	189,814	-17.5%
	2,147	1,883	14.0%	21,248	19,299	10.1%
	1,998	1,727	15.6%	19,445	17,054	14.0%
	150	156	-3.8%	1,803	2,245	-19.7%
TOTAL - MOTOR LICENSE FUND	<u>99,299</u>	<u>141,685</u>	<u>-29.9%</u>	<u>1,316,923</u>	1,295,695	<u>1.6%</u>
TOTAL - Liquid Fuels Taxes Liquid Fuels Fuels Motor Carriers/IFTA Alternative Fuels Oil Company Franchise	36.133	77,648	-53.5%	788,640	769.541	2.5%
	(36,629)	32,525	-212.6%	484,007	471,336	2.7%
	20,851	12,744	63.6%	87,745	86,336	1.6%
	2,649	3,201	-17.3%	19,888	18,306	8.6%
	71	94	-24.7%	558	595	-6.2%
	49,191	29,085	69.1%	196,441	192,968	1.8%
Total - Licenses and Fees Special Hauling Permits Registrations Other States-IRP Operators Licenses Vehicle Registrations & Titling Miscellaneous Collections	58.152	55.524	4.7%	485.104	456.519	6.3%
	804	970	-17.2%	12,087	11,267	7.3%
	4,180	4,279	-2.3%	32,041	31,815	0.7%
	4,366	4,152	5.2%	35,723	35,138	1.7%
	45,622	44,505	2.5%	386,248	365,479	5.7%
	3,180	1,617	96.7%	19,005	12,821	48.2%
Total - Other Motor Receipts Gross Receipts Aeronautics Fines Vehicle Code Fines Miscellaneous - Treasury Miscellaneous - Transportation Miscellaneous - General Services Miscellaneous - Revenue Vehicle Code Fines Clearing Acct. Justice Collections	5.014 0 0 2,973 (2,221) 1,789 45 0 2,427 1	8.513 0 0 2,792 2,329 1,604 11 0 1,776 0	-41.1% -100.0% 6.5% -195.4% 11.5% 306.4% -100.0% 36.7%	43.179 5 0 29,238 225 15,413 225 0 (1,933) 8	69.635 65 0 27,737 30,701 14,349 360 0 (3,556) (20)	-38.0% -93.0% 5.4% -99.3% 7.4% -37.6% 571.8% 45.6% 138.3%

General Fund and Motor License Fund Comparison of Actual to Estimate - February 2002 (\$ thousands)

	February	February	Difference		YTD	YTD	Difference	
Revenue Sources	<u>Actual</u>	Estimated	Amount	Percent	<u>Actual</u>	Estimated	<u>Amount</u>	Percent
TOTAL - GENERAL FUND	<u>1,314,216</u>	<u>1,361,700</u>	<u>(47,484)</u>	<u>-3.5%</u>	<u>11,848,107</u>	<u>12,334,000</u>	<u>(485,893)</u>	<u>-3.9%</u>
TOTAL - TAX REVENUE	<u>1,257,935</u>	1,283,400	(25,465)	<u>-2.0%</u>	11,563,225	<u>11,954,500</u>	(391,275)	<u>-3.3%</u>
TOTAL - Corporation Taxes	<u>54,642</u>	<u>45,600</u>	<u>9,042</u>	<u>19.8%</u>	<u>1,201,312</u>	1,344,500	(143,188)	<u>-10.6%</u>
Accelerated Deposits	241	0	241		(244)	0	(244)	
Corporate Net Income	23,544	15,900	7,644	48.1%	678,925	803,300	(124,375)	-15.5%
Capital Stock & Franchise	11,596	15,800	(4,204)	-26.6%	446,265	496,200	(49,935)	-10.1%
Selective Business Total	<u>19,261</u> 728	13,900 2,000	5,361 (1,272)	<u>38.6%</u> -63.6%	76,366 25,080	45,000 2,700	$\frac{31,366}{22,380}$	69.7% 828.9%
Utility Gross Receipts Utility Property	728	2,000	(1,272)	-03.0%	25,080 548	2,700 8,600	(8,052)	828.9% -93.6%
Insurance Premiums	16,168	11,000	5,168	47.0%	26,024	19,600	6,424	32.8%
Financial Institutions	1,882	500	1,382	276.4%	18,644	9,700	8,944	92.2%
Other	479	400	79	19.8%	6,070	4,400	1,670	38.0%
TOTAL - Consumption Taxes	<u>570,412</u>	<u>566,800</u>	<u>3,612</u>	<u>0.6%</u>	<u>5,210,438</u>	<u>5,211,900</u>	(1,462)	<u>0.0%</u>
Sales and Use	518,093	520,300	(2,207)	-0.4%	4,920,563	4,922,600	(2,037)	0.0%
Non-Motor Vehicle	441,295	451,200	(9,905)	-2.2%	4,153,583	4,246,900	(93,317)	-2.2%
Motor Vehicle	76,798	69,100	7,698	11.1%	766,980	675,700	91,280	13.5%
Cigarette	28,527	23,400	5,127	21.9%	163,515	160,500	3,015	1.9%
Malt Beverage	2,355	1,900	455	24.0%	17,626	17,300	326	1.9%
Liquor	21,437	21,200	237	1.1%	108,734	111,500	(2,766)	-2.5%
TOTAL - Other Taxes	<u>632,881</u>	<u>671,000</u>	<u>(38,119)</u>	<u>-5.7%</u>	<u>5,151,475</u>	<u>5,398,100</u>	(246,625)	<u>-4.6%</u>
Personal Income	<u>559,162</u>	<u>599,100</u>	(39,938)	<u>-6.7%</u>	4,440,153	4,704,200	(264,047)	<u>-5.6%</u>
Withholding	534,949	576,300	(41,351)	-7.2%	3,752,214	3,950,100	(197,886)	-5.0%
Non-Withholding	24,213 18,221	22,800 16,800	1,413 1,421	6.2% 8.5%	687,938	754,100	(66,162)	-8.8% 1.4%
Realty Transfer Inheritance	55,500	55,100	400	8.3% 0.7%	190,728 520,798	188,100 508,200	2,628 12,598	2.5%
Minor and Repealed	(2)	0	(2)	0.770	(203)	(2,400)	2,197	91.5%
•				20.10/	` /		*	
TOTAL - NONTAX REVENUE Liquor Store Profits	<u>56,281</u> 50,000	<u>78,300</u> 50,000	(22,019) 0	<u>-28.1%</u> 0.0%	<u>284,882</u> 50,000	379,500 50,000	<u>(94,618)</u> ()	<u>-24.9%</u> 0.0%
Licenses, Fees & Misc. Total	4,133	26,100	(21,967)	-84.2%	213,634	311,600	(97,966)	-31.4%
Licenses and Fees	4,296	6,900	$\frac{(21,507)}{(2,604)}$	-37.7%	56,986	57,200	$\frac{(57,500)}{(214)}$	$\frac{-31.476}{-0.4\%}$
Miscellaneous	(163)	19,200	(19,363)	-100.9%	156,648	254,400	(97,752)	-38.4%
Fines, Penalties & Interest Total	2,147	2,200	(53)	-2.4%	21,248	17,900	3,348	18.7%
FP&I On Taxes	1,998	2,000	(2)	-0.1%	19,445	16,800	2,645	15.7%
FP&I Other	150	200	(50)	-25.1%	1,803	1,100	703	63.9%
TOTAL - MOTOR LICENSE FUND	99,299	140,430	(41,131)	<u>-29.3%</u>	<u>1,316,923</u>	1,291,350	<u>25,573</u>	2.0%
TOTAL - Liquid Fuels Taxes	<u>36,133</u>	74,820	(38,687)	<u>-51.7%</u>	788,640	765,260	23,380	<u>3.1%</u>
Liquid Fuels	(36,629)	30,620	(67,249)	-219.6%	484,007	472,010	11,997	2.5%
Fuels	20,851	11,410	9,441	82.7%	87,745	84,970	2,775	3.3%
Motor Carriers/IFTA	2,649	2,940	(291)	-9.9%	19,888	15,270	4,618	30.2%
Alternative Fuels	71	80	(9)	-11.6%	558	570	(12)	-2.1%
Oil Company Franchise	49,191	29,770	19,421	65.2%	196,441	192,440	4,001	2.1%
TOTAL - Licenses and Fees	<u>58,152</u>	<u>57,070</u>	<u>1,082</u>	<u>1.9%</u>	<u>485,104</u>	<u>451,980</u>	33,124	<u>7.3%</u>
TOTAL - Other Motor Receipts	<u>5,014</u>	<u>8,540</u>	(3,526)	<u>-41.3%</u>	<u>43.179</u>	<u>74,110</u>	(30,931)	<u>-41.7%</u>