

Monthly Revenue Report July 2002

Attached to this edition of the Monthly Revenue Report are the monthly and cumulative monthly distribution tables of the Official 2002-03 revenue estimates for the General Fund and the Motor License Fund.

General Fund

General Fund collections of \$1,448.2 million for the month of July were \$1.6 million, or 0.1%, below the official estimate.

- July Corporation Tax collections of \$135.7 million were below the monthly estimate by \$2.6 million, or 1.8%.
- Total Sales and Use Tax (SUT) collections of \$700.7 million for July exceeded the monthly estimate by \$7.5 million, or 1.1%.
- Total Personal Income Tax (PIT) collections of \$464.7 million were below the monthly estimate by \$3.3 million, or 0.7%.
- Realty Transfer Tax (RTT) collections of \$43.8 million for July exceeded the monthly estimate by 0.1%.
- Inheritance Tax collections of \$57.2 million for July exceeded the monthly estimate by \$1.1 million, or 1.9%.
- Total Nontax revenue collections of \$13.3 million for the month of July were below the monthly estimate by \$5.2 million, or 28.3%. Please note that the July 2002 revenue collections do not reflect the \$1.0 billion transfer from the Tax Stabilization Reserve Fund to the General Fund that occurred in July. Although this transfer was recorded on the revenue accounting system in July 2002, the transaction has been accounted for as a specific item on the fiscal year 2001-02 General Fund financial statement. Any future transactions involving the Tax Stabilization Reserve Fund will also be ignored for 2002-03 revenue reporting purposes as irrelevant for a comparison of actual to estimated revenues.

Motor License Fund

Motor License Fund collections of \$229.6 million in July fell short of the monthly estimate by \$1.3 million, or 0.6%.

• Total Liquid Fuels Tax collections of \$153.5 million for the month of July were below the monthly estimate by \$3.0 million, or 1.9%.

Direct address changes, requests for inclusion on the mailing list, and any other inquiries to the Pennsylvania Department of Revenue, Bureau of Research, 1147 Strawberry Square, Harrisburg, PA 17128–1100 (717) 787–6300 FAX (717) 787–6738. Web site: www.revenue.state.pa.us

Revenue Receipts for Selected Special Funds

(\$ thousands)

	July	July	July	YTD	YTD	YTD
Fund Name	<u>2002</u>	<u>2001</u>	<u>2000</u>	<u>2002-03</u>	<u>2001-02</u>	<u>2000-01</u>
Lottery ¹	92,944	78,042	63,264	92,944	78,042	63,264
Public Transportation Assistance	28,265	31,707	28,752	28,265	31,707	28,752
Game	598	214	1,669	598	214	1,669
Fish	2,140	2,054	1,957	2,140	2,054	1,957
Racing	1,366	1,189	1,506	1,366	1,189	1,506
Banking	2,686	2,418	2,749	2,686	2,418	2,749
Fire Insurance	0	151	0	0	151	0
Municipal Pension	25	834	699	25	834	699
Highway/Bridge ²	1,560	811	925	1,560	811	925

¹ Excludes field paid prizes, commissions, and expenses. ² Restricted receipts account within the Motor License Fund.

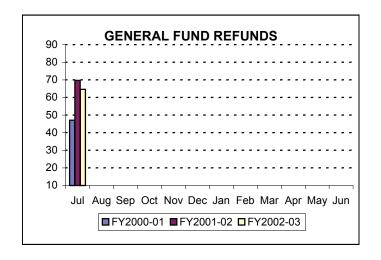
Refunds of Taxes¹

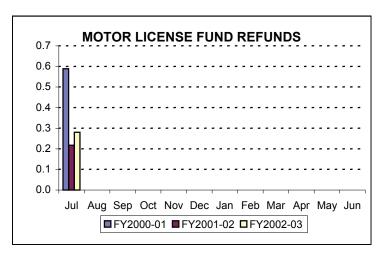
(\$ thousands)

	July <u>2002</u>	July <u>2001</u>	July <u>2000</u>	YTD <u>2001-02</u>	YTD 2001-02	YTD <u>2000-01</u>
General Fund:	64,663	69,687	47,113	64,663	<u>69,687</u>	<u>47,113</u>
Corporation Taxes	29,422	47,783	18,968	29,422	47,783	18,968
Sales and Use Tax	4,566	6,171	8,027	4,566	6,171	8,027
Employer Tax	975	1,005	355	975	1,005	355
Personal Income Tax	27,008	13,284	17,812	27,008	13,284	17,812
Miscellaneous	2,693	1,444	1,951	2,693	1,444	1,951
Motor License Fund:	<u>280</u>	<u>218</u>	<u>589</u>	<u>280</u>	<u>218</u>	<u>589</u>

¹ Refund numbers reflect amounts recorded by the Department of Revenue in the executive authorizations for refunds.

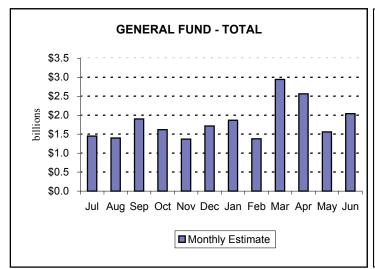
Comparison of Cumulative Tax Refunds

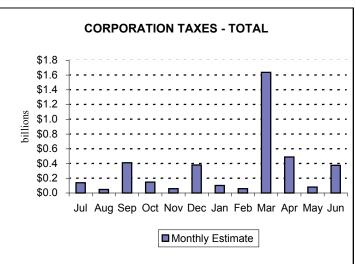


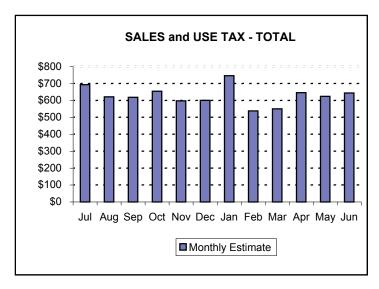


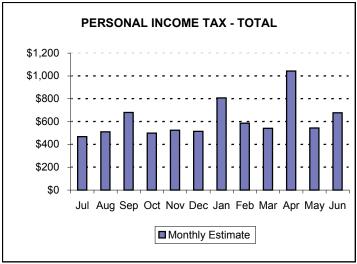
GENERAL FUND

Monthly Revenue Receipts





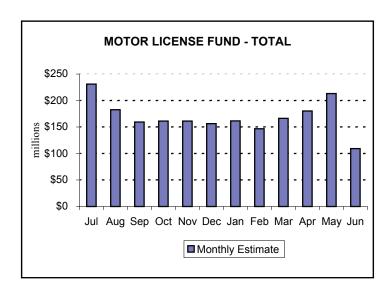


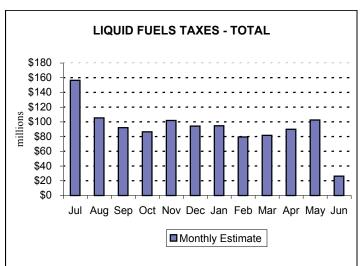


SPECIAL FUNDS

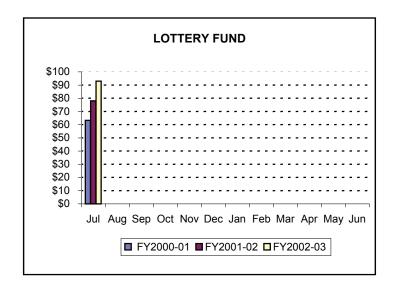
Monthly Revenue Receipts

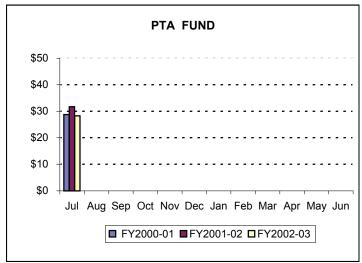
Motor License Fund Monthly Revenue Estimates





Lottery Fund and Public Transportation Assistance (PTA) Fund Comparison of Cumulative Receipts





General Fund and Motor License Fund Growth (\$ thousands)

Revenue Sources	July <u>2002</u>	July 2001	Growth	YTD 2002-03	YTD 2001-02	Growth
TOTAL - GENERAL FUND	1,448,194	1,387,129	4.4%	1,448,194	1,387,129	4.4%
TOTAL - TAX REVENUE	1,434,938	1,364,173	<u>4.4 / 0</u> 5.2 %	1,434,938	1,364,173	<u>4.4 / 0</u> 5.2 %
	1,434,938 135,748	1,304,173 120,896	12.3%	1,454,558 135,748	1,504,175 120,896	<u>3.276</u> 12.3%
TOTAL - Corporation Taxes Accelerated Deposits	(95)	(456)	12.3% 79.3%	(95)	(456)	79.3%
Corporate Net Income	86,558	85,389	1.4%	86,558	85,389	1.4%
Capital Stock & Franchise	36,007	34,231	5.2%	36,007	34,231	5.2%
Selective Business Total	13,278	<u>1,732</u>	<u>666.5%</u>	13,278	1,732	<u>666.5%</u>
Utility Gross Receipts	11,923	513		11,923	513	
Utility Property Insurance Premiums	82 695	0 957	-27.4%	82 695	0 957	-27.4%
Financial Institutions	82	82	-0.2%	82	82	-0.2%
Other	496	180	174.9%	496	180	174.9%
TOTAL - Consumption Taxes	733,346	<u>677,466</u>	<u>8.2%</u>	733,346	<u>677,466</u>	<u>8.2%</u>
Sales and Use	700,744	661,707	<u>5.9%</u>	700,744	661,707	5.9%
Non-Motor Vehicle	588,967	565,740	4.1%	588,967	565,740	4.1%
Motor Vehicle Cigarette	111,778 17,629	95,967 526	16.5%	111,778 17,629	95,967 526	16.5%
Malt Beverage	2,537	3,012	-15.8%	2,537	3,012	-15.8%
Liquor	12,436	12,220	1.8%	12,436	12,220	1.8%
TOTAL - Other Taxes	<u>565,844</u>	<u>565,811</u>	<u>0.0%</u>	<u>565,844</u>	<u>565,811</u>	<u>0.0%</u>
Personal Income	464,704	<u>459,068</u>	1.2%	464,704	<u>459,068</u>	1.2%
Withholding	440,661	433,207	1.7%	440,661	433,207	1.7%
Non-Withholding	24,044	25,862 29,170	-7.0% 50.2%	24,044	25,862 29,170	-7.0% 50.2%
Realty Transfer Inheritance	43,828 57,152	77,424	-26.2%	43,828 57,152	77,424	-26.2%
Minor and Repealed	160	148	8.2%	160	148	8.2%
TOTAL - NONTAX REVENUE	<u>13,256</u>	<u>22,956</u>	<u>-42.3%</u>	<u>13,256</u>	<u>22,956</u>	<u>-42.3%</u>
Liquor Store Profits	0	0	40.107	0	0	40.10/
Licenses, Fees & Misc. Total	10,469	<u>20,587</u>	<u>-49.1%</u>	10,469	<u>20,587</u>	<u>-49.1%</u>
Licenses and Fees Miscellaneous	6,044 4,424	5,925 14,662	2.0% -69.8%	6,044 4,424	5,925 14,662	2.0% -69.8%
Fines, Penalties & Interest Total	2,788	2,369	17.7%	2,788	2,369	17.7%
FP&I On Taxes	$\frac{2,379}{2,379}$	$\frac{2,259}{2,259}$	5.3%	$\frac{2,379}{2,379}$	2,259	5.3%
FP&I Other	408	110	271.2%	408	110	271.2%
TOTAL - MOTOR LICENSE FUND	<u>229,628</u>	<u>211,905</u>	<u>8.4%</u>	<u>229,628</u>	<u>211,905</u>	<u>8.4%</u>
TOTAL - Liquid Fuels Taxes	<u>153,455</u>	<u>147,938</u>	<u>3.7%</u>	<u>153,455</u>	<u>147,938</u>	<u>3.7%</u>
Liquid Fuels	152,718	147,392	3.6%	152,718	147,392	3.6%
Fuels	20	63	-68.5%	20	63	-68.5%
Motor Carriers/IFTA	603	423	42.6%	603	423	42.6%
Alternative Fuels Oil Company Franchise	100 14	56 4	79.2% 239.0%	100 14	56 4	79.2% 239.0%
Total - Licenses and Fees	70,575	<u>56,626</u>	239.0% 24.6%	70,57 <u>5</u>	<u>56,626</u>	239.0% 24.6%
Special Hauling Permits	1,350	1,884	-28.3%	1,350	1,884	-28.3%
Registrations Other States-IRP	8,588	2,672	221.4%	8,588	2,672	221.4%
Operators Licenses	4,493	4,468	0.6%	4,493	4,468	0.6%
Vehicle Registrations & Titling	54,150	45,329	19.5%	54,150	45,329	19.5%
Miscellaneous Collections	1,993	2,274	-12.4%	1,993	2,274	-12.4%
Total - Other Motor Receipts	<u>5,599</u>	<u>7,341</u>	<u>-23.7%</u>	<u>5.599</u>	<u>7,341</u>	<u>-23.7%</u>
Gross Receipts Aeronautics Fines	$0 \\ 0$	$\frac{4}{0}$	-100.0%	$0 \\ 0$	4 0	-100.0%
Vehicle Code Fines	4,120	4,048	1.8%	4,120	4,048	1.8%
Miscellaneous - Treasury	(1,141)	2,001	-157.0%	(1,141)	2,001	-157.0%
Miscellaneous - Transportation	2,278	2,082	9.4%	2,278	2,082	9.4%
Miscellaneous - General Services	19	3	563.2%	19	3	563.2%
Miscellaneous - Revenue	0	(709)	1.40.407	0	(708)	1.40.407
Vehicle Code Fines Clearing Acct. Justice Collections	322 (0)	(798) 1	140.4% -105.6%	322 (0)	(798) 1	140.4% -105.6%
Justice Conections	(0)	1	-103.070	(0)	1	-103.070

General Fund and Motor License Fund Comparison of Actual to Estimate - July 2002 (\$ thousands)

Revenue Sources		July	July	Diffe	rence	YTD	YTD	Difference	
TOTAL - TAX REVENUE	Revenue Sources	Actual	Estimated	Amount	Percent	<u>Actual</u>	Estimated	Amount	Percent
TOTAL - Cursomation Turks 135-748 138-800 (2.551) 1.8% (2.551) 1.8% (3.5748 13.5748 13.5748 (3.5748 13.5748 13.5748 (3.5748 13.5748 13.5748 (3.5748 13.5748 13.5748 (3.5748 13.5748 13.5748 13.5748 (3.5748 13.5748 13.5748 13.5748 (3.5748 13.5748 13.5748 13.5748 (3.5748 13.5748 13.5748 13.5748 (3.5748 13.5748 13.5748 13.5748 13.5748 (3.5748 13.5748 13.5748 13.5748 13.5748 (3.5748 13.5748 13.5748 13.5748 13.5748 (3.5748 13	TOTAL - GENERAL FUND	<u>1,448,194</u>	<u>1,449,800</u>	<u>(1,606)</u>	<u>-0.1%</u>	<u>1,448,194</u>	<u>1,449,800</u>	<u>(1,606)</u>	<u>-0.1%</u>
Corporate Net Income	TOTAL - TAX REVENUE	1,434,938	1,431,300	3,638	0.3%	<u>1,434,938</u>	1,431,300	<u>3.638</u>	0.3%
Corporate Net Income 86.558 88.600 (2,042) -2.3% 86.588 88.600 (2,042) -2.3% Capital Stock & Franchise 36.007 36.400 393) -1.1% Sclective Business Total 13.278 13.300 (22) -0.2% 11.281 13.300 (22) -0.2% 11.923 11.500 423 3.7% 11.923 11.500 423 3.7% 11.923 11.500 423 3.7% 11.923 11.500 423 3.7% 11.923 11.500 423 3.7% 11.923 11.500 423 3.7% 11.923 11.500 423 3.7% 11.923 11.500 423 3.7% 11.923 11.500 423 3.7% 11.923 11.500 423 3.7% 11.923 11.500 423 3.7% 11.923 11.500 423 3.7% 11.923 11.500 423 3.7% 11.923 11.500 423 3.7% 11.923 11.500 423 3.7% 11.923 11.500 423 3.7% 11.900 423 3.7% 11.900 423 3.7% 11.900 423 3.7% 11.900 423 3.7% 11.900 423 3.7% 11.900 423 3.7% 11.900 423 3.7% 11.900 423 3.7% 11.900 423 3.7% 11.900 423 3.7% 11.900 423 3.7% 11.900 423 3.7% 11.900 423 3.7% 11.900 423 4.5% 4.65% 4.65% 4.9% 4.	TOTAL - Corporation Taxes	<u>135,748</u>	<u>138,300</u>	(2,552)	<u>-1.8%</u>	<u>135,748</u>	<u>138,300</u>	(2,552)	<u>-1.8%</u>
Capital Stock & Franchise 36,007 36,400 (393) -1.1% 36,007 36,400 (393) -1.1% Selective Business Total 11,228 11,500 423 3.7% 11,923 11,500 423 3.7% 11,923 11,500 423 3.7% 11,923 11,500 423 3.7% 11,1923 11,500 423 3.7% 11,923 11,500 423 3.7% 11,923 11,500 423 3.7% 11,923 11,500 423 3.7% 11,923 11,500 423 3.7% 10,600 46.5% 6695 1,300 (605) 4-6.5% 6695 1,300 (605) 4-6.5% 6695 1,300 (605) 4-6.5% 6695 1,300 (605) 4-6.5% 6695 1,300 (605) 4-6.5% 6695 1,300 (605) 4-6.5% 6095 1,300 (605) 4-6.5% 6095 1,300 1196 65.2% 40 496 300 196 65.2% 40 40 </td <td></td> <td></td> <td>•</td> <td></td> <td></td> <td></td> <td>•</td> <td></td> <td></td>			•				•		
Selective Business Total 13.278 13.300 (22) 0.02% 11.923 11.500 423 3.7% 11.923 11.500 423 3.7% 11.923 11.500 423 3.7% 11.923 11.500 423 3.7% 11.923 11.500 423 3.7% 11.923 11.500 423 3.7% 11.923 11.500 423 3.7% 11.923 11.500 425 3.7% 11.923 11.500 425 3.7% 11.923 11.500 425 3.7% 11.923 11.500 425 3.7% 11.923 11.500 425 3.7% 11.923 11.500 425 3.7% 11.923 11.500 425 3.7% 11.923 11.500 425 3.7% 11.923 11.500 425 3.7% 11.923 11.500 425 3.7% 4									
Utility Property 82 0 82 82 82 0 82 82 0 82 83 11,500 423 3,7% 11,923 11,500 423 3,7% 11,500 423 3,7% 11,500 423 3,7% 11,500 82 181,		,							
Utility Property					<u>-0.2%</u>				<u>-0.2%</u>
Insurance Premiums 695 1,300 (605) -46.5% Emancial Institutions 82 200 (118) -59.0% 82 200 (118) 59.0% 65.2% 496 300 196 65.2%					3.7%				3.7%
Financial Institutions			-		46.50/		•		46.50/
Other 496 300 196 65.2% 496 300 196 65.2% TOTAL-Consumption Taxes 733.346 724.900 8.446 1.2% 733.346 724.900 8.446 1.2% Sales and Use 700.744 693.200 7.544 1.1% 700.744 693.200 7.541 1.1% Non-Motor Vehicle 588,967 583,400 5.567 1.0% 588,967 583,400 5.567 1.0% Motor Vehicle 117,78 109,800 1.978 1.8% 111,778 109,800 1.978 1.8% Cigarette 17,629 16,900 729 4.3% 17,629 16,900 729 4.3% Malt Beverage 2.2,537 2.2,500 37 1.5% 2.537 2.500 37 1.5% Liquor 12,436 12,300 136 1.1% 12,436 12,300 136 1.1% TOTAL - Other Taxes 565.844 568,100 2.256 9.4% 565.844								\ /	
TOTAL - Consumption Taxes 733.346 724.900 8.446 1.2% 733.346 724.900 8.446 1.2% Sales and Use 700.744 693.200 7.544 1.1% 700.744 693.200 7.544 1.1% 700.744 693.200 7.544 1.1% 700.744 693.200 7.544 1.1% 700.744 693.200 7.544 1.1% 700.744 693.200 7.544 1.1% 700.744 693.200 7.544 1.1% 700.744 693.200 7.544 1.1% 700.744 693.200 7.544 1.1% 700.744 693.200 7.544 1.1% 700.744 693.200 7.544 1.1% 700.744 693.200 7.544 1.1% 700.744 693.200 7.544 1.1% 700.744 693.200 7.544 1.1% 700.744									
Sales and Use									
Non-Motor Vehicle 588,967 583,400 5,567 1,0% 588,967 583,400 5,567 1,0% Motor Vehicle 111,778 109,800 1,978 1,8% 111,778 109,800 1,978 1,8% 111,778 109,800 1,978 1,8% 111,778 109,800 1,978 1,8% 111,678 109,800 1,978 1,8% 111,678 109,800 1,978 1,8% 116,629 16,900 729 4,3% 17,629 16,900 729 4,3% 116,629 16,900 729 4,3% 116,629 16,900 729 4,3% 116,629 16,900 729 4,3% 116,629 16,900 12,436 12,300 136 1,1% 12,436 12,300 136 1,1% 12,436 12,300 136 1,1% 12,436 12,300 136 1,1% 12,436 12,300 136 1,1% 12,436 12,300 144 468,000 (3,296) -0,7% 444,704 468,000 (3,296) -0,7% 444,704 468,000 (3,296) -0,7% 444,704 448,000 (3,296) -0,7% 444,704 448,000 (3,296) -0,7% 444,704 448,000 (3,296) -0,7% 444,704 448,000 (3,296) -0,7% 444,704 448,000 (3,296) -0,7% 444,704 448,000 (3,296) -0,7% 444,061 444,100 (3,439) -0,8% 440,661 444,100 (3,439) -0,8% 440,661 444,100 (3,439) -0,8% 440,661 444,100 (3,439) -0,8% 440,661 444,100 (3,439) -0,8% 440,661 444,100 (3,439) -0,8% 440,661 444,100 (3,439) -0,8% 440,661 444,100 (3,439) -0,8% 440,661 444,100 (3,439) -0,8% 440,661 444,100 (3,439) -0,8% 440,661 444,100 (3,439) -0,8% 440,661 444,100 (3,439) -0,8% 440,661 444,100 (3,439) -0,8% 440,661 444,100 (3,439) -0,8% 440,661 444,100 (3,439) -0,8% 440,661 444,100 440,66%									
Motor Vehicle									
Cigarette		,							
Malt Beverage 2,537 2,500 37 1,5% 2,537 2,500 37 1,5% Liquor 12,436 12,300 136 1,1% 12,436 12,300 136 1,1% TOTAL - Other Taxes 568.844 568.100 (2,256) -0.4% 568.844 568.100 (2,250) -0.0% Personal Income 464.704 468.000 (3,296) -0.7% 464.704 468.000 (3,296) -0.7% Withholding 24,044 23,900 144 0.6% 24,044 23,900 144 0.6% Realty Transfer 43,828 43,800 28 0.1% 43,828 43,800 28 0.1% Inheritance 57,152 56,100 1,052 1.9% 57,152 56,100 1,052 1.9% Minor and Repealed 160 200 40 -20.0% 160 200 40 -20.0% TOTAL - NONTAX REVENUE 13,256 18,500 (5,244) -28.3% 13,256									
Liquor 12,436 12,300 136 1.1% 12,436 12,300 136 1.1% 12,436 12,300 136 1.1% 12,436 12,300 136 1.1% 12,436 12,300 136 1.1% 12,436 12,300 136 1.1% 12,436 12,300 136 1.1% 12,436 12,300 136 1.1% 12,436 12,300 136 1.1% 12,436 12,300 1									
TOTAL - Other Taxes 565.844 568.100 (2.256) -0.4% 565.844 568.100 (2.256) -0.4% Personal Income 464.704 468.000 (3.296) -0.7% 464.704 468.000 (3.296) -0.7% Withholding 440,661 444,100 (3,439) -0.8% 440,661 444,100 (3,439) -0.8% Non-Withholding 24,044 23,900 144 0.6% 24,044 23,900 144 0.6% Realty Transfer 43,828 43,800 28 0.1% 43,828 43,800 28 0.1% Inheritance 57,152 56,100 1,052 1,9% 160 200 (40) -20.0% Minor and Repealed 160 200 (40) -20.0% 160 200 (40) -20.0% TOTAL - NONTAX REVENUE 13,256 18,500 0 0 0 0 0 Licenses, Fees & Misc. Total 10,469 16,000 (5,531) -34,6% Licenses, Fees & Misc. Total 10,469 16,000 (5,531) -34,6% Licenses, Fees & Misc. Total 10,469 16,000 (5,531) -34,6% Licenses, Interest Total 2,788 2,500 288 11,5% 1,5% Fines, Penalties & Interest Total 2,788 2,300 288 11,5% 2,788 2,500 288 11,5% Fines, Penalties & Interest Total 2,788 2,300 2,3	e e								
Personal Income 464,704 468,000 (3.296) -0.7% 464,061 446,000 (3.296) -0.7% Withholding 444,661 444,100 (3.439) -0.8% 440,661 444,100 (3.439) -0.8% 440,661 444,100 (3.439) -0.8% 440,661 444,100 (3.439) -0.8% 440,661 444,100 (3.439) -0.8% 440,661 444,100 (3.439) -0.8% 440,661 444,100 (3.439) -0.8% 440,661 444,100 (3.439) -0.8% 440,661 444,100 (3.439) -0.8% 440,661 444,100 (3.439) -0.8% 440,661 444,100 (3.439) -0.8% 440,661 444,100 (3.439) -0.8% 43,828 43,800 28 0.1% 1.60 1	•	· ·							
Withholding 440,661 444,100 (3,439) -0.8% 440,661 444,100 (3,439) -0.8% Non-Withholding 24,044 23,900 144 0.6% 24,044 23,900 144 0.6% Realty Transfer 43,828 43,800 28 0.1% 43,828 43,800 28 0.1% Inheritance 57,152 56,100 1,052 1.9% 57,152 56,100 1,052 1.9% Minor and Repealed 160 200 (40) -20.0% 160 200 (40) -20.0% TOTAL - NONTAX REVENUE 13.256 18.500 (52,44) -28.3% 13.256 18.500 (52,44) -28.3% 18.500 (52,44) -28.3% 16.000 0 <td></td> <td></td> <td></td> <td></td> <td></td> <td></td> <td></td> <td></td> <td></td>									
Non-Withholding									
Realty Transfer 43,828 43,800 28 0.1% 43,828 43,800 28 0.1% Inheritance 57,152 56,100 1,052 1.9% 57,152 56,100 1,052 1.9% Minor and Repealed 160 200 (40) -20.0% 160 200 (40) -20.0% TOTAL - NONTAX REVENUE 13,256 18,500 (5,244) -28,3% 13,256 18,500 (5,244) -28,3% Liquor Store Profits 0	Č								
Inheritance									
Minor and Repealed 160 200 (40) -20.0% 160 200 (40) -20.0% TOTAL - NONTAX REVENUE 13,256 18,500 (5,244) -28.3% 13,256 18,500 (5,244) -28.3% Liquor Store Profits 0	-								
TOTAL - NONTAX REVENUE 13.256 18.500 (5.244) -28.3% 13.256 18.500 (5.244) -28.3% Liquor Store Profits 0 </td <td></td> <td>,</td> <td></td> <td></td> <td></td> <td></td> <td></td> <td></td> <td></td>		,							
Liquor Store Profits 0	•			` /				` '	
Licenses, Fees & Misc. Total 10,469 16,000 (5,531) -34.6% 10,469 16,000 (5,531) -34.6% Licenses and Fees 6,044 5,800 244 4.2% 6,044 5,800 244 4.2% Miscellaneous 4,424 10,200 (5,776) -56.6% 4,424 10,200 (5,776) -56.6% Fines, Penalties & Interest Total 2,788 2,500 288 11.5% 2,788 2,500 288 11.5% FP&I On Taxes 2,379 2,400 (21) -0.9% 2,379 2,400 (21) -0.9% FP&I Other 408 100 308 308.2% 408 100 308 308.2% TOTAL - MOTOR LICENSE FUND 229.628 230.910 (1.282) -0.6% 229.628 230.910 (1.282) -0.6% TOTAL - Liquid Fuels Taxes 153.455 156.490 (3.035) -1.9% 152,718 155,900 (3,182) -2.0% 152,718 155,900 (3,182)					<u>-28.3%</u>				<u>-28.3%</u>
Licenses and Fees 6,044 5,800 244 4.2% 6,044 5,800 244 4.2% Miscellaneous 4,424 10,200 (5,776) -56.6% 4,424 10,200 (5,776) -56.6% Fines, Penalties & Interest Total 2,788 2,500 288 11.5% 2,788 2,500 288 11.5% FP&I On Taxes 2,379 2,400 (21) -0.9% 2,379 2,400 (21) -0.9% FP&I Other 408 100 308 308.2% 408 100 308 308.2% TOTAL - MOTOR LICENSE FUND 229.628 230.910 (1.282) -0.6% 229.628 230.910 (1.282) -0.6% TOTAL - Liquid Fuels Taxes 153.455 156.490 (3.035) -1.9% 153.455 156.490 (3.035) -1.9% Liquid Fuels 152,718 155,900 (3,182) -2.0% 152,718 155,900 (3,182) -2.0% Fuels 20 20		•	•	O .	-34 6%	•	•	•	-34 6%
Miscellaneous 4,424 10,200 (5,776) -56.6% 4,424 10,200 (5,776) -56.6% Fines, Penalties & Interest Total 2,788 2,500 288 11.5% 2,788 2,500 288 11.5% FP&I On Taxes 2,379 2,400 (21) -0.9% 2,379 2,400 (21) -0.9% FP&I Other 408 100 308 308.2% 408 100 308 308.2% TOTAL - MOTOR LICENSE FUND 229.628 230.910 (1.282) -0.6% 229.628 230.910 (1.282) -0.6% TOTAL - Liquid Fuels Taxes 153.455 156.490 (3.035) -1.9% 153.455 156.490 (3.035) -1.9% Liquid Fuels 152,718 155,900 (3,182) -2.0% 152,718 155,900 (3,182) -2.0% Fuels 20 20 (0) -1.0% 20 20 (0) -1.0% Motor Carrieris/IFTA 603 460 143									
Fines, Penalties & Interest Total 2,788 2,500 288 11.5% FP&I On Taxes 2,379 2,400 (21) -0.9% 2,379 2,400 (21) -0.9% FP&I Other 408 100 308 308.2% 408 100 308 308.2% TOTAL - MOTOR LICENSE FUND 229.628 230.910 (1.282) -0.6% 229.628 230.910 (1.282) -0.6% TOTAL - Liquid Fuels Taxes 153.455 156.490 (3.035) -1.9% 153.455 156.490 (3.035) -1.9% Liquid Fuels 152,718 155,900 (3,182) -2.0% 152,718 155,900 (3,182) -2.0% Fuels 20 20 (0) -1.0% 20 20 (0) -1.0% Motor Carriers/IFTA 603 460 143 31.2% 603 460 143 31.2% Alternative Fuels 100 100 (0) -0.3% 100 100 (0) -									
FP&I On Taxes 2,379 2,400 (21) -0.9% 2,379 2,400 (21) -0.9% FP&I Other 408 100 308 308.2% 408 100 308 308.2% TOTAL - MOTOR LICENSE FUND 229.628 230.910 (1.282) -0.6% 229.628 230.910 (1.282) -0.6% TOTAL - Liquid Fuels Taxes 153.455 156.490 (3.035) -1.9% 153.455 156.490 (3.035) -1.9% Liquid Fuels 152,718 155,900 (3,182) -2.0% 152,718 155,900 (3,182) -2.0% Fuels 20 20 (0) -1.0% 20 20 (0) -1.0% Motor Carriers/IFTA 603 460 143 31.2% 603 460 143 31.2% Alternative Fuels 100 100 (0) -0.3% 100 100 (0) -0.3% Oil Company Franchise 14 10 4 40.5% <t< td=""><td></td><td></td><td></td><td></td><td></td><td></td><td></td><td></td><td></td></t<>									
FP&I Other 408 100 308 308.2% 408 100 308 308.2% TOTAL - MOTOR LICENSE FUND 229.628 230.910 (1.282) -0.6% 229.628 230.910 (1.282) -0.6% TOTAL - Liquid Fuels Taxes 153.455 156.490 (3.035) -1.9% 153.455 156.490 (3.035) -1.9% Liquid Fuels 152,718 155,900 (3,182) -2.0% 152,718 155,900 (3,182) -2.0% Fuels 20 20 (0) -1.0% 20 20 (0) -1.0% Motor Carriers/IFTA 603 460 143 31.2% 603 460 143 31.2% Alternative Fuels 100 100 (0) -0.3% 100 100 (0) -0.3% Oil Company Franchise 14 10 4 40.5% 14 10 4 40.5% TOTAL - Licenses and Fees 70.575 65.870 4.705 7.1% 70.575	· · · · · · · · · · · · · · · · · · ·								
TOTAL - Liquid Fuels Taxes 153,455 156,490 (3,035) -1.9% 153,455 156,490 (3,035) -1.9% Liquid Fuels 152,718 155,900 (3,182) -2.0% 152,718 155,900 (3,182) -2.0% Fuels 20 20 (0) -1.0% 20 20 (0) -1.0% Motor Carriers/IFTA 603 460 143 31.2% 603 460 143 31.2% Alternative Fuels 100 100 (0) -0.3% 100 100 (0) -0.3% Oil Company Franchise 14 10 4 40.5% 14 10 4 40.5% TOTAL - Licenses and Fees 70.575 65.870 4.705 7.1% 70.575 65.870 4.705 7.1%									
TOTAL - Liquid Fuels Taxes 153,455 156,490 (3,035) -1.9% 153,455 156,490 (3,035) -1.9% Liquid Fuels 152,718 155,900 (3,182) -2.0% 152,718 155,900 (3,182) -2.0% Fuels 20 20 (0) -1.0% 20 20 (0) -1.0% Motor Carriers/IFTA 603 460 143 31.2% 603 460 143 31.2% Alternative Fuels 100 100 (0) -0.3% 100 100 (0) -0.3% Oil Company Franchise 14 10 4 40.5% 14 10 4 40.5% TOTAL - Licenses and Fees 70.575 65.870 4.705 7.1% 70.575 65.870 4.705 7.1%	TOTAL - MOTOR LICENSE FUND	229,628	230,910	(1,282)	-0.6%	229,628	230.910	(1,282)	-0.6%
Liquid Fuels 152,718 155,900 (3,182) -2.0% 152,718 155,900 (3,182) -2.0% Fuels 20 20 (0) -1.0% 20 20 (0) -1.0% Motor Carriers/IFTA 603 460 143 31.2% 603 460 143 31.2% Alternative Fuels 100 100 (0) -0.3% 100 100 (0) -0.3% Oil Company Franchise 14 10 4 40.5% 14 10 4 40.5% TOTAL - Licenses and Fees 70.575 65.870 4.705 7.1% 70.575 65.870 4.705 7.1%					<u></u>		· 	· 	·
Fuels 20 20 (0) -1.0% 20 20 (0) -1.0% Motor Carriers/IFTA 603 460 143 31.2% 603 460 143 31.2% Alternative Fuels 100 100 (0) -0.3% 100 100 (0) -0.3% Oil Company Franchise 14 10 4 40.5% 14 10 4 40.5% TOTAL - Licenses and Fees 70.575 65.870 4.705 7.1% 70.575 65.870 4.705 7.1%									
Motor Carriers/IFTA 603 460 143 31.2% Alternative Fuels 100 100 (0) -0.3% 100 100 (0) -0.3% Oil Company Franchise 14 10 4 40.5% 14 10 4 40.5% TOTAL - Licenses and Fees 70.575 65.870 4.705 7.1% 70.575 65.870 4.705 7.1%									
Alternative Fuels 100 100 (0) -0.3% 100 100 (0) -0.3% Oil Company Franchise 14 10 4 40.5% 14 10 4 40.5% TOTAL - Licenses and Fees 70.575 65.870 4.705 7.1% 70.575 65.870 4.705 7.1%									
Oil Company Franchise 14 10 4 40.5% 14 10 4 40.5% TOTAL - Licenses and Fees 70.575 65.870 4.705 7.1% 70.575 65.870 4.705 7.1%									
TOTAL - Licenses and Fees 70.575 65.870 4.705 7.1% 70.575 65.870 4.705 7.1%								1.7	
	* *			<u>4,705</u>				<u>4,705</u>	
TOTAL - Other Motor Receipts 5.599 8.550 (2.951) -34.5% 5.599 8.550 (2.951) -34.5%	<u> </u>								

Fiscal Year 2002-03 General Fund Monthly Distribution (Thousands \$)

Revenue Sources	<u>Jul-02</u>	<u>Aug-02</u>	<u>Sep-02</u>	Oct-02	<u>Nov-02</u>	<u>Dec-02</u>	<u>Jan-03</u>	<u>Feb-03</u>	<u>Mar-03</u>	<u>Apr-03</u>	<u>May-03</u>	<u>Jun-03</u>
TOTAL - GENERAL FUND	<u>1,449,800</u>	1,398,900	1,902,800	<u>1,619,400</u>	1,369,200	<u>1,714,800</u>	1,867,400	1,380,700	2,944,900	2,563,100	<u>1,561,100</u>	2,040,000
TOTAL - TAX REVENUE	1,431,300	1,366,800	<u>1,886,100</u>	<u>1,505,900</u>	1,345,700	<u>1,695,400</u>	1,817,500	1,344,000	<u>2,901,200</u>	2,374,400	1,442,500	<u>1,899,700</u>
TOTAL - Corp. Taxes	138,300	47,100	409,300	148,700	<u>58,600</u>	<u>379,700</u>	<u>101,400</u>	<u>57,700</u>	1,637,100	489,300	80,800	<u>376,200</u>
Accelerated Deposits												
Corporate Net Inc.	88,600	28,200	235,600	91,000	36,100	219,100	59,900	26,500	254,800	281,500	37,100	239,400
Capital Stock & Fr.	36,400	16,600	158,300	56,100	20,200	155,300	36,200	12,900	159,100	140,900	26,600	138,000
Select Bus. Total	13,300	2,300	<u>15,400</u>	<u>1,600</u>	2,300	<u>5,300</u>	<u>5,300</u>	18,300	1,223,200	66,900	17,100	(1,200)
Util. Gross Rec.	11,500	100	100	100	100	100	100	2,000	775,100	1,100	(21,800)	100
Util. Property	0	0	9,800	(1,800)	0	0	0	0	0	0	35,500	(1,600)
Insurance Prem.	1,300	1,600	1,100	900	1,500	1,200	4,100	15,200	241,400	59,300	2,500	(4,100)
Financial Inst.	200	300	3,600	1,200	400	3,200	500	700	204,400	2,500	500	3,300
Other	300	300	800	1,200	300	800	600	400	2,300	4,000	400	1,100
TOTAL - Consumption Taxes	724,900	715,400	709,800	<u>761,800</u>	682,900	706,400	<u>819,600</u>	623,100	630,200	745,000	716,500	740,200
Sales and Use	693,200	621,200	618,500	654,400	597,600	600,500	745,700	537,900	550,000	645,400	623,700	643,600
Non-Motor	583,400	513,200	510,300	552,800	513,300	519,100	664,100	462,000	448,700	540,900	521,700	532,000
Motor Vehicle	109,800	108,000	108,200	101,600	84,300	81,400	81,600	75,900	101,300	104,500	102,000	111,600
Cigarette	16,900	79,900	77,100	93,200	70,700	74,600	49,700	70,800	66,700	72,700	77,600	81,000
Malt Beverage	2,500	2,300	2,300	2,000	2,100	2,100	1,900	2,000	1,800	2,000	2,300	2,400
Liquor	12,300	12,000	11,900	12,200	12,500	29,200	22,300	12,400	11,700	24,900	12,900	13,200
TOTAL - Other Taxes	<u>568,100</u>	604,300	<u>767,000</u>	<u>595,400</u>	604,200	609,300	896,500	663,200	633,900	<u>1,140,100</u>	645,200	783,300
Personal Income	468,000	510,300	679,900	<u>499,700</u>	524,400	514,100	807,800	586,000	541,200	1,043,500	544,200	676,700
Withholding	444,100	481,800	471,200	450,800	511,000	464,700	513,200	561,900	480,900	456,300	493,500	493,200
Non-Withholding	23,900	28,500	208,700	48,900	13,400	49,400	294,600	24,100	60,300	587,200	50,700	183,500
Realty Transfer	43,800	29,500	26,400	27,400	22,400	26,800	23,500	19,700	22,500	25,100	26,500	28,800
Inheritance	56,100	64,300	60,700	68,100	57,400	68,400	65,000	57,500	70,200	71,300	74,500	72,200
Minor and Repealed	200	200	0	200	0	0	200	0	0	200	0	5,600
TOTAL - NONTAX REVENUE	18,500	<u>32,100</u>	<u>16,700</u>	113,500	23,500	<u>19,400</u>	49,900	<u>36,700</u>	43,700	188,700	118,600	140,300
Liquor Store Profits	0	0	0	0	0	0	0	0	0	30,000	30,000	95,000
Lic. Fees & Misc.	16,000	30,100	15,000	111,700	20,200	16,700	<u>48,000</u>	34,500	41,500	<u>156,400</u>	86,300	42,600
Lic. and Fees	5,800	8,000	5,400	6,600	6,400	6,200	17,300	6,100	7,400	32,100	7,600	27,800
Miscellaneous	10,200	22,100	9,600	105,100	13,800	10,500	30,700	28,400	34,100	124,300	78,700	14,800
Fines, Pens & Int.	2,500	2,000	1,700	<u>1,800</u>	3,300	2,700	<u>1,900</u>	<u>2,200</u>	<u>2,200</u>	<u>2,300</u>	<u>2,300</u>	2,700
F. P & I On Taxes	2,400	1,800	1,600	1,600	3,200	2,600	1,800	2,000	1,900	2,300	2,200	2,600
F. P & I Other	100	200	100	200	100	100	100	200	300	0	100	100

Fiscal Year 2002-03 General Fund Cumulative Monthly Distribution (Thousands \$)

Revenue Sources	<u>Jul-02</u>	<u>Aug-02</u>	<u>Sep-02</u>	Oct-02	<u>Nov-02</u>	<u>Dec-02</u>	<u>Jan-03</u>	<u>Feb-03</u>	<u>Mar-03</u>	<u>Apr-03</u>	<u>May-03</u>	<u>Jun-03</u>
TOTAL - GENERAL FUND	1,449,800	2,848,700	4,751,500	<u>6,370,900</u>	7,740,100	<u>9,454,900</u>	11,322,300	12,703,000	15,647,900	18,211,000	19,772,100	21,812,100
TOTAL - TAX REVENUE	1,431,300	2,798,100	4,684,200	6,190,100	7,535,800	9,231,200	11,048,700	12,392,700	15,293,900	<u>17,668,300</u>	<u>19,110,800</u>	21,010,500
TOTAL - Corp. Taxes	138,300	185,400	594,700	743,400	802,000	1,181,700	1,283,100	1,340,800	2,977,900	3,467,200	3,548,000	3,924,200
Accelerated Deposits												
Corporate Net Inc.	88,600	116,800	352,400	443,400	479,500	698,600	758,500	785,000	1,039,800	1,321,300	1,358,400	1,597,800
Capital Stock & Fr.	36,400	53,000	211,300	267,400	287,600	442,900	479,100	492,000	651,100	792,000	818,600	956,600
Select Bus. Total	13,300	<u>15,600</u>	31,000	32,600	34,900	<u>40,200</u>	45,500	63,800	1,287,000	1,353,900	1,371,000	1,369,800
Util. Gross Rec.	11,500	11,600	11,700	11,800	11,900	12,000	12,100	14,100	789,200	790,300	768,500	768,600
Util. Property	0	0	9,800	8,000	8,000	8,000	8,000	8,000	8,000	8,000	43,500	41,900
Insurance Prem.	1,300	2,900	4,000	4,900	6,400	7,600	11,700	26,900	268,300	327,600	330,100	326,000
Financial Inst.	200	500	4,100	5,300	5,700	8,900	9,400	10,100	214,500	217,000	217,500	220,800
Other	300	600	1,400	2,600	2,900	3,700	4,300	4,700	7,000	11,000	11,400	12,500
TOTAL - Consumption Taxes	<u>724,900</u>	1,440,300	2,150,100	2,911,900	3,594,800	4,301,200	<u>5,120,800</u>	5,743,900	6,374,100	7,119,100	7,835,600	8,575,800
Sales and Use	693,200	1,314,400	1,932,900	2,587,300	3,184,900	3,785,400	4,531,100	5,069,000	5,619,000	6,264,400	6,888,100	7,531,700
Non-Motor	583,400	1,096,600	1,606,900	2,159,700	2,673,000	3,192,100	3,856,200	4,318,200	4,766,900	5,307,800	5,829,500	6,361,500
Motor Vehicle	109,800	217,800	326,000	427,600	511,900	593,300	674,900	750,800	852,100	956,600	1,058,600	1,170,200
Cigarette	16,900	96,800	173,900	267,100	337,800	412,400	462,100	532,900	599,600	672,300	749,900	830,900
Malt Beverage	2,500	4,800	7,100	9,100	11,200	13,300	15,200	17,200	19,000	21,000	23,300	25,700
Liquor	12,300	24,300	36,200	48,400	60,900	90,100	112,400	124,800	136,500	161,400	174,300	187,500
TOTAL - Other Taxes	<u>568,100</u>	1,172,400	1,939,400	2,534,800	3,139,000	3,748,300	4,644,800	5,308,000	<u>5,941,900</u>	7,082,000	7,727,200	8,510,500
Personal Income	468,000	978,300	1,658,200	2,157,900	2,682,300	3,196,400	4,004,200	4,590,200	5,131,400	6,174,900	6,719,100	7,395,800
Withholding	444,100	925,900	1,397,100	1,847,900	2,358,900	2,823,600	3,336,800	3,898,700	4,379,600	4,835,900	5,329,400	5,822,600
Non-Withholding	23,900	52,400	261,100	310,000	323,400	372,800	667,400	691,500	751,800	1,339,000	1,389,700	1,573,200
Realty Transfer	43,800	73,300	99,700	127,100	149,500	176,300	199,800	219,500	242,000	267,100	293,600	322,400
Inheritance	56,100	120,400	181,100	249,200	306,600	375,000	440,000	497,500	567,700	639,000	713,500	785,700
Minor and Repealed	200	400	400	600	600	600	800	800	800	1,000	1,000	6,600
TOTAL - NONTAX REVENUE	18,500	50,600	<u>67,300</u>	180,800	204,300	223,700	273,600	310,300	354,000	542,700	661,300	801,600
Liquor Store Profits	0	0	0	0	0	0	0	0	0	30,000	60,000	155,000
Lic. Fees & Misc.	<u>16,000</u>	46,100	61,100	172,800	193,000	209,700	<u>257,700</u>	<u>292,200</u>	333,700	<u>490,100</u>	576,400	619,000
Lic. and Fees	5,800	13,800	19,200	25,800	32,200	38,400	55,700	61,800	69,200	101,300	108,900	136,700
Miscellaneous	10,200	32,300	41,900	147,000	160,800	171,300	202,000	230,400	264,500	388,800	467,500	482,300
Fines, Pens & Int.	<u>2,500</u>	<u>4,500</u>	<u>6,200</u>	<u>8,000</u>	11,300	14,000	<u>15,900</u>	<u>18,100</u>	20,300	22,600	24,900	<u>27,600</u>
F. P & I On Taxes	2,400	4,200	5,800	7,400	10,600	13,200	15,000	17,000	18,900	21,200	23,400	26,000
F. P & I Other	100	300	400	600	700	800	900	1,100	1,400	1,400	1,500	1,600

Fiscal Year 2002-03 Motor License Fund Monthly Distribution (Thousands \$)

Revenue Sources	<u>Jul-02</u>	<u>Aug-02</u>	Sep-02	Oct-02	<u>Nov-02</u>	<u>Dec-02</u>	<u>Jan-03</u>	<u>Feb-03</u>	<u>Mar-03</u>	<u>Apr-03</u>	<u>May-03</u>	<u>Jun-03</u>
TOTAL - MOTOR LICENSE FUND	<u>230,910</u>	182,790	<u>159,530</u>	<u>161,310</u>	<u>161,260</u>	156,280	<u>161,460</u>	146,740	<u>166,230</u>	<u>180,220</u>	213,260	<u>109,310</u>
TOTAL - Liquid Fuels Taxes	156,490	105,390	92,220	86,520	<u>101,860</u>	94,330	94,860	79,640	81,820	90,000	102,710	26,360
Liquid Fuels	155,900	64,500	43,300	43,200	58,300	49,800	56,000	31,500	42,100	50,500	67,200	(67,300)
Fuels	20	11,350	13,330	12,120	12,040	13,040	10,140	14,490	11,550	11,170	10,500	27,750
Motor Carriers/IFTA	460	3,480	2,620	1,630	4,390	3,370	950	2,900	2,800	1,160	1,940	2,350
Alternative Fuels	100	60	70	70	30	30	70	50	70	70	70	60
Oil Company Franchise	10	26,000	32,900	29,500	27,100	28,090	27,700	30,700	25,300	27,100	23,000	63,500
TOTAL - Licenses & Fees	65,870	<u>67,980</u>	<u>59,920</u>	<u>65,870</u>	51,350	<u>55,620</u>	<u>59,810</u>	58,000	<u>74,210</u>	80,220	102,980	<u>87,870</u>
Special Hauling Permits	1,510	1,550	1,410	2,000	1,660	1,410	1,580	1,050	1,530	1,390	1,170	1,840
Registrations Other States - IRP	4,170	4,010	4,360	3,820	1,370	5,670	5,520	4,410	6,800	5,810	14,000	9,460
Operators Licenses	4,550	4,530	4,300	4,180	3,830	4,550	4,230	3,710	4,860	4,680	4,500	4,780
Vehicle Registrations & Titling	52,810	55,600	48,020	53,140	41,720	42,180	46,220	46,470	57,800	65,950	80,970	69,420
Miscellaneous Collections	2,830	2,290	1,830	2,730	2,770	1,810	2,260	2,360	3,220	2,390	2,340	2,370
TOTAL - Other Motor Receipts	<u>8,550</u>	9,420	<u>7,390</u>	8,920	<u>8,050</u>	6,330	<u>6,790</u>	<u>9,100</u>	10,200	10,000	<u>7,570</u>	(4,920)
Gross Receipts	0	10	0	0	0	0	0	0	0	0	0	0
Vehicle Code Fines	3,560	4,630	2,850	3,630	3,410	2,700	3,070	4,160	4,950	4,350	3,010	(10,420)
Miscellaneous - Treasury	2,510	2,940	2,720	2,640	2,670	2,530	2,610	2,800	2,660	3,020	2,470	2,920
Miscellaneous - Transportation	2,120	1,830	1,570	2,920	1,920	1,790	1,590	1,800	2,250	2,280	2,010	2,120
Miscellaneous - General Services	20	20	50	70	10	20	30	10	10	10	40	10
Miscellaneous - Revenue	0	0	0	0	0	0	0	0	0	0	0	0
Vehicle Code Fines - Clearing Acct	340	(10)	200	(340)	40	(710)	(510)	330	330	340	40	450

Fiscal Year 2002-03 Motor License Fund Cumulative Monthly Distribution (Thousands \$)

Revenue Sources	<u>Jul-02</u>	Aug-02	Sep-02	Oct-02	<u>Nov-02</u>	<u>Dec-02</u>	<u>Jan-03</u>	<u>Feb-03</u>	<u>Mar-03</u>	<u>Apr-03</u>	<u>May-03</u>	<u>Jun-03</u>
TOTAL - MOTOR LICENSE FUND	230,910	413,700	<u>573,230</u>	<u>734,540</u>	<u>895,800</u>	1,052,080	<u>1,213,540</u>	1,360,280	<u>1,526,510</u>	1,706,730	<u>1,919,990</u>	2,029,300
TOTAL - Liquid Fuels Taxes	<u>156,490</u>	261,880	354,100	440,620	542,480	636,810	<u>731,670</u>	811,310	893,130	983,130	1,085,840	1,112,200
Liquid Fuels	155,900	220,400	263,700	306,900	365,200	415,000	471,000	502,500	544,600	595,100	662,300	595,000
Fuels	20	11,370	24,700	36,820	48,860	61,900	72,040	86,530	98,080	109,250	119,750	147,500
Motor Carriers/IFTA	460	3,940	6,560	8,190	12,580	15,950	16,900	19,800	22,600	23,760	25,700	28,050
Alternative Fuels	100	160	230	300	330	360	430	480	550	620	690	750
Oil Company Franchise	10	26,010	58,910	88,410	115,510	143,600	171,300	202,000	227,300	254,400	277,400	340,900
TOTAL - Licenses & Fees	<u>65,870</u>	133,850	<u>193,770</u>	<u>259,640</u>	310,990	<u>366,610</u>	426,420	484,420	<u>558,630</u>	638,850	741,830	<u>829,700</u>
Special Hauling Permits	1,510	3,060	4,470	6,470	8,130	9,540	11,120	12,170	13,700	15,090	16,260	18,100
Registrations Other States - IRP	4,170	8,180	12,540	16,360	17,730	23,400	28,920	33,330	40,130	45,940	59,940	69,400
Operators Licenses	4,550	9,080	13,380	17,560	21,390	25,940	30,170	33,880	38,740	43,420	47,920	52,700
Vehicle Registrations & Titling	52,810	108,410	156,430	209,570	251,290	293,470	339,690	386,160	443,960	509,910	590,880	660,300
Miscellaneous Collections	2,830	5,120	6,950	9,680	12,450	14,260	16,520	18,880	22,100	24,490	26,830	29,200
TOTAL - Other Motor Receipts	8,550	<u>17,970</u>	<u>25,360</u>	34,280	42,330	48,660	<u>55,450</u>	64,550	74,750	84,750	92,320	<u>87,400</u>
Gross Receipts	0	10	10	10	10	10	10	10	10	10	10	10
Vehicle Code Fines	3,560	8,190	11,040	14,670	18,080	20,780	23,850	28,010	32,960	37,310	40,320	29,900
Miscellaneous - Treasury	2,510	5,450	8,170	10,810	13,480	16,010	18,620	21,420	24,080	27,100	29,570	32,490
Miscellaneous - Transportation	2,120	3,950	5,520	8,440	10,360	12,150	13,740	15,540	17,790	20,070	22,080	24,200
Miscellaneous - General Services	20	40	90	160	170	190	220	230	240	250	290	300
Miscellaneous - Revenue	0	0	0	0	0	0	0	0	0	0	0	0
Vehicle Code Fines - Clearing Acct	340	330	530	190	230	(480)	(990)	(660)	(330)	10	50	500