

Monthly Revenue Report April 2005

General Fund

General Fund collections of \$3,089.9 million for the month of April were \$230.3 million, or 8.1%, above the official estimate. Fiscal year 2004-05 collections of \$20,491.1 million are above the official estimate by \$374.0 million, or 1.9%.

- Total Corporation Tax collections of \$600.4 million for the month of April were \$40.7 million, or 7.3%, above the official estimate. Year-to-date collections are \$26.5 million, or 0.6%, above estimate.
- April Sales and Use Tax (SUT) collections of \$695.8 million were \$20.2 million, or 3.0%, above estimate. Year-to-date collections are \$41.3 million, or 0.6%, above estimate. This overage is due entirely to Non-Motor Vehicle SUT collections.
- Total Personal Income Tax (PIT) collections of \$1,478.2 million for the month were \$118.9 million, or 8.7%, above the official estimate. This overage is largely the result of higher than anticipated annual payments, which exceeded estimate by \$92.8 million in April. Year-to-date collections are \$211.8 million, or 3.0%, above estimate.
- Realty Transfer Tax (RTT) revenues of \$36.8 million were \$7.5 million, or 25.7%, above estimate in April. Year-to-date collections are \$65.1 million, or 20.2%, above estimate
- Total Inheritance Tax collections of \$66.2 million for April were \$2.7 million, or 4.2%, above estimate. Year-to-date collections are \$50.5 million, or 8.0%, below estimate.
- Other tax revenue including Cigarette, Malt Beverage, Liquor, and other miscellaneous tax collections totaled \$80.2 million for April.
- Nontax revenue collections of \$132.3 million exceeded the monthly estimate by \$48.7 million due to larger than anticipated Escheat collections. Year-to-date revenues are \$113.5 million above the official estimate.

Motor License Fund

Motor License Fund collections of \$221.3 million in April were \$32.7 million, or 17.4%, above the official estimate. Year-to-date collections total \$1,848.3 million and are \$84.5 million, or 4.8%, above the official estimate.

• Liquid Fuels Taxes of \$112.2 million for the month of April were \$10.7 million, or 10.6%, above estimate. Year-to-date collections are \$13.8 million, or 1.3%, above estimate.

Direct address changes, requests for inclusion on the mailing list, and any other inquiries to the Pennsylvania Department of Revenue, Bureau of Research, 1147 Strawberry Square, Harrisburg, PA 17128–1100 (717) 787–6300 FAX (717) 787–6738. Web site: www.revenue.state.pa.us

Revenue Receipts for Selected Special Funds

(\$ thousands)

	April	April	April	YTD	YTD	YTD
Fund Name	<u>2005</u>	<u>2004</u>	<u>2003</u>	<u>2004-05</u>	<u>2003-04</u>	<u>2002-03</u>
Lottery ¹	105,764	87,851	99,603	974,072	975,402	897,608
Public Transportation Assistance	27,065	10,130	11,741	161,276	141,687	129,965
Game	(402)	(619)	1,947	53,027	41,864	45,632
Fish	4,599	3,597	4,091	13,662	13,026	12,562
Racing	5,267	4,189	4,323	14,134	13,643	13,602
Banking	502	492	522	13,422	13,588	12,312
Fire Insurance	49,230	71,568	61,304	54,788	74,800	67,625
Municipal Pension	190,399	164,821	145,904	209,064	179,881	152,776
Highway/Bridge ²	9,109	7,111	7,259	66,028	60,566	61,070

¹ Excludes field paid prizes, commissions, and expenses. ² Restricted receipts account within the Motor License Fund.

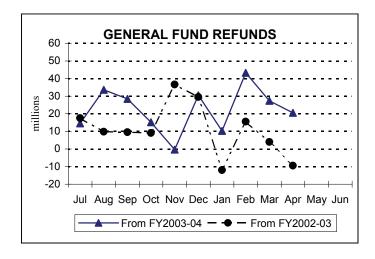
Refunds of Taxes¹

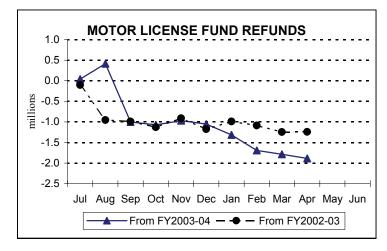
(\$ thousands)

	April <u>2005</u>	April <u>2004</u>	April <u>2003</u>	YTD 2004-05	YTD 2003-04	YTD 2002-03
General Fund:	95,145	102,022	108,594	846,076	825,556	855,518
Corporation Taxes	18,277	30,133	40,410	365,320	362,521	427,659
Sales and Use Tax	8,331	11,125	3,696	73,671	86,487	62,715
Employer Tax	589	467	451	6,187	7,571	8,944
Personal Income Tax	66,632	58,569	62,743	382,446	335,621	339,137
Miscellaneous	1,317	1,729	1,294	18,452	33,355	17,064
Motor License Fund:	<u>230</u>	<u>331</u>	<u>227</u>	<u>5,319</u>	<u>7,205</u>	6,559

¹ Refund numbers reflect amounts recorded by the Department of Revenue in the executive authorizations for refunds.

Comparison of Cumulative Tax Refunds

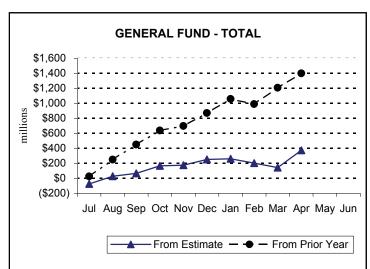


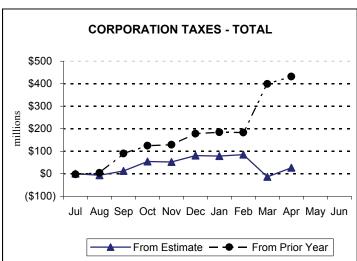


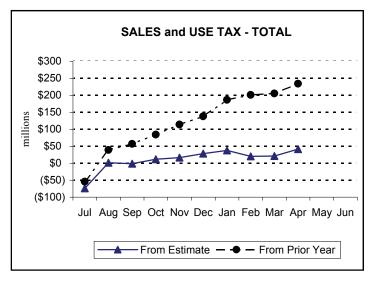
GENERAL FUND

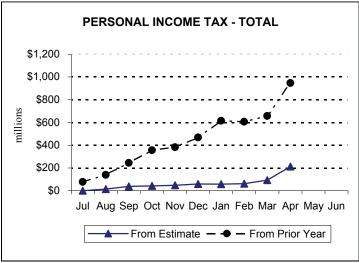
Monthly Revenue Receipts

Cumulative Differences from Official Estimate and Prior Year Collections





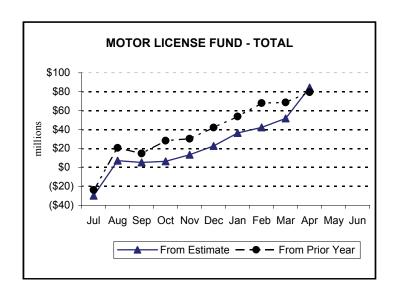


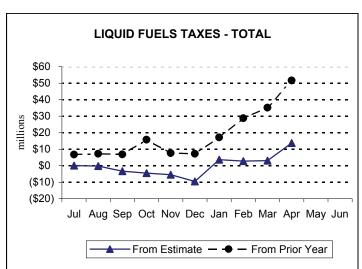


SPECIAL FUNDS

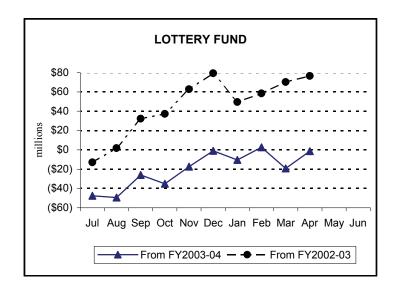
Monthly Revenue Receipts

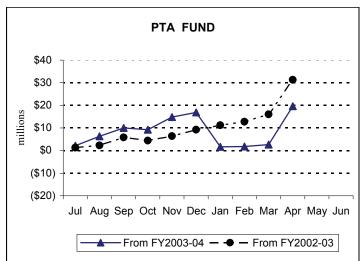
Motor License Fund Cumulative Differences from Official Estimate and Prior Year Collections





Lottery Fund and Public Transportation Assistance (PTA) Fund Comparison of Cumulative Receipts





General Fund and Motor License Fund Growth (\$ thousands)

	April	April		YTD	YTD	
Revenue Sources	<u>2005</u>	2004	<u>Growth</u>	<u>2004-05</u>	<u>2003-04</u>	Growth
<u>TOTAL - GENERAL FUND</u>	3,089,923	<u>2,898,833</u>	<u>6.6%</u>	<u>20,491,083</u>	<u>19,092,240</u>	<u>7.3%</u>
TOTAL - TAX REVENUE	<u>2,957,657</u>	<u>2,633,333</u>	<u>12.3%</u>	<u>19,983,487</u>	<u>18,413,027</u>	<u>8.5%</u>
TOTAL - Corporation Taxes	600,412	<u>567,431</u>	<u>5.8%</u>	4,152,922	<u>3,720,852</u>	<u>11.6%</u>
Accelerated Deposits Corporate Net Income	3,194 350,601	(3,058) 318,956	204.4% 9.9%	3,302 1,560,103	837 1,358,694	294.6% 14.8%
Capital Stock & Franchise	160,695	148,004	8.6%	832,673	785,690	6.0%
Selective Business Total	85,922	103,530	<u>-17.0%</u>	1,756,844	1,575,632	11.5%
Gross Receipts	8,505	6,981	21.8%	1,124,692	951,524	18.2%
Utility Property	2,400	12,659	-81.0%	4,456	14,862	-70.0%
Insurance Premiums Financial Institutions	68,032 1,805	76,034 3,761	-10.5% -52.0%	407,639 205,337	383,164 211,076	6.4% -2.7%
Other	5,180	4,094	26.5%	14,720	15,007	-1.9%
TOTAL - Consumption Taxes	<u>776,096</u>	<u>777,095</u>	<u>-0.1%</u>	7,473,824	7,298,287	2.4%
Sales and Use	695,811	666,911	4.3%	6,648,692	6,414,274	3.7%
Non-Motor Vehicle	597,794	557,399	7.2%	5,646,572	5,367,640	5.2%
Motor Vehicle	98,017	109,512	-10.5%	1,002,120	1,046,634	-4.3%
Cigarette Malt Beverage	63,097 2,184	93,404 2,041	-32.4% 7.0%	639,742 20,794	696,644 21,328	-8.2% -2.5%
Liquor	15,004	14,739	1.8%	164,595	166,041	-0.9%
TOTAL - Other Taxes	1,581,149	1,288,806	22.7%	8,356,741	7,393,888	13.0%
Personal Income	1,478,222	1,188,153	24.4%	7,387,837	6,441,293	14.7%
Withholding	592,714	522,238	13.5%	5,673,525	5,063,215	12.1%
Non-Withholding	885,509	665,914	33.0%	1,714,312	1,378,078	24.4%
Realty Transfer Inheritance	36,839 66,158	28,436 71,835	29.5% -7.9%	388,000 583,706	326,646 618,329	18.8% -5.6%
Minor and Repealed	(71)	382	-118.6%	(2,801)	7,620	-136.8%
TOTAL - NONTAX REVENUE	132,266	265,500	<u>-50.2%</u>	507,596	679,213	<u>-25.3%</u>
Liquor Store Profits	20,000	15,000	33.3%	40,000	50,000	-20.0%
Licenses, Fees & Misc. Total	109,867	247,297	<u>-55.6%</u>	443,061	603,294	<u>-26.6%</u>
Licenses and Fees	9,168	13,431	-31.7%	86,968	72,766	19.5%
Miscellaneous Fines, Penalties & Interest Total	100,699 2,399	233,866 3,203	-56.9% -25.1%	356,093 24,536	530,528 25,919	-32.9% -5.3%
FP&I On Taxes	$\frac{2,377}{1,765}$	2,972	-40.6%	17,377	$\frac{23,319}{23,353}$	-25.6%
FP&I Other	634	231	174.4%	7,159	2,566	179.0%
TOTAL - MOTOR LICENSE FUND	221,269	<u>210,450</u>	<u>5.1%</u>	<u>1,848,256</u>	<u>1,768,674</u>	4.5%
TOTAL - Liquid Fuels Taxes	112,247	<u> 25,764</u>	17.2%	1,034,264	982,642	5.3%
Liquid Fuels	71,982	57,989	24.1%	628,252	589,252	6.6%
Fuels	11,169	11,594	-3.7%	115,355	114,313	0.9%
Motor Carriers/IFTA	951	(82)		23,370	24,384	-4.2%
Alternative Fuels Oil Company Franchise	52 28,093	0 26,263	7.0%	338 266,948	240 254,452	40.7% 4.9%
* *	101,572	77,223	31.5%	697,844	657,425	4.970 <u>6.1%</u>
<u>Total - Licenses and Fees</u> Special Hauling Permits	101,572 1,411	1,522	<u>31.5%</u> -7.3%	15,470	14,553	6.3%
Registrations Other States-IRP	11,229	4,186	168.2%	59,907	50,355	19.0%
Operators Licenses	5,929	5,115	15.9%	50,139	50,098	0.1%
Vehicle Registrations & Titling	79,001	63,570	24.3%	544,108	516,787	5.3%
Miscellaneous Collections	4,002	2,829	41.4%	28,220	25,632	10.1%
Total - Other Motor Receipts	7,451 0	<u>37,463</u>	<u>-80.1%</u>	<u>116,148</u>	<u>128,608</u>	<u>-9.7%</u>
Gross Receipts Aeronautics Fines	0	0		5	0	
Vehicle Code Fines	3,703	3,465	6.9%	36,861	35,214	4.7%
Miscellaneous - Treasury	1,049	30,362	-96.5%	51,650	69,533	-25.7%
Miscellaneous - Transportation	2,103	2,356	-10.8%	24,052	20,032	20.1%
Miscellaneous - General Services Miscellaneous - Revenue	35 0	18 0	94.4%	457 0	267 0	71.0%
Vehicle Code Fines Clearing Acct.	562	1,262	-55.5%	3,122	3,562	-12.3%
Justice Collections	0	0		0	1	-100.0%

General Fund and Motor License Fund Comparison of Actual to Estimate - April 2005 (\$ thousands)

	April	April	Difference		YTD	YTD	Difference	
Revenue Sources	Actual	Estimated	Amount	Percent	<u>Actual</u>	Estimated	Amount	Percent
TOTAL - GENERAL FUND	3,089,923	<u>2,859,600</u>	<u>230,323</u>	<u>8.1%</u>	<u>20,491,083</u>	<u>20,117,100</u>	<u>373,983</u>	<u>1.9%</u>
TOTAL - TAX REVENUE	<u>2,957,657</u>	<u>2,776,000</u>	<u>181,657</u>	<u>6.5%</u>	<u>19,983,487</u>	<u>19,723,000</u>	<u>260,487</u>	<u>1.3%</u>
TOTAL - Corporation Taxes	600,412	<u>559,700</u>	<u>40,712</u>	<u>7.3%</u>	<u>4,152,922</u>	<u>4,126,400</u>	<u> 26,522</u>	<u>0.6%</u>
Accelerated Deposits	3,194	0	3,194		3,302	0	3,302	
Corporate Net Income	350,601	342,200	8,401	2.5%	1,560,103	1,474,900	85,203	5.8%
Capital Stock & Franchise	160,695	133,500	27,195	20.4%	832,673	774,600	58,073	7.5%
Selective Business Total	<u>85,922</u>	84,000	1,922	2.3%	1,756,844	1,876,900	(120,056)	<u>-6.4%</u>
Gross Receipts	8,505 2,400	1,100 0	7,405 2,400	673.2%	1,124,692	1,251,500	(126,808)	-10.1% -15.9%
Utility Property Insurance Premiums	68,032	75,300	2,400 (7,268)	-9.7%	4,456 407,639	5,300 403,700	(844) 3,939	1.0%
Financial Institutions	1,805	4,200	(2,395)	-9.7% -57.0%	205,337	205,900	(563)	-0.3%
Other	5,180	3,400	1,780	52.3%	14,720	10,500	4,220	40.2%
TOTAL - Consumption Taxes	776,096	764,200	11,896	1.6%	7,473,824	7,470,100	3,724	0.0%
Sales and Use	695.811	675.600	20,211	3.0%	6,648,692	6.607.400	41.292	0.6%
Non-Motor Vehicle	597,794	567,200	$\frac{20,211}{30,594}$	5.4%	5,646,572	5,584,400	$\frac{41,232}{62,172}$	1.1%
Motor Vehicle	98,017	108,400	(10,383)	-9.6%	1,002,120	1,023,000	(20,880)	-2.0%
Cigarette	63,097	72,700	(9,603)	-13.2%	639,742	685,500	(45,758)	-6.7%
Malt Beverage	2,184	1,900	284	14.9%	20.794	20,000	794	4.0%
Liquor	15,004	14,000	1,004	7.2%	164,595	157,200	7,395	4.7%
TOTAL - Other Taxes	1,581,149	1,452,100	129,049	8.9%	8,356,741	8,126,500	230,241	2.8%
Personal Income	1,478,222	1,359,300	118,922	8.7%	7,387,837	7,176,000	211,837	3.0%
Withholding	592,714	586,700	6,014	1.0%	5,673,525	5,603,500	70,025	1.2%
Non-Withholding	885,509	772,600	112,909	14.6%	1,714,312	1,572,500	141,812	9.0%
Realty Transfer	36,839	29,300	7,539	25.7%	388,000	322,900	65,100	20.2%
Inheritance	66,158	63,500	2,658	4.2%	583,706	634,200	(50,494)	-8.0%
Minor and Repealed	(71)	0	(71)		(2,801)	(6,600)	3,799	57.6%
TOTAL - NONTAX REVENUE	<u>132,266</u>	<u>83,600</u>	<u>48,666</u>	<u>58.2%</u>	<u>507,596</u>	<u>394,100</u>	<u>113,496</u>	<u>28.8%</u>
Liquor Store Profits	20,000	14,900	5,100	34.2%	40,000	54,900	(14,900)	-27.1%
Licenses, Fees & Misc. Total	109,867	66,200	43,667	66.0%	443,061	<u>316,800</u>	126,261	39.9%
Licenses and Fees	9,168	14,300	(5,132)	-35.9%	86,968	103,300	(16,332)	-15.8%
Miscellaneous	100,699	51,900	48,799	94.0%	356,093	213,500	142,593	66.8%
Fines, Penalties & Interest Total FP&I On Taxes	2,399 1.765	$\frac{2,500}{2,300}$	$\frac{(101)}{(535)}$	-4.0% -23.3%	<u>24,536</u> 17,377	$\frac{22,400}{19,800}$	$\frac{2,136}{(2,423)}$	9.5% -12.2%
FP&I On Taxes FP&I Other	1,765 634	2,300	(333)	-23.3% 217.2%	7,159	2,600	4,559	175.3%
11 &1 Oulei	034	200	434	217.270	7,139	2,000	4,339	1/3.3/0
TOTAL - MOTOR LICENSE FUND	<u>221,269</u>	<u>188,540</u>	<u>32,729</u>	<u>17.4%</u>	<u>1,848,256</u>	<u>1,763,780</u>	<u>84,476</u>	<u>4.8%</u>
TOTAL - Liquid Fuels Taxes	112,247	101,530	<u> 10,717</u>	<u>10.6%</u>	<u>1,034,264</u>	1,020,510	<u>13,754</u>	<u>1.3%</u>
Liquid Fuels	71,982	52,260	19,722	37.7%	628,252	596,850	31,402	5.3%
Fuels	11,169	12,360	(1,191)	-9.6%	115,355	117,200	(1,845)	-1.6%
Motor Carriers/IFTA	951	1,190	(239)	-20.1%	23,370	25,630	(2,260)	-8.8%
Alternative Fuels	52	0	52		338	230	108	47.0%
Oil Company Franchise	28,093	35,720	(7,627)	-21.4%	266,948	280,600	(13,652)	-4.9%
TOTAL - Licenses and Fees	<u>101,572</u>	<u>77,670</u>	<u>23,902</u>	<u>30.8%</u>	<u>697,844</u>	<u>657,090</u>	<u>40,754</u>	<u>6.2%</u>
TOTAL - Other Motor Receipts	<u>7,451</u>	<u>9,340</u>	<u>(1,889)</u>	<u>-20.2%</u>	<u>116,148</u>	<u>86,180</u>	<u>29,968</u>	<u>34.8%</u>