

Monthly Revenue Report September 2005

General Fund

General Fund collections of \$2,226.0 million for the month of September were \$20.3 million, or 0.9%, above the official estimate. Fiscal year 2005-06 collections of \$5,528.7 million exceed the official estimate by \$30.1 million, or 0.5%.

- Total Corporation Tax collections of \$518.7 million for the month of September were \$9.3 million, or 1.8%, below the official estimate. Year-to-date collections are \$2.2 million, or 0.3%, below estimate.
- Sales and Use Tax (SUT) collections of \$673.0 million for the month of September were \$4.2 million, or 0.6%, above estimate. Year-to-date collections are \$1.5 million, or 0.1%, above estimate.
- Total Personal Income Tax (PIT) collections of \$814.5 million for the month were \$29.7 million, or 3.8%, above estimate. Year-to-date collections are \$31.4 million, or 1.6%, above estimate.
- Realty Transfer Tax (RTT) revenues of \$52.1 million were \$8.5 million, or 19.6%, above estimate. Year-to-date collections are \$14.5 million, or 9.9%, above estimate.
- Total Inheritance Tax collections of \$59.7 million were \$0.8 million, or 1.3%, below estimate. Year-to-date collections are \$10.5 million, or 5.5%, below estimate through September 2005.
- Other tax revenue including Cigarette, Malt Beverage, Liquor, and other miscellaneous tax collections totaled \$86.1 million for September.
- Nontax revenue collections of \$21.9 million for the month of September fell below the official estimate by \$13.1 million. Year-to-date collections are \$4.0 million, or 4.3%, below estimate.

Motor License Fund

Motor License Fund collections of \$198.7 million in September exceeded the official estimate by \$12.7 million, or 6.8%. Fiscal year 2005-06 collections total \$647.2 million, and are \$11.0 million, or 1.7%, above estimate.

- Total Liquid Fuels collections of \$115.3 million for September were \$6.3 million, or 5.8%, above estimate. Year-to-date collections are \$0.7 million, or 0.2%, above the official estimate.
- Total Licenses and Fees collections of \$69.0 million for the month of September were \$2.6 million, or 3.9%, above estimate. Year-to-date collections are \$3.6 million, or 1.8%, above estimate

Direct address changes, requests for inclusion on the mailing list, and any other inquiries to the Pennsylvania Department of Revenue, Bureau of Research, 1147 Strawberry Square, Harrisburg, PA 17128–1100 (717) 787–6300 FAX (717) 787–6738. Web site: www.revenue.state.pa.us

Revenue Receipts for Selected Special Funds

(\$ thousands)

Fund Name	September <u>2005</u>	September 2004	September 2003	YTD <u>2005-06</u>	YTD 2004-05	YTD 2003-04
Lottery ¹	95,429	108,273	84,902	294,061	272,970	298,953
Public Transportation Assistance	6,745	7,312	3,656	44,402	45,204	35,229
Game	7,335	11,173	9,524	21,365	26,874	21,331
Fish	1,089	701	972	5,527	4,231	4,386
Racing	1,336	1,045	1,193	3,581	3,287	3,415
Banking	1,734	914	1,090	7,510	6,256	6,290
Fire Insurance	0	267	10	0	698	31
Municipal Pension	476	2,344	235	1,950	2,856	3,731
Highway/Bridge ²	8,201	7,596	6,241	18,139	14,588	13,556

¹ Excludes field paid prizes, commissions, and expenses. ² Restricted receipts account within the Motor License Fund.

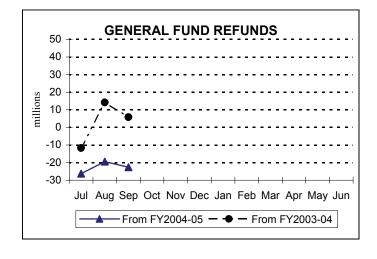
Refunds of Taxes¹

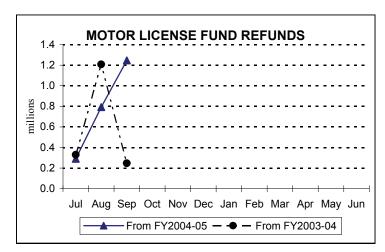
(\$ thousands)

	September <u>2005</u>	September 2004	September 2003	YTD <u>2005-06</u>	YTD 2004-05	YTD 2003-04
General Fund:	30,998	<u>34,150</u>	<u>39,354</u>	129,065	<u>151,696</u>	123,226
Corporation Taxes	9,790	10,348	15,210	60,901	75,014	60,304
Sales and Use Tax	5,693	8,188	9,745	16,950	27,166	22,797
Employer Tax	564	772	1,223	1,565	1,953	2,734
Personal Income Tax	12,123	12,470	11,100	44,017	41,068	33,530
Miscellaneous	2,827	2,373	2,076	5,631	6,495	3,860
Motor License Fund:	<u>1,063</u>	<u>609</u>	2,024	<u>2,894</u>	1,647	2,647

¹ Refund numbers reflect amounts recorded by the Department of Revenue in the executive authorizations for refunds.

Comparison of Cumulative Tax Refunds

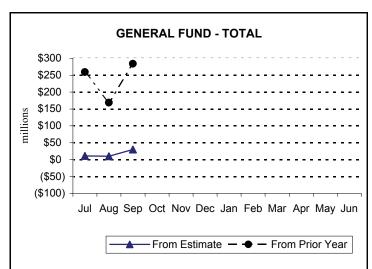


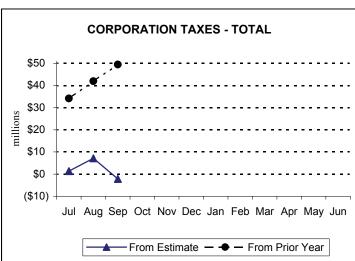


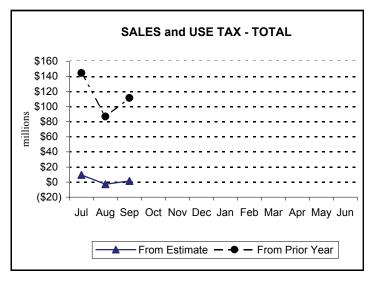
GENERAL FUND

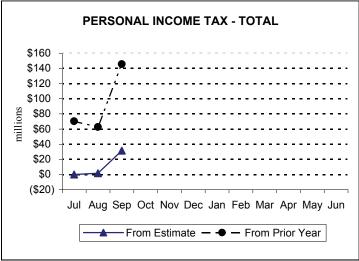
Monthly Revenue Receipts

Cumulative Differences from Official Estimate and Prior Year Collections





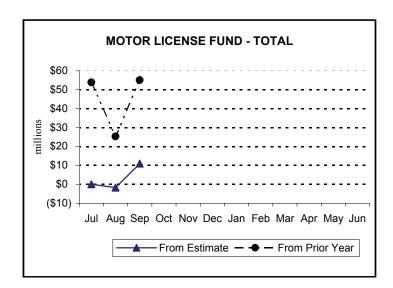


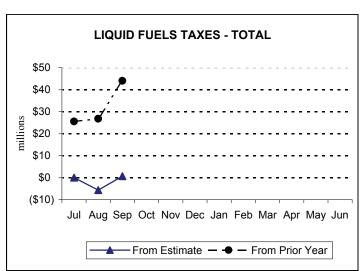


SPECIAL FUNDS

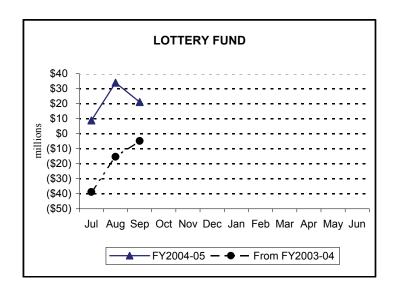
Monthly Revenue Receipts

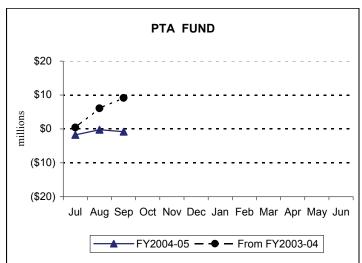
Motor License Fund Cumulative Differences from Official Estimate and Prior Year Collections





Lottery Fund and Public Transportation Assistance (PTA) Fund Comparison of Cumulative Receipts





General Fund and Motor License Fund Growth (\$ thousands)

Revenue Sources	September 2005	September 2004	Growth	YTD 2005-06	YTD 2004-05	<u>Growth</u>
TOTAL - GENERAL FUND	2,226,020	2,110,967	5.5%	5.528.662	5,244,748	5.4%
TOTAL - TAX REVENUE	2,204,151	2.068.453	6.6%	5.438.857	5,105,718	6.5%
TOTAL - Corporation Taxes	518,669	511,126	1.5%	668,313	618,802	8.0%
Accelerated Deposits Corporate Net Income	(153) 339,884	76 306,556	-301.0% 10.9%	1.738 437.713	(36) 371.467	17.8%
Capital Stock & Franchise	169,148	165,941	1.9%	213,438	206,143	3.5%
Selective Business Total	9,790	38,553	-74.6%	15,424	41,228	-62.6%
Gross Receipts Utility Property	590 4,350	27,307 1,753	-97.8% 148.1%	3,706 4,779	29,265 1,776	-87.3% 169.1%
Insurance Premiums	305	234 5,830	30.4% -58.0%	925	1,810	-48.9%
Financial Institutions Other	2,447 2,098	3,830 3,429	-38.8%	3,273 2,740	6,694 1,683	-51.1% 62.8%
TOTAL - Consumption Taxes	765,132	734,804	4.1%	2,390,446	2,274,901	5.1%
Sales and Use Non-Motor Vehicle	672,993 564,792	648,260 532,376	3.8% 6.1%	2,139,953 1,787,977	2,028,271 1,692,407	5.5% 5.6%
Motor Vehicle	108,201	115,885	-6.6%	351,976	335,863	4.8%
Cigarette Malt Beverage	74,218 2,475	69,878 2,315	6.2% 6.9%	197,462	193,023 6,805	2.3% 5.2%
Liquor	2,473 15,446	2,313 14,350	6.9% 7.6%	7,160 45,870	46,803	-2.0%
TOTAL - Other Taxes	920,350	822,523	<u>11.9%</u>	<u>2,380,098</u>	2,212,014	<u>7.6%</u>
Personal Income Withholding	814,488 534,575	731,539 503,833	11.3% 6.1%	2,044,302 1,692,272	1,898,710 1,612,805	7.7% 4.9%
Non-Withholding	279,913	227,706	22.9%	352,031	285,905	23.1%
Realty Transfer	52,141	38,104	36.8%	161,059	132,062	22.0%
Inheritance Minor and Repealed	59,726 (6,005)	54,728 (1,848)	9.1% -225.0%	180,514 (5,777)	182,868 (1,626)	-1.3% -255.3%
TOTAL - NONTAX REVENUE	21,868	42,514	<u>-48.6%</u>	89,805	139,031	<u>-35.4%</u>
Liquor Store Profits Licenses, Fees & Misc. Total	$0 \\ 18,713$	0 40,749	-54.1%	0 81,612	0 133,717	-39.0%
Licenses and Fees	6,286	10,839	-42.0%	17,995	24,526	-39.0% -26.6%
Miscellaneous	12,427	29,910	-58.5%	63,617	109,190	-41.7%
Fines, Penalties & Interest Total FP&I On Taxes	3,156 2,866	1,765 1,639	78.8% 74.9%	8,193 7,578	5,314 4,684	54.2% 61.8%
FP&I Other	289	126	129.4%	615	630	-2.3%
TOTAL - MOTOR LICENSE FUND	<u>198,739</u>	<u>168,962</u>	<u>17.6%</u>	647,210	<u>592,095</u>	<u>9.3%</u>
TOTAL - Liquid Fuels Taxes Liquid Fuels	115,327 60,114	98,072 51,397	<u>17.6%</u> 17.0%	398,183 286,402	354,128 262,490	<u>12.4%</u> 9.1%
Fuels	13,061	13,333	-2.0%	26,722	26,040	2.6%
Motor Carriers/IFTA	4,799	2,800	71.4%	8.474	6,128	38.3%
Alternative Fuels Oil Company Franchise	7 37,346	28 30,512	-76.9% 22.4%	44 76,541	55 59,414	-19.5% 28.8%
Total - Licenses and Fees	<u>68,961</u>	62,344	10.6%	205,503	208,882	<u>-1.6%</u>
Special Hauling Permits Registrations Other States-IRP	1,844 4,276	1,819 2,596	1.4% 64.7%	5,335 12,741	5,279 15,991	1.1% -20.3%
Operators Licenses	5,005	4,942	1.3%	14,284	14,871	-3.9%
Vehicle Registrations & Titling Miscellaneous Collections	55,425	50,193 2,794	10.4% -13.7%	166,711 6,432	164,381 8,359	1.4% -23.1%
Total - Other Motor Receipts	2,410 14,452	2,794 <u>8,546</u>	69.1%	43,524	29,085	<u>49.6%</u>
Gross Receipts	0	0	<u>07.1 / 0</u>	0	0	
Aeronautics Fines Vehicle Code Fines	0 3,587	0 4,001	-10.4%	0 12,177	5 11,566	-100.0% 5.3%
Miscellaneous - Treasury	7,573	2,902	161.0%	18,851	5,811	224.4%
Miscellaneous - Transportation Miscellaneous - General Services	1,469 29	1,666	-11.8% 307.8%	11,230 100	11,113 50	1.1% 101.6%
Miscellaneous - General Services Miscellaneous - Revenue	0	$\overset{7}{0}$	307.870	0	0	
Vehicle Code Fines Clearing Acct.	1,794	(28)		1,164	541	115.1%
Justice Collections	0	0		2	0	

General Fund and Motor License Fund Comparison of Actual to Estimate - September 2005 (\$ thousands)

	September	September	mber Difference		YTD	YTD	Diffe	Difference	
Revenue Sources	<u>Actual</u>	Estimated	Amount	Percent	<u>Actual</u>	Estimated	Amount	Percent	
TOTAL - GENERAL FUND	<u>2,226,020</u>	<u>2,205,700</u>	<u>20,320</u>	<u>0.9%</u>	<u>5,528,662</u>	<u>5,498,600</u>	<u>30,062</u>	<u>0.5%</u>	
TOTAL - TAX REVENUE	<u>2,204,151</u>	<u>2,170,700</u>	<u>33,451</u>	<u>1.5%</u>	<u>5,438,857</u>	<u>5,404,800</u>	<u>34,057</u>	<u>0.6%</u>	
TOTAL - Corporation Taxes Accelerated Deposits Corporate Net Income Capital Stock & Franchise Selective Business Total Gross Receipts Utility Property Insurance Premiums Financial Institutions Other	518,669 (153) 339,884 169,148 9,790 590 4,350 305 2,447 2,098	528,000 0 348,600 166,200 13,200 100 7,400 700 4,200 800	(9,331) (153) (8,716) 2,948 (3,410) 490 (3,050) (3,95) (1,753) 1,298	-1.8% -2.5% 1.8% -25.8% 490.2% -41.2% -56.4% -41.7% 162.3%	668,313 1,738 437,713 213,438 15,424 3,706 4,779 925 3,273 2,740	670,500 0 443,400 209,400 17,700 1,100 7,700 2,600 4,900 1,400	(2,187) 1,738 (5,687) 4,038 (2,276) 2,606 (2,921) (1,675) (1,627) 1,340	-0.3% -1.3% 1.9% -12.9% 236.9% -37.9% -64.4% -33.2% 95.7%	
TOTAL - Consumption Taxes Sales and Use Non-Motor Vehicle Motor Vehicle Cigarette Malt Beverage Liquor	765,132 672,993 564,792 108,201 74,218 2,475 15,446	756,400 668,800 557,400 111,400 70,100 2,200 15,300	8.732 4,193 7,392 (3,199) 4,118 275 146	1.2% 0.6% 1.3% -2.9% 5.9% 12.5% 1.0%	2,390,446 2,139,953 1,787,977 351,976 197,462 7,160 45,870	2,386,300 2,138,500 1,788,400 350,100 195,400 6,800 45,600	4.146 1,453 (423) 1,876 2,062 360 270	0.2% 0.1% 0.0% 0.5% 1.1% 5.3% 0.6%	
TOTAL - Other Taxes Personal Income Withholding Non-Withholding Realty Transfer Inheritance Minor and Repealed	920,350 814,488 534,575 279,913 52,141 59,726 (6,005)	886,300 784,800 540,200 244,600 43,600 60,500 (2,600)	34,050 29,688 (5,625) 35,313 8,541 (774) (3,405)	3.8% 3.8% -1.0% 14.4% 19.6% -1.3% -130.9%	2,380,098 2,044,302 1,692,272 352,031 161,059 180,514 (5,777)	2,348,000 2,012,900 1,702,300 310,600 146,600 191,000 (2,500)	32,098 31,402 (10,028) 41,431 14,459 (10,486) (3,277)	1.4% 1.6% -0.6% 13.3% 9.9% -5.5% -131.1%	
TOTAL - NONTAX REVENUE	<u>21,868</u>	<u>35,000</u>	(13,132)	<u>-37.5%</u>	<u>89,805</u>	<u>93,800</u>	(3,995)	<u>-4.3%</u>	
Liquor Store Profits <u>Licenses, Fees & Misc. Total</u> Licenses and Fees Miscellaneous <u>Fines, Penalties & Interest Total</u> FP&I On Taxes FP&I Other	0 18,713 6,286 12,427 3,156 2,866 289	0 30,400 10,400 20,000 4,600 4,400 200	0 (11,687) (4,114) (7,573) (1,444) (1,534) 89	-38.4% -39.6% -37.9% -31.4% -34.9% 44.7%	0 81,612 17,995 63,617 8,193 7,578 615	0 83,700 22,100 61,600 10,100 9,400 700	0 (2,088) (4,105) 2,017 (1,907) (1,822) (85)	-2.5% -18.6% 3.3% -18.9% -19.4% -12.2%	
TOTAL - MOTOR LICENSE FUND	<u>198,739</u>	<u>186,060</u>	<u>12,679</u>	<u>6.8%</u>	<u>647,210</u>	<u>636,260</u>	<u>10,950</u>	<u>1.7%</u>	
TOTAL - Liquid Fuels Taxes Liquid Fuels Fuels Motor Carriers/IFTA Alternative Fuels Oil Company Franchise	115,327 60,114 13,061 4,799 7 37,346	108,990 54,070 13,350 2,800 20 38,750	6,337 6,044 (289) 1,999 (13) (1,404)	5.8% 11.2% -2.2% 71.4% -67.2% -3.6%	398.183 286,402 26,722 8,474 44 76,541	397,460 288,340 26,330 6,120 40 76,630	723 (1,938) 392 2,354 4 (89)	0.2% -0.7% 1.5% 38.5% 10.8% -0.1%	
TOTAL - Licenses and Fees	<u>68,961</u>	<u>66,400</u>	<u>2,561</u>	<u>3.9%</u>	<u>205,503</u>	<u>201,860</u>	<u>3,643</u>	<u>1.8%</u>	
TOTAL - Other Motor Receipts	14,452	<u>10,670</u>	<u>3,782</u>	<u>35.4%</u>	<u>43,524</u>	<u>36,940</u>	<u>6,584</u>	<u>17.8%</u>	