

Monthly Revenue Report October 2005

General Fund

General Fund collections of \$1,810.6 million for the month of October were \$74.3 million, or 4.3%, above the official estimate. Fiscal year 2005-06 collections of \$7,339.3 million exceed the official estimate by \$104.4 million, or 1.4%.

- Total Corporation Tax collections of \$222.1 million for the month of October were \$53.2 million, or 31.5%, above the official estimate. Nearly all of the monthly overage was caused by a payment in settlement of the Commonwealth's claim in the bankruptcy case of MCI-Worldcom. Year-to-date collections are \$51.0 million, or 6.1%, above estimate.
- Sales and Use Tax (SUT) collections of \$717.8 million for the month of October were \$3.1 million, or 0.4%, above estimate. Year-to-date collections are \$4.6 million, or 0.2%, above estimate.
- Total Personal Income Tax (PIT) collections of \$672.2 million for the month were \$25.9 million, or 4.0%, above estimate. Year-to-date collections are \$57.3 million, or 2.2%, above estimate.
- Realty Transfer Tax (RTT) revenues of \$43.2 million were \$2.8 million, or 7.0%, above estimate. Year-to-date collections are \$17.3 million, or 9.2%, above estimate.
- Total Inheritance Tax collections of \$54.2 million were \$3.4 million, or 6.0%, below estimate. Year-to-date collections are \$13.9 million, or 5.6%, below estimate through October 2005.
- Other tax revenue including Cigarette, Malt Beverage, Liquor, and other miscellaneous tax collections totaled \$91.6 million for October.
- Nontax revenue collections of \$9.6 million for the month of October were \$11.4 million below the official estimate. Year-to-date collections are \$15.4 million, or 13.4%, below estimate.

Motor License Fund

Motor License Fund collections of \$161.4 million in October were \$19.8 million, or 10.9%, below the official estimate. Fiscal year 2005-06 collections total \$808.7 million, and are \$8.8 million, or 1.1%, below estimate.

- Total Liquid Fuels collections of \$90.3 million for October were \$12.5 million, or 12.2%, below estimate. Year-to-date collections are \$11.8 million, or 2.4%, below the official estimate.
- Total Licenses and Fees collections of \$62.1 million for the month of October were \$4.5 million, or 6.8%, below estimate. Year-to-date collections are \$0.9 million, or 0.3%, below estimate.

Direct address changes, requests for inclusion on the mailing list, and any other inquiries to the Pennsylvania Department of Revenue, Bureau of Research, 1147 Strawberry Square, Harrisburg, PA 17128–1100 (717) 787–6300 FAX (717) 787–6738. Web site: www.revenue.state.pa.us

Revenue Receipts for Selected Special Funds

(\$ thousands)

	October	October	October	YTD	YTD	YTD
Fund Name	<u>2005</u>	<u>2004</u>	<u>2003</u>	<u>2005-06</u>	<u>2004-05</u>	<u>2003-04</u>
Lottery ¹	159,456	106,254	115,390	453,517	379,224	414,342
Public Transportation Assistance	31,353	28,244	28,994	75,755	73,448	64,224
Game	6,817	7,786	7,419	28,182	34,660	28,750
Fish	737	634	650	6,264	4,865	5,036
Racing	1,764	1,797	950	5,345	5,083	4,365
Banking	400	442	559	7,910	6,698	6,850
Fire Insurance	33	18	22	33	716	53
Municipal Pension	561	661	250	2,510	3,518	3,981
Highway/Bridge ²	8,971	6,289	6,362	27,110	20,877	19,918

¹ Excludes field paid prizes, commissions, and expenses. ² Restricted receipts account within the Motor License Fund.

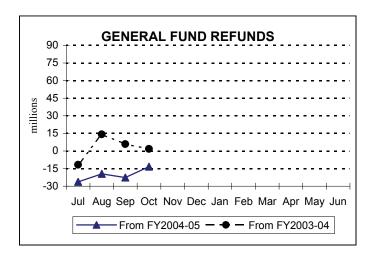
Refunds of Taxes¹

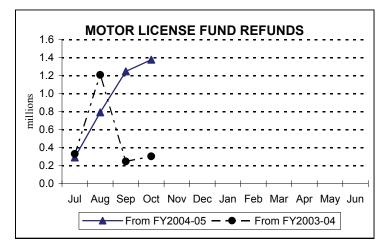
(\$ thousands)

	October <u>2005</u>	October <u>2004</u>	October <u>2003</u>	YTD 2005-06	YTD 2004-05	YTD 2003-04
General Fund:	<u>57,301</u>	<u>48,100</u>	<u>61,420</u>	186,366	<u>199,796</u>	184,645
Corporation Taxes	32,121	31,081	31,829	93,022	106,095	92,133
Sales and Use Tax	9,700	6,495	13,909	26,649	33,661	36,707
Employer Tax	556	639	249	2,121	2,592	2,983
Personal Income Tax	13,112	8,581	14,164	57,129	49,649	47,694
Miscellaneous	1,813	1,304	1,268	7,444	7,799	5,129
Motor License Fund:	<u>222</u>	<u>93</u>	<u>165</u>	<u>3,116</u>	<u>1,741</u>	2,813

¹ Refund numbers reflect amounts recorded by the Department of Revenue in the executive authorizations for refunds.

Comparison of Cumulative Tax Refunds

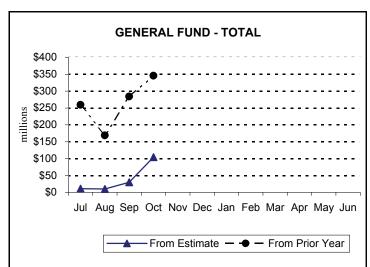


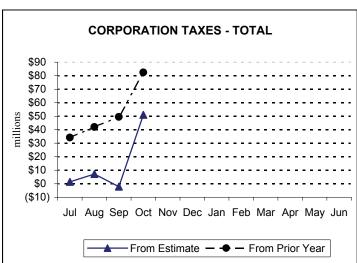


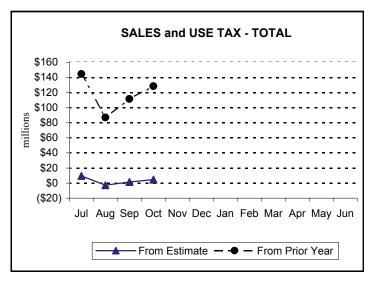
GENERAL FUND

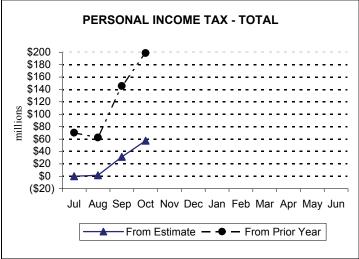
Monthly Revenue Receipts

Cumulative Differences from Official Estimate and Prior Year Collections





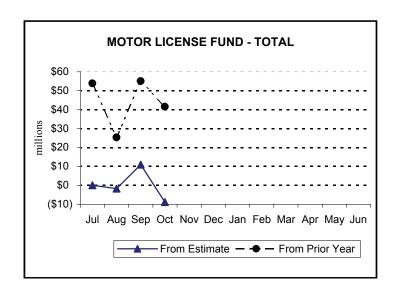


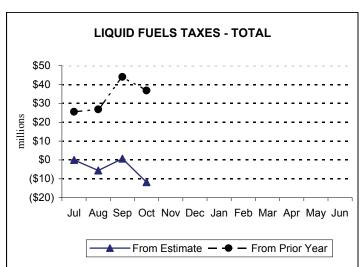


SPECIAL FUNDS

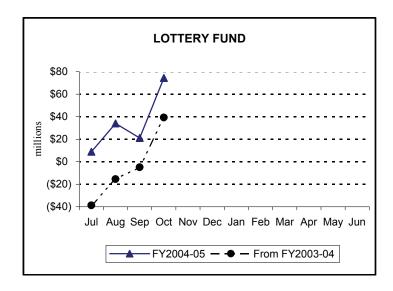
Monthly Revenue Receipts

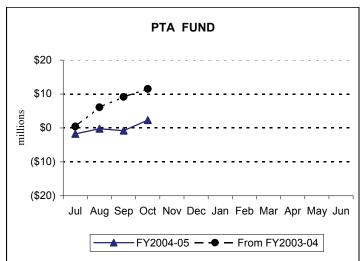
Motor License Fund Cumulative Differences from Official Estimate and Prior Year Collections





Lottery Fund and Public Transportation Assistance (PTA) Fund Comparison of Cumulative Receipts





General Fund and Motor License Fund Growth (\$ thousands)

Revenue Sources	October <u>2005</u>	October 2004	Growth	YTD 2005-06	YTD 2004-05	Growth
TOTAL - GENERAL FUND	1,810,646	1,748,954	3.5%	7,339,308	6,993,703	4.9%
TOTAL - TAX REVENUE	1,801,056	1,691,442	6.5%	7,239,913	6,797,160	6.5%
Accelerated Deposits Corporate Net Income Capital Stock & Franchise Selective Business Total Gross Receipts Utility Property Insurance Premiums Financial Institutions Other TOTAL - Consumption Taxes Sales and Use Non-Motor Vehicle Motor Vehicle	222,065 587 150,039 70,214 1,226 976 262 451 107 (570) 809,155 717,798 626,910 90,887	189.154 886 133,487 49,239 5,543 3,746 61 671 603 461 792.843 700,923 599,441 101,482	17.4% -33.8% 12.4% 42.6% -77.9% -73.9% 328.2% -32.9% -82.2% -223.6% 2.1% 4.6% -10.4%	890,378 2,325 587,752 283,652 16,650 4,682 5,042 1,376 3,381 2,170 3.199,601 2,857,751 2,414,888 442,863	807,956 850 504,954 255,382 46,771 33,011 1,837 2,481 7,297 2,144 3,067,744 2,729,194 2,291,848 437,346	10.2% 173.5% 16.4% 11.1% -64.4% -85.8% 174.4% -44.6% -53.7% 1.2% 4.3% 4.7% 5.4% 1.3%
Cigarette Malt Beverage	73,815 2,082	75,118 2,067	-1.7% 0.7%	271,277 9,242	268,141 8,872	1.2% 4.2%
Liquor	15,461	14,735	4.9%	61,331	61,538	-0.3%
TOTAL - Other Taxes Personal Income Withholding Non-Withholding Realty Transfer Inheritance Minor and Repealed	769.835 672,238 600,479 71,759 43,219 54,165 213	709,445 619,170 566,384 52,786 37,851 52,174 251	8.5% 8.6% 6.0% 35.9% 14.2% 3.8% -14.9%	3,149,933 2,716,541 2,292,751 423,789 204,278 234,678 (5,564)	2,921,460 2,517,880 2,179,189 338,691 169,914 235,041 (1,375)	7.8% 7.9% 5.2% 25.1% 20.2% -0.2% -304.6%
TOTAL - NONTAX REVENUE	<u>9,590</u>	<u>57,512</u>	<u>-83.3%</u>	<u>99,395</u>	196,543	<u>-49.4%</u>
Liquor Store Profits <u>Licenses</u> , Fees & Misc. Total Licenses and Fees Miscellaneous <u>Fines</u> , Penalties & Interest Total FP&I On Taxes FP&I Other	0 4,454 5,233 (778) 5,136 4,765 370	0 55,760 6,001 49,759 1,752 1,540 212	-92.0% -12.8% -101.6% <u>193.2%</u> 209.4% 75.0%	0 86,066 23,228 62,839 13,329 12,343 985	0 189,477 30,528 158,950 7,066 6,224 841	-54.6% -23.9% -60.5% <u>88.6%</u> 98.3% 17.1%
TOTAL - MOTOR LICENSE FUND	<u>161,447</u>	<u>174,961</u>	<u>-7.7%</u>	<u>808,656</u>	<u>767,056</u>	<u>5.4%</u>
TOTAL - Liquid Fuels Taxes Liquid Fuels Fuels Motor Carriers/IFTA Alternative Fuels Oil Company Franchise	90,318 32,897 14,296 3,307 48 39,769	97.515 58,726 11,028 1,285 31 26,445	-7.4% -44.0% 29.6% 157.3% 56.2% 50.4%	488,501 319,299 41,018 11,781 93 116,310	451,643 321,216 37,068 7,414 86 85,859	8.2% -0.6% 10.7% 58.9% 7.7% 35.5%
Total - Licenses and Fees Special Hauling Permits Registrations Other States-IRP Operators Licenses Vehicle Registrations & Titling Miscellaneous Collections	62,066 1,613 4,447 5,481 47,433 3,091	64.887 1,572 4,142 5,049 51,916 2,209	-4.3% 2.6% 7.4% 8.6% -8.6% 40.0%	267,569 6,948 17,188 19,765 214,144 9,523	273,769 6,851 20,133 19,920 216,297 10,568	-2.3% 1.4% -14.6% -0.8% -1.0% -9.9%
Total - Other Motor Receipts Gross Receipts Aeronautics Fines Vehicle Code Fines Miscellaneous - Treasury Miscellaneous - Transportation Miscellaneous - General Services Miscellaneous - Revenue Vehicle Code Fines Clearing Acct. Justice Collections	9.063 0 0 3,975 3,704 3,743 54 0 (2,414)	12.559 0 0 3,645 6,107 3,016 112 0 (321)	9.1% -39.4% 24.1% -51.8%	52.587 0 0 16,152 22,554 14,973 154 0 (1,250) 3	41.644 0 5 15,211 11,918 14,128 162 0 220 0	26.3% -100.0% 6.2% 89.2% 6.0% -4.7% -667.9%

General Fund and Motor License Fund Comparison of Actual to Estimate - October 2005 (\$ thousands)

	October	October	Difference		YTD	YTD	Diffe	erence
Revenue Sources	<u>Actual</u>	Estimated	Amount	Percent	<u>Actual</u>	Estimated	<u>Amount</u>	Percent
TOTAL - GENERAL FUND	<u>1,810,646</u>	<u>1,736,300</u>	<u>74,346</u>	<u>4.3%</u>	<u>7,339,308</u>	<u>7,234,900</u>	<u>104,408</u>	<u>1.4%</u>
TOTAL - TAX REVENUE	<u>1,801,056</u>	<u>1,715,300</u>	<u>85,756</u>	<u>5.0%</u>	7,239,913	7,120,100	<u>119,813</u>	<u>1.7%</u>
TOTAL - Corporation Taxes	222,065	<u>168,900</u>	<u>53,165</u>	<u>31.5%</u>	<u>890,378</u>	<u>839,400</u>	<u>50,978</u>	<u>6.1%</u>
Accelerated Deposits	587	0	587	· 	2,325	0	2,325	· · · · · · · · · · · · · · · · · · ·
Corporate Net Income	150,039	117,000	33,039	28.2%	587,752	560,400	27,352	4.9%
Capital Stock & Franchise	70,214	49,100	21,114	43.0%	283,652	258,500	25,152	9.7%
Selective Business Total	<u>1,226</u>	<u>2,800</u>	(1,574)	<u>-56.2%</u>	<u>16,650</u>	<u>20,500</u>	(3,850)	<u>-18.8%</u>
Gross Receipts	976	100	876	876.1%	4,682	1,200	3,482	290.2%
Utility Property	262	0	262		5,042	7,700	(2,658)	-34.5%
Insurance Premiums	451	1,100	(649)	-59.0%	1,376	3,700	(2,324)	-62.8%
Financial Institutions	107	1,300	(1,193)	-91.7%	3,381	6,200	(2,819)	-45.5%
Other	(570)	300	(870)	-290.2%	2,170	1,700	470	27.6%
TOTAL - Consumption Taxes	<u>809,155</u>	<u>802,000</u>	<u>7,155</u>	<u>0.9%</u>	<u>3,199,601</u>	<u>3,188,300</u>	<u>11,301</u>	<u>0.4%</u>
Sales and Use	717,798	714,700	3,098 16,210	$\frac{0.4\%}{2.70\%}$	<u>2,857,751</u>	2,853,200	<u>4,551</u>	$\frac{0.2\%}{0.70\%}$
Non-Motor Vehicle	626,910	610,700	16,210	2.7%	2,414,888	2,399,100	15,788	0.7%
Motor Vehicle	90,887	104,000	(13,113)	-12.6%	442,863	454,100	(11,237)	-2.5%
Cigarette	73,815	69,700	4,115	5.9%	271,277	265,100	6,177	2.3%
Malt Beverage	2,082	2,000	82	4.1%	9,242	8,800	442 131	5.0%
Liquor	15,461	15,600	(139)	-0.9%	61,331	61,200		0.2%
TOTAL - Other Taxes	<u>769,835</u>	<u>744,400</u>	<u>25,435</u>	<u>3.4%</u>	<u>3,149,933</u>	3,092,400	<u>57,533</u>	<u>1.9%</u>
Personal Income	672,238	646,300	<u>25,938</u>	<u>4.0%</u>	<u>2,716,541</u>	2,659,200	57,341	2.2%
Withholding	600,479	585,300	15,179	2.6%	2,292,751	2,287,600	5,151	0.2%
Non-Withholding	71,759	61,000	10,759	17.6%	423,789	371,600	52,189	14.0%
Realty Transfer	43,219	40,400	2,819	7.0%	204,278	187,000	17,278	9.2%
Inheritance	54,165	57,600	(3,435)	-6.0%	234,678	248,600	(13,922)	-5.6%
Minor and Repealed	213	100	113	113.3%	(5,564)	(2,400)	(3,164)	-131.8%
TOTAL - NONTAX REVENUE	<u>9,590</u>	<u>21,000</u>	(11,410)	<u>-54.3%</u>	<u>99,395</u>	<u>114,800</u>	<u>(15,405)</u>	<u>-13.4%</u>
Liquor Store Profits	0	10,000	(14.546)	76.60/	0	102.700	(16.624)	1.6 20/
Licenses, Fees & Misc. Total	<u>4,454</u>	19,000 5,800	<u>(14,546)</u>	<u>-76.6%</u> -9.8%	86,066	102,700 27,000	(16,634) (4,672)	<u>-16.2%</u> -16.7%
Licenses and Fees Miscellaneous	5,233 (778)	5,800	(567)	-9.8% -105.9%	23,228 62,839	27,900	(4,672)	-16.7%
Fines, Penalties & Interest Total	5,136	13,200 2,000	(13,978) 3,136	-103.9% 156.8%	13,329	74,800 12,100	(11,961) 1,229	10.0% 10.2%
FP&I On Taxes	4,765	$\frac{2,000}{1,700}$	3,136 3,065	180.3%	13,329 12,343	$\frac{12,100}{11,100}$	$\frac{1,229}{1,243}$	11.2%
FP&I Other	370	300	3,003 70	23.5%	985	1,000	(15)	-1.5%
ri &i Othei	370	300	70	23.370	965	1,000	(13)	-1.5/0
TOTAL - MOTOR LICENSE FUND	<u>161,447</u>	<u>181,230</u>	<u>(19,783)</u>	<u>-10.9%</u>	<u>808,656</u>	<u>817,490</u>	<u>(8,834)</u>	<u>-1.1%</u>
TOTAL - Liquid Fuels Taxes	<u>90,318</u>	<u>102,830</u>	(12,512)	<u>-12.2%</u>	<u>488,501</u>	<u>500,290</u>	<u>(11,789)</u>	<u>-2.4%</u>
Liquid Fuels	32,897	55,010	(22,113)	-40.2%	319,299	343,350	(24,051)	-7.0%
Fuels	14,296	12,080	2,216	18.3%	41,018	38,410	2,608	6.8%
Motor Carriers/IFTA	3,307	1,270	2,037	160.4%	11,781	7,390	4,391	59.4%
Alternative Fuels	48	20	28	141.9%	93	60	33	54.5%
Oil Company Franchise	39,769	34,450	5,319	15.4%	116,310	111,080	5,230	4.7%
TOTAL - Licenses and Fees	<u>62,066</u>	<u>66,600</u>	<u>(4,534)</u>	<u>-6.8%</u>	<u>267,569</u>	<u>268,460</u>	<u>(891)</u>	<u>-0.3%</u>
TOTAL - Other Motor Receipts	<u>9,063</u>	<u>11,800</u>	(2,737)	<u>-23.2%</u>	<u>52,587</u>	<u>48,740</u>	<u>3,847</u>	<u>7.9%</u>