

# Monthly Revenue Report February 2006

#### General Fund

General Fund collections of \$1,481.8 million for the month of February were \$14.9 million, or 1.0%, below the official estimate. Fiscal year 2005-06 collections of \$14,610.1 million exceed the official estimate by \$291.7 million, or 2.0%.

- Corporation Tax collections of \$74.4 million for the month of February were \$2.1 million, or 2.8%, above the official estimate. Year-to-date collections are \$142.3 million, or 9.4%, above estimate.
- Sales and Use Tax (SUT) collections of \$586.9 million for the month of February were \$9.0 million, or 1.6%, above estimate. Year-to-date collections are \$5.6 million, or 0.1%, above estimate.
- Total Personal Income Tax (PIT) collections of \$614.6 million for the month were \$19.4 million, or 3.1%, below estimate. This is primarily due to a mail delay in receipt of February employer tax payments. Year-to-date collections are \$98.9 million, or 1.8%, above estimate.
- Realty Transfer Tax (RTT) revenues of \$32.2 million were \$3.7 million, or 12.9%, above estimate. Year-to-date collections are \$43.4 million, or 13.1%, above estimate.
- Total Inheritance Tax collections of \$58.4 million were \$3.6 million, or 6.7%, above estimate. Year-to-date collections are \$1.8 million, or 0.4%, above estimate through February 2006.
- Other tax revenue including Cigarette, Malt Beverage, Liquor, and other miscellaneous tax collections totaled \$70.7 million for February.
- Nontax revenue collections of \$44.6 million for the month of February were \$8.1 million, or 15.4%, below estimate. Year-to-date collections are \$14.1 million, or 5.8%, below estimate.

#### Motor License Fund

Motor License Fund collections of \$160.0 million in February were \$9.4 million, or 5.6%, below the official estimate. Fiscal year 2005-06 collections total \$1,499.4 million, and are \$1.0 million, or 0.1%, above the official estimate.

- Total Liquid Fuels collections of \$87.8 million for February were \$10.4 million, or 10.6%, below estimate. Year-to-date collections are \$11.0 million, or 1.2%, below the official estimate.
- Total Licenses and Fees collections of \$56.9 million for the month of February were \$4.1 million, or 6.8%, below estimate. Year-to-date collections are \$4.4 million, or 0.9%, below estimate.

Direct address changes, requests for inclusion on the mailing list, and any other inquiries to the Pennsylvania Department of Revenue, Bureau of Research, 1147 Strawberry Square, Harrisburg, PA 17128–1100 (717) 787–6300 FAX (717) 787–6738. Web site: www.revenue.state.pa.us

### **Revenue Receipts for Selected Special Funds**

(\$ thousands)

Fund Name	February 2006	February <u>2005</u>	February <u>2004</u>	YTD 2005-06	YTD 2004-05	YTD 2003-04
Lottery <sup>1</sup>	172,547	88,400	75,291	972,168	780,611	777,945
<b>Public Transportation Assistance</b>	10,265	9,710	9,565	128,386	127,967	126,170
Game	3,244	1,153	2,160	50,588	50,988	42,702
Fish	1,372	1,439	1,068	9,918	7,663	7,944
Racing	962	1,532	1,822	8,209	8,547	9,138
Banking	1,911	1,814	1,080	13,733	12,262	12,283
Fire Insurance	5,488	7	1,530	5,621	1,073	1,947
Municipal Pension	2,923	2,102	1,267	5,629	8,050	6,524
Highway/Bridge <sup>2</sup>	9,311	7,094	6,814	63,280	48,562	46,116

<sup>&</sup>lt;sup>1</sup> Excludes field paid prizes, commissions, and expenses. <sup>2</sup> Restricted receipts account within the Motor License Fund.

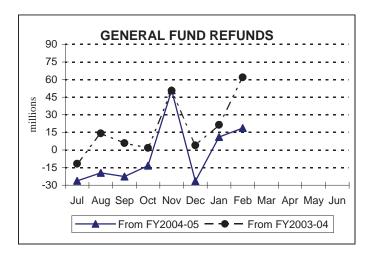
## **Refunds of Taxes**<sup>1</sup>

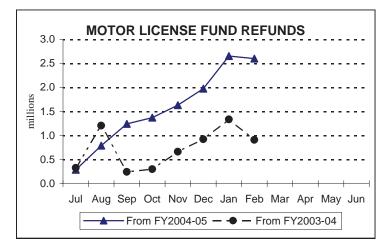
(\$ thousands)

	February <u>2006</u>	February 2005	February <u>2004</u>	YTD 2005-06	YTD 2004-05	YTD 2003-04
<b>General Fund:</b>	166,142	158,500	125,568	651,677	632,960	<u>589,733</u>
Corporation Taxes	19,317	19,889	11,532	317,632	326,164	297,747
Sales and Use Tax	6,410	5,942	7,127	60,791	59,727	66,963
Employer Tax	706	761	352	4,781	4,878	6,053
Personal Income Tax	138,488	130,209	96,298	254,671	226,519	191,014
Miscellaneous	1,220	1,700	10,258	13,801	15,672	27,957
<b>Motor License Fund:</b>	<u>738</u>	<u>790</u>	1,165	<u>7,070</u>	4,464	6,156

<sup>&</sup>lt;sup>1</sup> Refund numbers reflect amounts recorded by the Department of Revenue in the executive authorizations for refunds.

### **Comparison of Cumulative Tax Refunds**

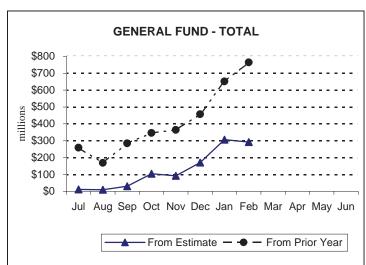


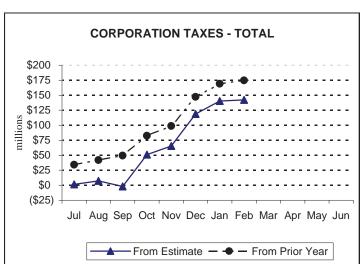


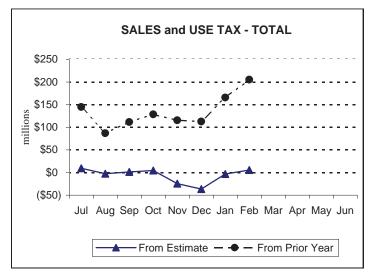
# GENERAL FUND

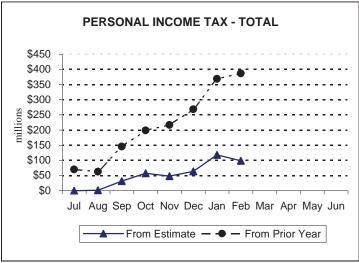
# **Monthly Revenue Receipts**

#### **Cumulative Differences from Official Estimate and Prior Year Collections**





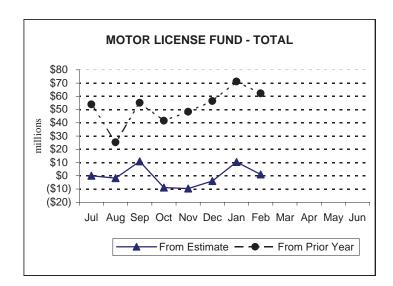


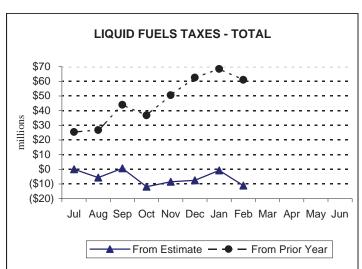


# SPECIAL FUNDS

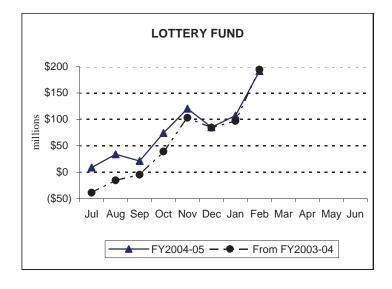
## **Monthly Revenue Receipts**

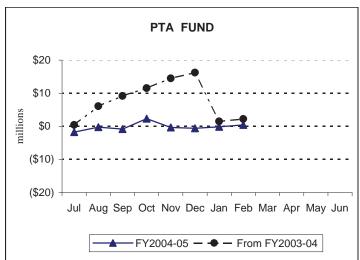
Motor License Fund Cumulative Differences from Official Estimate and Prior Year Collections





#### Lottery Fund and Public Transportation Assistance (PTA) Fund Comparison of Cumulative Receipts





#### **General Fund and Motor License Fund Growth (\$ thousands)**

Dorranna Commons	February	February	Cwarrth	YTD 2005-06	YTD	Cuoveth
Revenue Sources TOTAL - GENERAL FUND	2006 1.481.770	2005 1,369,279	Growth	· · · · · · · · · · · · · · · · · · ·	2004-05	Growth
			<u>8.2%</u> 5.7%	<u>14,610,083</u> <u>14,382,065</u>	<u>13,846,506</u>	<u>5.5%</u>
TOTAL - Comparation Torse	1,437,172	1,360,164		<u></u>	13,515,548	6.4%
TOTAL - Corporation Taxes Accelerated Deposits	74,350 (5,665)	<u>68,742</u> 661	<u><b>8.2%</b></u> -956.7%	1,659,368 1,088	<b>1,484,568</b> 521	11.8% 108.7%
Corporate Net Income	30,447	22,439	35.7%	1,045,519	910,461	14.8%
Capital Stock & Franchise	20,902	19,954	4.8%	552,134	481,735	14.6%
Selective Business Total	<u>28,666</u>	<u>25,687</u>	11.6%	<u>60,626</u>	91,850	<u>-34.0%</u>
Gross Receipts Utility Property	1,088 105	726 4	49.8%	8,790 5,713	35,040 1,970	-74.9% 190.1%
Insurance Premiums	24,253	22,642	7.1%	31,814	32,471	-2.0%
Financial Institutions	974	1,725	-43.5%	8,192	16,684	-50.9%
Other	2,246	590	280.4%	6,118	5,686	7.6%
TOTAL - Consumption Taxes	<u>657,666</u>	<u>619,092</u>	<u>6.2%</u>	<u>6,240,377</u>	<u>6,021,996</u>	<u>3.6%</u>
Sales and Use Non-Motor Vehicle	586,916 518,272	<u>547,400</u>	7.2%	<u>5,570,504</u>	5,365,111	3.8%
Motor Vehicle	518,273 68,643	474,615 72,784	9.2% -5.7%	4,812,458 758,045	4,566,947 798,164	5.4% -5.0%
Cigarette	52,830	58,189	-9.2%	512,070	505,958	1.2%
Malt Beverage	2,319	1,855	25.1%	17,661	16,810	5.1%
Liquor	15,601	11,648	33.9%	140,142	134,117	4.5%
TOTAL - Other Taxes	<u>705,156</u>	672,330	4.9%	6,482,321	6,008,984	<u>7.9%</u>
Personal Income	614,574 592,144	<u>597,140</u>	2.9%	5,633,754	5,247,301	7.4%
Withholding Non-Withholding	582,144 32,430	569,461 27,679	2.2% 17.2%	4,704,449 929,305	4,498,877 748,424	4.6% 24.2%
Realty Transfer	32,171	28,116	14.4%	373,921	313,985	19.1%
Inheritance	58,446	47,017	24.3%	478,124	454,425	5.2%
Minor and Repealed	(35)	57	-161.9%	(3,478)	(6,727)	48.3%
TOTAL - NONTAX REVENUE	<u>44,597</u>	<u>9,115</u>	<u>389.3%</u>	<u>228,018</u>	<u>330,958</u>	<u>-31.1%</u>
Liquor Store Profits Licenses, Fees & Misc. Total	30,000 12,123	0 <u>7,589</u>	59.7%	30,000 173,527	0 311,307	-44.3%
Licenses and Fees	$\frac{12,123}{7,292}$	6,893	5.8%	63,629	70,158	-9.3%
Miscellaneous	4,831	696	593.6%	109,898	241,149	-54.4%
Fines, Penalties & Interest Total	2,474	1,526	62.1%	24,491	19,651	24.6%
FP&I On Taxes FP&I Other	2,387 87	1,405 121	69.9% -28.3%	22,837 1,654	13,214 6,437	72.8% -74.3%
				,	,	
TOTAL - MOTOR LICENSE FUND	<u>159,959</u>	<u>168,881</u>	<u>-5.3%</u>	<u>1,499,395</u>	<u>1,437,151</u>	<u>4.3%</u>
TOTAL - Liquid Fuels Taxes	<u>87,831</u>	<u>95,257</u>	<u>-7.8%</u>	<u>893,689</u>	<u>832,593</u>	<u>7.3%</u>
Liquid Fuels	33,617	49,757	-32.4%	504,080	515,486	-2.2% 5.2%
Fuels Motor Carriers/IFTA	13,780 2,877	13,627 1,170	1.1% 145.9%	96,936 29,744	92,186 18,575	5.2% 60.1%
Alternative Fuels	73	51	42.4%	219	225	-2.5%
Oil Company Franchise	37,484	30,652	22.3%	262,710	206,123	27.5%
<b>Total - Licenses and Fees</b>	<u>56,876</u>	<u>60,730</u>	<u>-6.3%</u>	<u>501,349</u>	<u>510,981</u>	<u>-1.9%</u>
Special Hauling Permits	1,257	1,218	3.2%	12,868	12,804	0.5%
Registrations Other States-IRP Operators Licenses	2,474 4,437	4,421 4,577	-44.0% -3.1%	34,622 37,482	36,306 38,532	-4.6% -2.7%
Vehicle Registrations & Titling	45,520	48,024	-5.1% -5.2%	396,015	402,289	-2.7%
Miscellaneous Collections	3,187	2,490	28.0%	20,363	21,050	-3.3%
<b>Total - Other Motor Receipts</b>	<u>15,252</u>	12,894	<u>18.3%</u>	104,357	93,577	<u>11.5%</u>
Gross Receipts	0	0		0	0	
Aeronautics Fines	0	0	5 50/	20.052	5	-100.0%
Vehicle Code Fines Miscellaneous - Treasury	3,130 7,663	3,313 9,031	-5.5% -15.2%	29,952 52,733	29,797 43,927	0.5% 20.0%
Miscellaneous - Transportation	1,238	1,600	-22.6%	20,561	20,961	-1.9%
Miscellaneous - General Services	28	51	-45.6%	386	362	6.5%
Miscellaneous - Revenue	0	(1.102)	200.007	0	(1.475)	1.40.007
Vehicle Code Fines Clearing Acct. Justice Collections	3,195 0	(1,102) 0	390.0%	721 3	(1,475) 0	148.9%
subtree Contentions	U	U		3	U	

## General Fund and Motor License Fund Comparison of Actual to Estimate - February 2006 (\$ thousands)

	February	February	Difference		YTD	YTD	Difference	
Revenue Sources	<u>Actual</u>	<b>Estimated</b>	<b>Amount</b>	Percent	<u>Actual</u>	<b>Estimated</b>	<b>Amount</b>	Percent
TOTAL - GENERAL FUND	<u>1,481,770</u>	<u>1,496,700</u>	<u>(14,930)</u>	<u>-1.0%</u>	<u>14,610,083</u>	<u>14,318,400</u>	<u>291,683</u>	<u>2.0%</u>
TOTAL - TAX REVENUE	1,437,172	<u>1,444,000</u>	<u>(6,828)</u>	<u>-0.5%</u>	<u>14,382,065</u>	14,076,300	<u>305,765</u>	<u>2.2%</u>
<b>TOTAL - Corporation Taxes</b>	<u>74,350</u>	<u>72,300</u>	<u>2,050</u>	<u>2.8%</u>	<u>1,659,368</u>	<b>1,517,100</b>	142,268	<u>9.4%</u>
Accelerated Deposits	(5,665)	0	(5,665)		1,088	0	1,088	
Corporate Net Income	30,447	27,800	2,647	9.5%	1,045,519	990,300	55,219	5.6%
Capital Stock & Franchise	20,902	15,300	5,602	36.6%	552,134	463,200	88,934	19.2%
Selective Business Total	<u>28,666</u>	<u>29,200</u>	<u>(534)</u>	<u>-1.8%</u>	60,626	63,600	<u>(2,974)</u>	<u>-4.7%</u>
Gross Receipts	1,088	2,000	(912)	-45.6%	8,790	3,500	5,290	151.1%
Utility Property	105	0	105	- 404	5,713	7,700	(1,987)	-25.8%
Insurance Premiums	24,253	25,900	(1,647)	-6.4%	31,814	36,600	(4,786)	-13.1%
Financial Institutions	974	800	174	21.8%	8,192	11,600	(3,408)	-29.4%
Other	2,246	500	1,746	349.1%	6,118	4,200	1,918	45.7%
TOTAL - Consumption Taxes	<u>657,666</u>	<u>654,300</u>	3,366	0.5%	<u>6,240,377</u>	6,222,000	<u>18,377</u>	0.3%
Sales and Use	<u>586,916</u>	<u>577,900</u>	<u>9,016</u>	1.6%	<u>5,570,504</u>	5,564,900	<u>5,604</u>	0.1%
Non-Motor Vehicle	518,273	499,200	19,073	3.8%	4,812,458	4,753,400	59,058	1.2%
Motor Vehicle	68,643	78,700	(10,057)	-12.8%	758,045	811,500	(53,455)	-6.6%
Cigarette	52,830	60,500	(7,670)	-12.7%	512,070	501,900	10,170	2.0%
Malt Beverage	2,319	1,900	419	22.1%	17,661	16,500	1,161	7.0%
Liquor	15,601	14,000	1,601	11.4%	140,142	138,700	1,442	1.0%
TOTAL - Other Taxes	<u>705,156</u>	<u>717,400</u>	(12,244)	<u>-1.7%</u>	<u>6,482,321</u>	<u>6,337,200</u>	<u>145,121</u>	<u>2.3%</u>
Personal Income	614,574	634,000	(19,426)	<u>-3.1%</u>	<u>5,633,754</u>	5,534,900	<u>98,854</u>	1.8%
Withholding	582,144	604,400	(22,256)	-3.7%	4,704,449	4,715,400	(10,951)	-0.2%
Non-Withholding	32,430	29,600	2,830	9.6%	929,305	819,500	109,805	13.4%
Realty Transfer	32,171	28,500	3,671	12.9%	373,921	330,500	43,421	13.1%
Inheritance	58,446	54,800	3,646	6.7%	478,124	476,300	1,824	0.4%
Minor and Repealed	(35)	100	(135)	-135.2%	(3,478)	(4,500)	1,022	22.7%
TOTAL - NONTAX REVENUE	44,597	<u>52,700</u>	(8,103)	<u>-15.4%</u>	<u>228,018</u>	242,100	(14,082)	<u>-5.8%</u>
Liquor Store Profits	30,000	30,000	0	0.0%	30,000	30,000	0	0.0%
Licenses, Fees & Misc. Total	<u>12,123</u>	<u>20,900</u>	(8,777)	<u>-42.0%</u>	<u>173,527</u>	<u>191,300</u>	(17,773)	<u>-9.3%</u>
Licenses and Fees	7,292	6,600	692	10.5%	63,629	66,100	(2,471)	-3.7%
Miscellaneous	4,831	14,300	(9,469)	-66.2%	109,898	125,200	(15,302)	-12.2%
Fines, Penalties & Interest Total	<u>2,474</u>	<u>1,800</u>	<u>674</u>	<u>37.4%</u>	<u>24,491</u>	<u>20,800</u>	<u>3,691</u>	<u>17.7%</u>
FP&I On Taxes	2,387	1,700	687	40.4%	22,837	19,000	3,837	20.2%
FP&I Other	87	100	(13)	-13.1%	1,654	1,800	(146)	-8.1%
TOTAL - MOTOR LICENSE FUND	<u>159,959</u>	<u>169,380</u>	<u>(9,421)</u>	<u>-5.6%</u>	<u>1,499,395</u>	<u>1,498,420</u>	<u>975</u>	<u>0.1%</u>
TOTAL - Liquid Fuels Taxes	<u>87,831</u>	<u>98,190</u>	(10,359)	<u>-10.6%</u>	<u>893,689</u>	904,690	(11,001)	<u>-1.2%</u>
Liquid Fuels	33,617	46,120	(12,503)	-27.1%	504,080	530,770	(26,690)	-5.0%
Fuels	13,780	12,590	1,190	9.5%	96,936	92,620	4,316	4.7%
Motor Carriers/IFTA	2,877	2,240	637	28.4%	29,744	17,680	12,064	68.2%
Alternative Fuels	73	70	3	3.7%	219	180	39	21.7%
Oil Company Franchise	37,484	37,170	314	0.8%	262,710	263,440	(730)	-0.3%
<b>TOTAL - Licenses and Fees</b>	<u>56,876</u>	<u>61,000</u>	<u>(4.124)</u>	<u>-6.8%</u>	<u>501,349</u>	<u>505,710</u>	<u>(4,361)</u>	<u>-0.9%</u>
TOTAL - Other Motor Receipts	<u>15,252</u>	<u>10,190</u>	<u>5,062</u>	<u>49.7%</u>	<u>104,357</u>	<u>88,020</u>	<u>16,337</u>	<u>18.6%</u>