

Monthly Revenue Report February 2007

General Fund

General Fund collections of \$1,587.9 million for the month of February were \$17.2 million, or 1.1%, above the official estimate. Fiscal year 2006-07 collections of \$15,299.3 million are above the official estimate by \$112.1 million, or 0.7%, through February.

- Total Corporation Tax collections of \$79.2 million for the month were \$2.1 million, or 2.5%, below the official estimate. Year-to-date collections through February are \$82.4 million, or 4.9%, above the official estimate.
- Sales and Use Tax (SUT) revenues of \$612.3 million were above the official estimate by \$15.1 million, or 2.5%, in February. Year-to-date SUT collections are \$27.4 million, or 0.5%, below the official estimate.
- Total Personal Income Tax (PIT) collections of \$697.7 million for the month of February were \$6.3 million, or 0.9%, below estimate. Year-to-date collections are \$67.2 million, or 1.1%, above the official estimate.
- Realty Transfer Tax (RTT) revenues of \$33.9 million were below the official estimate by \$5.0 million, or 13.0%, in February. Year-to-date collections are \$26.2 million, or 6.4%, below estimate.
- Total Inheritance Tax collections for the month of February were \$51.5 million, or 13.4%, below estimate. Year-to-date collections are \$27.6 million, or 5.4%, below estimate.
- Other tax revenue including Cigarette, Malt Beverage, Liquor, and other miscellaneous tax collections totaled \$78.4 million for February.
- Total nontax revenue collections of \$254.6 million through February 2007 exceed the official estimate by \$42.3 million, or 19.9%.

Motor License and Gaming Funds

Motor License Fund collections of \$169.3 million for the month of February were \$2.3 million, or 1.4%, above the official estimate. Fiscal year 2006-07 collections of \$1,550.7 million are above the official estimate by \$1.4 million, or 0.1%, through the end of February.

The State Gaming Fund collected \$168.5 million in February. Fiscal year-to-date collections for the Fund total \$344.2 million.

Direct address changes, requests for inclusion on the mailing list, and any other inquiries to the Pennsylvania Department of Revenue, Bureau of Research, 1147 Strawberry Square, Harrisburg, PA 17128–1100 (717) 787–6300 FAX (717) 787–6738. Web site: www.revenue.state.pa.us

Revenue Receipts for Selected Special Funds

(\$ thousands)

	February	February	February	YTD	YTD	YTD
Fund Name	<u>2007</u>	<u>2006</u>	<u>2005</u>	<u>2006-07</u>	<u>2005-06</u>	<u>2004-05</u>
Lottery ¹	110,305	172,547	88,400	950,544	972,168	780,611
Public Transportation Assistance	9,070	10,265	9,710	133,220	128,386	127,967
Game Commission	3,051	3,244	1,153	48,477	50,588	50,988
Fish	1,500	1,372	1,439	10,129	9,918	7,663
Racing	1,812	962	1,532	8,982	8,209	8,547
Banking	2,105	1,911	1,814	14,005	13,733	12,262
Fire Insurance	96	5,488	7	1,332	5,621	1,073
Municipal Pension	1,603	2,923	2,102	6,595	5,629	8,050
Highway/Bridge ²	8,770	9,311	7,094	65,904	63,280	48,562
State Gaming	168,491	-	-	344,214	-	-
Economic Development & Tourism	2,597	-	-	6,250	-	-

¹ Excludes field paid prizes, commissions, and expenses. ² Restricted receipts account within the Motor License Fund.

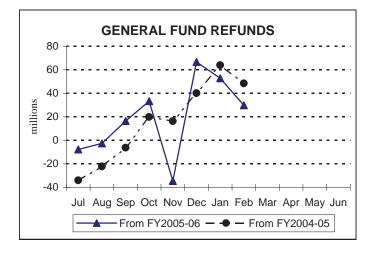
Refunds of Taxes¹

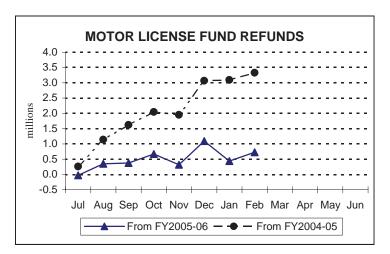
(\$ thousands)

	February 2007	February 2006	February 2005	YTD 2006-07	YTD 2005-06	YTD 2004-05
General Fund:	143,084	166,142	158,500	<u>681,434</u>	651,677	632,960
Corporation Taxes	22,351	19,317	19,889	382,119	317,632	326,164
Sales and Use Tax	4,541	6,410	5,942	59,540	60,791	59,727
Employer Tax	741	706	761	6,622	4,781	4,878
Personal Income Tax	114,332	138,488	130,209	218,841	254,671	226,519
Miscellaneous	1,119	1,220	1,700	14,311	13,801	15,672
Motor License Fund:	1,027	<u>738</u>	<u>790</u>	<u>7,796</u>	<u>7,070</u>	<u>4,464</u>

¹ Refund numbers reflect amounts recorded by the Department of Revenue in the executive authorizations for refunds.

Comparison of Cumulative Tax Refunds

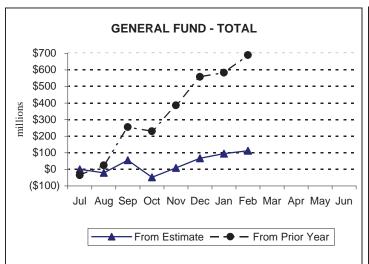


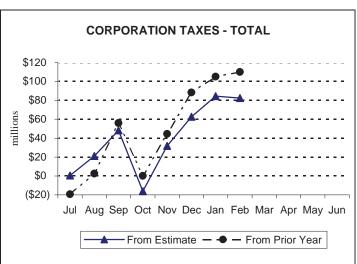


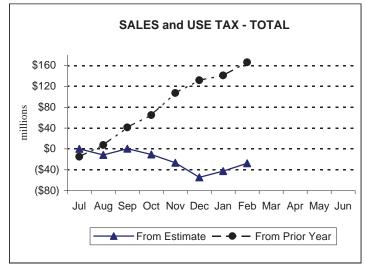
GENERAL FUND

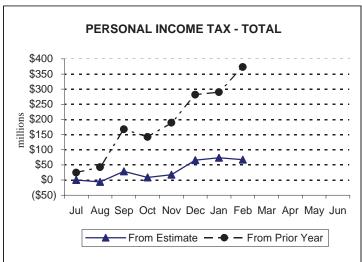
Monthly Revenue Receipts

Cumulative Differences from Official Estimate and Prior Year Collections





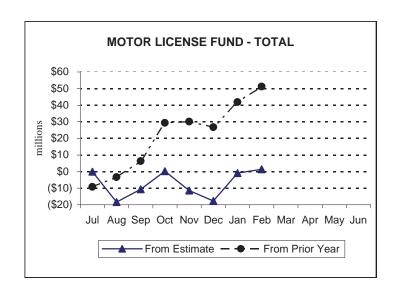


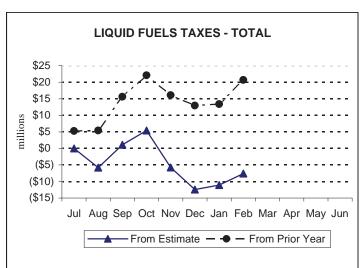


SPECIAL FUNDS

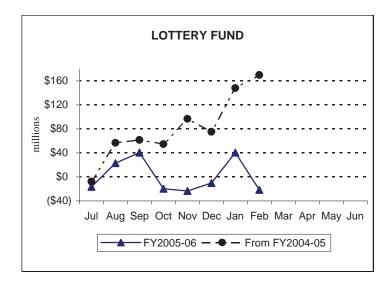
Monthly Revenue Receipts

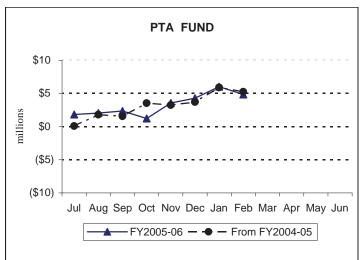
Motor License Fund Cumulative Differences from Official Estimate and Prior Year Collections





Lottery Fund and Public Transportation Assistance (PTA) Fund Comparison of Cumulative Receipts





General Fund and Motor License Fund Growth (\$ thousands)

Revenue Sources TOTAL - GENERAL FUND TOTAL - TAX REVENUE	February 2007 1,587,866 1,553,059	February 2006 1,481,770 1,437,172	Growth 7.2% 8.1%	YTD 2006-07 15,299,328 15,044,748	YTD 2005-06 14,610,083 14,382,065	Growth 4.7% 4.6%
TOTAL - Corporation Taxes Accelerated Deposits Corporate Net Income Capital Stock & Franchise Selective Business Total Gross Receipts Utility Property Insurance Premiums Financial Institutions Other	79,236 1,296 30,760 15,437 31,743 442 329 28,926 1,428 619	74,350 (5,665) 30,447 20,902 28,666 1,088 105 24,253 974 2,246	6.6% 122.9% 1.0% -26.1% 10.7% -59.4% 212.0% 19.3% 46.6% -72.4%	1,769,424 (234) 1,188,635 496,448 84,576 18,237 3,950 36,590 20,850 4,949	1,659,368 1,088 1,045,519 552,134 60,626 8,790 5,713 31,814 8,192 6,118	6.6% -121.5% 13.7% -10.1% 39.5% 107.5% -30.9% 15.0% 154.5% -19.1%
TOTAL - Consumption Taxes Sales and Use Non-Motor Vehicle Motor Vehicle Cigarette Malt Beverage Liquor	690,834 612,337 549,666 62,670 59,998 1,988 16,511	657,666 586,916 518,273 68,643 52,830 2,319 15,601	5.0% 4.3% 6.1% -8.7% 13.6% -14.3% 5.8%	6,407,487 5,736,816 5,004,541 732,275 503,200 17,013 150,458	6,240,377 5,570,504 4,812,458 758,045 512,070 17,661 140,142	2.7% 3.0% 4.0% -3.4% -1.7% -3.7% 7.4%
TOTAL - Other Taxes Personal Income Withholding Non-Withholding Realty Transfer Inheritance Minor and Repealed	782,989 697,707 662,218 35,489 33,853 51,502 (74)	705,156 614,574 582,144 32,430 32,171 58,446 (35)	11.0% 13.5% 13.8% 9.4% 5.2% -11.9% -109.3%	6,867,837 6,006,884 4,970,327 1,036,557 386,680 481,253 (6,980)	6,482,321 5,633,754 4,704,449 929,305 373,921 478,124 (3,478)	5.9% 6.6% 5.7% 11.5% 3.4% 0.7% -100.7%
TOTAL - NONTAX REVENUE Liquor Store Profits Licenses, Fees & Misc. Total Licenses and Fees Miscellaneous Fines, Penalties & Interest Total FP&I On Taxes FP&I Other	34,807 0 32,808 6,346 26,462 1,999 1,677 322	44,597 30,000 12,123 7,292 4,831 2,474 2,387 87	-22.0% -100.0% 170.6% -13.0% 447.8% -19.2% -29.8% 270.3%	254,580 0 222,907 63,023 159,884 31,673 29,669 2,004	228,018 30,000 173,527 63,629 109,898 24,491 22,837 1,654	11.6% -100.0% 28.5% -1.0% 45.5% 29.3% 29.9% 21.2%
TOTAL - MOTOR LICENSE FUND	<u>169,326</u>	<u>159,959</u>	<u>5.9%</u>	1,550,662	1,499,395	3.4%
TOTAL - Liquid Fuels Taxes Liquid Fuels Fuels Motor Carriers/IFTA Alternative Fuels Oil Company Franchise	95,100 42,262 12,394 1,463 21 38,960	87,831 33,617 13,780 2,877 73 37,484	8.3% 25.7% -10.1% -49.1% -71.7% 3.9%	914.372 512,437 96,377 25,914 127 279,518	893,689 504,080 96,936 29,744 219 262,710	2.3% 1.7% -0.6% -12.9% -42.1% 6.4%
Total - Licenses and Fees Special Hauling Permits Registrations Other States-IRP Operators Licenses Vehicle Registrations & Titling Miscellaneous Collections	53,882 1,246 5,505 4,178 40,105 2,849	56,876 1,257 2,474 4,437 45,520 3,187	-5.3% -0.9% 122.5% -5.9% -11.9% -10.6%	519,367 13,235 38,485 37,050 407,052 23,545	501,349 12,868 34,622 37,482 396,015 20,363	3.6% 2.9% 11.2% -1.2% 2.8% 15.6%
Total - Other Motor Receipts Gross Receipts Aeronautics Fines Vehicle Code Fines Miscellaneous - Treasury Miscellaneous - Transportation Miscellaneous - General Services	20,344 0 0 3,277 12,843 1,247 0	15,252 0 0 3,130 7,663 1,238 28	4.7% 67.6% 0.7% -100.0%	116,922 0 0 30,445 72,374 13,768 477	104,357 0 0 29,952 52,733 20,561 386	1.6% 37.2% -33.0% 23.6%
Miscellaneous - Revenue Vehicle Code Fines Clearing Acct. Justice Collections	$2,977 \\ 0$	3,195 0	-6.8% 0.0%	39 (187) 6	721 3	-126.0% 86.6%

General Fund and Motor License Fund Comparison of Actual to Estimate - February 2007 (\$ thousands)

	February	February	Diffe	rence	YTD	YTD	Diffe	rence
Revenue Sources	<u>Actual</u>	Estimated	Amount	Percent	<u>Actual</u>	Estimated	Amount	Percent
TOTAL - GENERAL FUND	<u>1,587,866</u>	<u>1,570,700</u>	<u>17,166</u>	<u>1.1%</u>	<u>15,299,328</u>	<u>15,187,200</u>	<u>112,128</u>	<u>0.7%</u>
TOTAL - TAX REVENUE	<u>1,553,059</u>	<u>1,552,900</u>	<u>159</u>	<u>0.0%</u>	<u>15,044,748</u>	<u>14,974,900</u>	<u>69,848</u>	<u>0.5%</u>
TOTAL - Corporation Taxes Accelerated Deposits Corporate Net Income Capital Stock & Franchise Selective Business Total Gross Receipts Utility Property Insurance Premiums Financial Institutions Other	79,236 1,296 30,760 15,437 31,743 442 329 28,926 1,428 619	81,300 0 34,000 16,700 30,600 2,000 0 27,000 700 900	(2,064) 1,296 (3,240) (1,263) 1,143 (1,558) 329 1,926 728 (281)	-2.5% -9.5% -7.6% 3.7% -77.9% 7.1% 104.0% -31.3%	1,769,424 (234) 1,188,635 496,448 84,576 18,237 3,950 36,590 20,850 4,949	1,687,000 0 1,171,400 460,000 55,600 3,500 3,200 36,100 8,400 4,400	82,424 (234) 17,235 36,448 28,976 14,737 750 490 12,450 549	4.9% 1.5% 7.9% 52.1% 421.1% 23.4% 1.4% 148.2% 12.5%
TOTAL - Consumption Taxes Sales and Use Non-Motor Vehicle Motor Vehicle Cigarette Malt Beverage Liquor	690,834 612,337 549,666 62,670 59,998 1,988 16,511	669,100 597,200 525,400 71,800 55,100 2,000 14,800	21,734 15,137 24,266 (9,130) 4,898 (12) 1,711	3.2% 2.5% 4.6% -12.7% 8.9% -0.6% 11.6%	6.407.487 5.736.816 5,004,541 732.275 503,200 17,013 150,458	6,429,300 5,764,200 5,009,800 754,400 503,200 16,400 145,500	(21,813) (27,384) (5,259) (22,125) 0 613 4,958	-0.3% -0.5% -0.1% -2.9% 0.0% 3.7% 3.4%
TOTAL - Other Taxes Personal Income Withholding Non-Withholding Realty Transfer Inheritance Minor and Repealed	782,989 697,707 662,218 35,489 33,853 51,502 (74)	802,500 704,000 669,900 34,100 38,900 59,500 100	(19,511) (6,293) (7,682) 1,389 (5,047) (7,998) (174)	-2.4% -0.9% -1.1% 4.1% -13.0% -13.4% -173.6%	6,867,837 6,006,884 4,970,327 1,036,557 386,680 481,253 (6,980)	6,858,600 5,939,700 4,957,700 982,000 412,900 508,900 (2,900)	9.237 67,184 12,627 54,557 (26,220) (27,647) (4,080)	0.1% 1.1% 0.3% 5.6% -6.4% -5.4% -140.7%
TOTAL - NONTAX REVENUE Liquor Store Profits Licenses, Fees & Misc. Total Licenses and Fees Miscellaneous Fines, Penalties & Interest Total FP&I On Taxes FP&I Other	34,807 0 32,808 6,346 26,462 1,999 1,677 322	17,800 0 15,800 7,100 8,700 2,000 1,900 100	17,007 0 17,008 (754) 17,762 (1) (223) 222	95.5% 107.6% -10.6% 204.2% -0.1% -11.8% 221.8%	254,580 0 222,907 63,023 159,884 31,673 29,669 2,004	212,300 0 193,300 66,900 126,400 19,000 17,200 1,800	42,280 0 29,607 (3,877) 33,484 12,673 12,469 204	19.9% 15.3% -5.8% 26.5% 66.7% 72.5% 11.3%
TOTAL - MOTOR LICENSE FUND TOTAL - Liquid Fuels Taxes Liquid Fuels Fuels Motor Carriers/IFTA	169,326 95,100 42,262 12,394 1,463	167,060 91,590 34,420 13,940 3,080	2,266 3,510 7,842 (1,546) (1,617)	1.4% 3.8% 22.8% -11.1% -52.5%	1,550,662 914,372 512,437 96,377 25,914	1,549,310 921,950 518,790 98,040 24,070	1,352 (7,578) (6,353) (1,663) 1,844	<u>0.1%</u> <u>-0.8%</u> -1.2% -1.7% 7.7%
Alternative Fuels Oil Company Franchise TOTAL - Licenses and Fees	21 38,960 53.882	70 40,080 60,340	(1,017) (49) (1,120) (6,458)	-70.7% -2.8%	127 279,518 519.367	230 280,820 504.190	(103) (1,302) 15,177	-44.8% -0.5%
TOTAL - Other Motor Receipts	<u>20,344</u>	15,130	<u>(0,456)</u> <u>5,214</u>	<u>34.5%</u>	<u>519,507</u> <u>116,922</u>	<u>504,190</u> <u>123,170</u>	<u>15,177</u> (6,248)	<u>5.0 %</u> -5.1%